As confidentially submitted to the Securities and Exchange Commission on November 12, 2014 pursuant to the Jumpstart Our Business Startups Act This draft registration statement has not been publicly filed with the Securities and Exchange Commission and all information herein remains strictly confidential.

Registration No. 333-

UNITED STATES SECURITIES AND EXCHANGE COMMISSION

WASHINGTON, D.C. 20549

FORM S-1

REGISTRATION STATEMENT UNDER THE SECURITIES ACT OF 1933

ARCADIA BIOSCIENCES, INC.

(Exact Name of Registrant as Specified in Its Charter)

Arizona (State or Other Jurisdiction of Incorporation or Organization) **2870** (Primary Standard Industrial Classification Code Number) 81-0571538 (I.R.S. Employer Identification Number)

202 Cousteau Place, Suite 200 Davis, CA 95618 (530) 756-7077

(Address, Including Zip Code, and Telephone Number, Including Area Code, of Registrant's Principal Executive Offices)

Eric J. Rey President & Chief Executive Officer 202 Cousteau Place, Suite 200 Davis, CA 95618 (530) 756-7077

(Name, Address, Including Zip Code, and Telephone Number, Including Area Code, of Agent of Service)

Copies to:

Karen A. Dempsey, Esq. Christopher J. Austin, Esq. Orrick, Herrington & Sutcliffe LLP The Orrick Building 405 Howard Street San Francisco, CA 94105 Wendy S. Neal, Esq. Vice President & Chief Legal Officer 4222 East Thomas Road, Suite 245 Phoenix, AZ 85018 Andrew S. Williamson, Esq. Charles S. Kim, Esq. David G. Peinsipp, Esq. Cooley LLP 101 California Street, 5th Floor San Francisco, California 94111

Approximate date of commencement of proposed sale to the public: As soon as practicable after the effective date of this Registration Statement.

If any of the securities being registered on this Form are to be offered on a delayed or continuous basis pursuant to Rule 415 under the Securities Act of 1933, check the following box. o

If this Form is filed to register additional securities for an offering pursuant to Rule 462(b) under the Securities Act, please check the following box and list the Securities Act registration statement number of the earlier effective registration statement for the same offering. o

If this Form is a post-effective amendment filed pursuant to Rule 462(c) under the Securities Act, check the following box and list the Securities Act registration statement number of the earlier effective registration statement for the same offering. o

If this Form is a post-effective amendment filed pursuant to Rule 462(d) under the Securities Act, check the following box and list the Securities Act registration statement number of the earlier effective registration statement for the same offering.

Indicate by check mark whether the registrant is a large accelerated filer, an accelerated filer, a non-accelerated filer, or a smaller reporting company. See the definitions of "large accelerated filer," "accelerated filer" and "smaller reporting company" in Rule 12b-2 of the Exchange Act. (Check one):

Large accelerated filer o

Accelerated filer o

Non-accelerated filer ⊠ (Do not check if a smaller reporting company)

CALCULATION OF REGISTRATION FEE

		Proposed Maximum	Proposed Maximum	
Title Of Each Class Of Securities To Be Registered	Amount To Be Registered(1)	Offering Price Per Unit(2)	Aggregate Offering Price(2)	Amount Of Registration Fee
Common Stock, par value \$0,001 per share				

(1) Includes shares of common stock issuable upon exercise of the underwriters' option to purchase additional shares of common stock.

(2) Estimated solely for the purpose of computing the amount of the registration fee pursuant to Rule 457(o) under the Securities Act of 1933, as amended.

The registrant hereby amends this registration statement on such date or dates as may be necessary to delay its effective date until the registrant shall file a further amendment which specifically states that this registration statement shall thereafter become effective in accordance with Section 8(a) of the Securities Act of 1933, as amended or until the registration statement shall become effective on such date as the Securities and Exchange Commission, acting pursuant to said Section 8(a), may determine.

The information in this preliminary prospectus is not complete and may be changed. We may not sell these securities until the registration statement filed with the Securities and Exchange Commission is effective. This preliminary prospectus is not an offer to sell these securities and it is not soliciting an offer to buy these securities in any jurisdiction where the offer or sale is not permitted.

SUBJECT TO COMPLETION, DATED

, 2014

Preliminary Prospectus



Common Stock

This is the initial public offering of shares of common stock of Arcadia Biosciences, Inc. Prior to this offering, there has been no public market for our common stock. The initial public offering price of our common stock is expected to be between \$ and \$ per share.

We have applied to list our common stock on the under the symbol "RKDA."

The underwriters have an option to purchase a maximum of additional shares of common stock from us.

We are an "emerging growth company" as that term is used in the Jumpstart Our Business Startups Act of 2012, or the JOBS Act, and, as such, we have elected to comply with certain reduced public company reporting requirements for this prospectus and future filings.

Investing in our common stock involves a high degree of risk. See "Risk Factors" beginning on page 11.

	Price to Public	Discounts and Commissions(1)	Proceeds to Arcadia
Per Share	\$	\$	\$
Total	\$	\$	\$

(1) See "Underwriting" beginning on page 135 for additional information regarding underwriting compensation.

Delivery of the shares of common stock will be made on or about , 2014.

Neither the Securities and Exchange Commission nor any other regulatory body has approved or disapproved of these securities or passed upon the accuracy or adequacy of this prospectus. Any representation to the contrary is a criminal offense.

Credit Suisse

J.P. Morgan

The date of this prospectus is

, 2014

TABLE OF CONTENTS

	Page
PROSPECTUS SUMMARY	<u>1</u>
RISK FACTORS	<u>11</u>
SPECIAL NOTE REGARDING FORWARD-LOOKING STATEMENTS	<u>36</u>
USE OF PROCEEDS	<u>37</u>
DIVIDEND POLICY	<u>37</u>
CAPITALIZATION	<u>38</u>
DILUTION	<u>40</u>
SELECTED CONSOLIDATED FINANCIAL DATA	<u>42</u>
MANAGEMENT'S DISCUSSION AND ANALYSIS OF FINANCIAL CONDITION AND RESULTS OF	
<u>OPERATIONS</u>	44
INDUSTRY OVERVIEW	<u>60</u>
BUSINESS	<u>68</u>
MANAGEMENT	<u>96</u>
EXECUTIVE COMPENSATION	<u>104</u>
CERTAIN RELATIONSHIPS AND RELATED PARTY TRANSACTIONS	<u>117</u>
PRINCIPAL STOCKHOLDERS	<u>120</u>
DESCRIPTION OF CAPITAL STOCK	<u>123</u>
SHARES ELIGIBLE FOR FUTURE SALE	<u>129</u>
MATERIAL U.S. FEDERAL TAX CONSEQUENCES TO NON-U.S. HOLDERS	<u>131</u>
UNDERWRITING	<u>135</u>
LEGAL MATTERS	<u>140</u>
EXPERTS	<u>140</u>
ADDITIONAL INFORMATION	<u>140</u>
INDEX TO CONSOLIDATED FINANCIAL STATEMENTS	<u>F-1</u>

ABOUT THIS PROSPECTUS

You should rely only on the information contained in this prospectus or contained in any free writing prospectus filed with the Securities and Exchange Commission. Neither we nor the underwriters have authorized anyone to provide you with additional information or information different from that contained in this prospectus or in any free writing prospectus filed with the Securities and Exchange Commission. We are offering to sell, and seeking offers to buy, our common stock only in jurisdictions where offers and sales are permitted. The information contained in this prospectus is accurate only as of the date of this prospectus, regardless of the time of delivery of this prospectus or of any sale of our common stock.

Through and including , 2014 (the 25th day after the date of this prospectus), all dealers effecting transactions in these securities, whether or not participating in this offering, may be required to deliver a prospectus. This is in addition to a dealer's obligation to deliver a prospectus when acting as an underwriter and with respect to an unsold allotment or subscription.

This prospectus includes statistical, market and industry data and forecasts which we obtained from publicly available information and independent industry publications and reports that we believe to be reliable sources. These publicly available industry publications and reports generally state that they obtain their information from sources that they believe to be reliable, but they do not guarantee the accuracy or completeness of the information. Although we believe that these sources are reliable, we have not independently verified the information contained in such publications. Certain estimates and forecasts involve uncertainties and risks and are subject to change based on various factors, including those discussed under the headings "Special Note Regarding Forward-Looking Statements" and "Risk Factors" in this prospectus.

Neither we nor any of the underwriters have done anything that would permit this offering or possession or distribution of this prospectus in any jurisdiction where action for that purpose is required, other than in the United States. Persons outside the United States who obtain this prospectus must inform themselves about, and observe any restrictions relating to, the offering of the shares of common stock and the distribution of this prospectus outside of the United States.

"Arcadia Biosciences," "Sonova" and "Sonova GLA Safflower Oil and design" are our registered trademarks in the United States and, in some cases, in certain other countries. Our unregistered trademarks and service marks in the United States include: "Sonova 400" and "Sonova ULTRA." This prospectus also contains trademarks, service marks, and trade names of other companies. Solely for convenience, the trademarks, service marks and trade names referred to in this prospectus may appear without the ®, TM, or SM symbols, but such references do not constitute a waiver of any rights that might be associated with the respective trademarks, service marks, or trade names.

PROSPECTUS SUMMARY

This summary highlights selected information that is presented in greater detail elsewhere in this prospectus. This summary does not contain all of the information you should consider before investing in our common stock. You should read this entire prospectus carefully, including the sections titled "Risk Factors," "Management's Discussion and Analysis of Financial Condition and Results of Operations" and our consolidated financial statements and the related notes included elsewhere in this prospectus, before deciding whether to purchase shares of our common stock.

Overview

We are a leading independent agricultural biotechnology trait development company with an extensive and diversified portfolio of late-stage crop productivity and product quality traits addressing multiple crops that supply the global food and feed markets. Our traits are focused on high-value enhancements that increase cro yields by enabling plants to more efficiently manage environmental and nutrient stresses, and that enhance the quality and value of agricultural products. Our traits increase value not only for farmers, but also for users of agricultural products. Our target market is a portion of the \$2.6 trillion annual farm revenue from agricultural crops. Our goal is to increase the value of this market significantly by increasing yields, and to capture a portion of the increased value. There currently are more than 50 products in development incorporating our traits and there are 13 in advanced stages of development or on the market.

Our crop productivity traits are being utilized by our commercial partners to develop higher yielding seeds for the most widely grown global crops, including wheat, rice, soybean, corn, and sugarcane, as well as for other crops such as cotton, canola, sorghum, turf, and trees. Our business model positions us at the nexus of basic research and commercial product development, as we apply our strong product development and regulatory capabilities to collaborate with, and leverage the skills and investments of, upstream basic research institutions and downstream commercial partners. We believe our approach significantly reduces risk and capital requirements, while simplifying and expediting the product development process. We also believe that our collaboration strategy leverages our internal capabilities, enabling us to capture much higher value than would otherwise be the case, and enabling commercial partners to develop and commercialize products more cost-effectively.

Our business model focuses on creating value by leveraging collaborator investments and capabilities upstream in basic research, and downstream in product development and commercialization. We bridge the gap between basic research and commercial development, reducing risk and adding value as a result. We reduce risk and avoid most of the costs associated with basic research by acquiring trait technologies that have already achieved proof of concept through basic research carried out elsewhere. We further develop these technologies by optimizing function and validating performance through intensive field trial testing in multiple crops. We then form collaborations with major seed and consumer product companies who develop and commercialize products incorporating our traits. In select instances, we also work with our commercial partners to make any regulatory filings required to support commercial launch of the trait in order to increase our share of the valu created by the trait. Field trial data to date in multiple major commodity crops has shown yield improvements attributable to our Nitrogen Use Efficiency, or NUE, tra of greater than 10%. For example, rice plants with our NUE trait, tested in independent field trials over three years from 2012 to 2014 in multiple environments, had a average yield improvement of 27% compared to controls.

By licensing later stage de-risked technologies to our commercial partners, we expect to achieve significantly greater value than generally earned for access to early stage traits. Our license agreements typically include upfront and annual license fees, as well as multiple milestone payments for key product development stage such as demonstration of greenhouse efficacy, demonstration of field

efficacy, regulatory submission, regulatory approval, and commercial launch. Following commercialization of a product utilizing one or more of our traits, we share in the value of the traits realized by our commercial partners. We believe that this broad and balanced approach diversifies and reduces risk, allowing us to address multiple end markets through strong established channels.

We have formed strategic partnerships and developed strong relationships with global agricultural leaders for development and commercialization of our traits in major crops and consumer products. Our collaborators include subsidiaries or affiliates of Limagrain (Vilmorin & Cie), Mahyco (Maharashtra Hybrid Seeds Company Limited), DuPont Pioneer (E.I. du Pont de Nemours and Company), Advanta Seeds, SES Vanderhave, Genective (a joint venture between Limagrain and KWS SAAT), Scotts, U.S. Sugar, Abbott, Ardent Mills, Bioceres, and others. Additionally, in order to increase our participation in the value of two major crops, wheat and soybean, we have formed two joint ventures. Limagrain Cereal Seeds LLC is our joint venture with Limagrain for the development and commercialization of wheat products for North America. Limagrain is the world's fourth-largest seed company. Verdeca LLC is our joint venture with Bioceres for the development and deregulation of soybean traits globally.

The strength of our internal capabilities and collaboration strategy enables us to quickly identify and develop valuable traits and bring them to market, as we hav demonstrated through commercializing Sonova 400 GLA safflower oil in less than six years from technology acquisition to commercial launch. Sonova 400 GLA safflower oil is a key ingredient in multiple branded nutritional supplements marketed through GNC stores and other major U.S. retailers.

Our headquarters and primary research and development facilities are located in Davis, California. We have additional facilities in Seattle, Washington; America Falls, Idaho; and Phoenix, Arizona. As of September 30, 2014, we had 75 full-time employees.

Industry Background

In recent decades, agricultural biotechnology has been a major driving force for improving farm economics by introducing genetically modified, or GM, seeds, with traits that reduce the cost of managing crop biotic stresses such as weeds, insects, and microbial pests. The first agricultural biotechnology traits, herbicide tolerance and insect resistance, were developed primarily by companies with deep expertise and a long heritage in crop protection chemistry and pest management. Seeds with these traits have achieved rapid growth and strong commercial success, reaching market share in excess of 90% in key crops and countries as of 2013.

Next generation seed trait research is focused on the development of new technologies that address unmet needs such as abiotic stress tolerance and agricultural product quality. Abiotic plant stresses, or those caused by non-living factors such as heat, drought, flooding, salinity, and nutrient availability, can have a significantly greater negative impact on crop yield than biotic stresses. Successfully increasing crop yields by addressing these stresses potentially creates much greater value than created by the first wave of biotic stress management traits. Commercially available solutions to manage abiotic stresses are currently limited, but have been the focus of substantial innovation efforts. Agricultural product quality traits increase the value of crops to crop processors, food and feed manufacturers, and consumers by altering the performance of the harvested crop in end market products.

Innovative traits can provide significant additional value for farmers. Planting seed is a relatively low cost input for farmers, representing less than 10% of average total costs in 2013 according to the U.S. Department of Agriculture, or USDA. GM seeds can provide farmers with increased profitability at a relatively low increase in operating costs by means of increased yields, reduced costs of inputs such as chemicals, or enhanced product quality. The historic success of increasing farm profits through the use of GM seeds has fueled the development of the agricultural biotechnology industry, and farmers

have historically shared a portion of their economic benefit with the GM seed provider in the form of seed premiums.

The development of GM seed traits is currently concentrated in a limited number of large seed companies, including Monsanto, DuPont Pioneer, Syngenta, Limagrain, Dow AgroSciences, KWS SAAT, and Bayer CropScience. According to Phillips McDougall, the leading 11 seed and trait companies as a group invested \$4.1 billion in seed and trait research and development in 2013.

Our Products and Pipeline

There currently are more than 50 products in development incorporating our traits and there are 13 in advanced stages of development or on the market. We use both GM and non-GM technologies to develop our traits, which enables us to select the approach most suited for the particular trait, crop and market. Our agricultural productivity traits are designed to substantially increase crop yields and farmer income. They do so either by improving efficiency in the use of key inputs, such as fertilizer and water, or by increasing tolerance to environmental stresses, such as drought, heat and salinity. Our existing portfolio of agricultural productivity traits includes Nitrogen Use Efficiency, or NUE, Water Use Efficiency, or WUE, Drought Tolerance, Salinity Tolerance, Heat Tolerance, and Herbicide Tolerance. Field traresults have demonstrated significant yield improvements resulting from our agricultural productivity traits in multiple crops and geographies.

Our agricultural product quality traits are designed to increase the value of harvested products by improving specific compositional qualities of oilseeds and grains. These traits include Enhanced Nutrition Grains and High Value Nutritional Oils, including Sonova 400 GLA safflower oil and Sonova Ultra GLA safflower oi which we refer to as our Sonova products.

The table below summarizes our current commercial product and our pipeline of products that are at Phase 3 or higher in the product development cycle. It also identifies the crops, collaborators, and markets that we and our collaborators are addressing with these products.

Program	Crop	Collaborator(s)			Phase				Key Markets
Program	Стор	Collaborator(s)	D	1	2	3	4	5	Rey markets
PRODUCTIVITY TRAITS									
Nitrogen Use Efficiency (NUE)	Wheat	Limagrain, Mahyco, CSIRO, ACPFG							Global
	Rice	Mahyco, AATF							Asia
	Canola	-							N. America, Asia
	Barley	-							EU, Former Soviet Union N. America, Australia
Water Use Efficiency (WUE) Drought Tolerance (DT)									
	Soybean (DT)	Verdeca							Americas, Asia
	Wheat (DT)	Bioceres							Global
Salinity Tolerance (ST)	Rice	Mahyco							Asia
Herbicide Tolerance*	Wheat	Confidential							Global
Trait Stacks									
NUE/WUE/ST	Rice	AATF							Asia
PRODUCT QUALITY TRAITS									
GLA OII	Safflower	Abbott							N. America, Asia
Resistant Starch*	Wheat								Global
Post Harvest Quality*	Tomato	Bioseed							Asia, N. America
ARA OII	Saffiower	Abbott, Dupont Pioneer							N. America, Asia

Phase: D=Discovery; 1=Proof of Concept; 2=Greenhouse / Early Field Trials; 3=Additional Field Trials / Product Development; 4=Regulatory / Pre-Commercial; 5=Commercialized * Non GM

AU=Australia. EU=European Union. FSU=Former Soviet Union.

Our Strengths

We believe we are strategically positioned to capitalize on the need to increase crop yields and quality of agricultural products globally. Our competitive strength include:

- We hold a competitive position in an attractive and fast-growing industry. According to Phillips McDougall, the GM seed market grew at an 18.4% CAGR between 2003 and 2013, reaching \$20.1 billion, which represented 51% of the \$39.4 billion total seed market. We believe that addressing opportunities to increase yield in the much larger market for agricultural products will dramatically expand the size of the GM seed market, and that w are well-positioned to take advantage of this with our portfolio of late-stage, high-value traits, and our ability to reduce product development risk and leverage the capabilities of our licensees and partners. We believe the yield-enhancing benefits of our agricultural productivity traits provide significan value to farmers, based on field trials to date.
- *We have a broad and diverse portfolio of products and partners.* Our product portfolio consists of a wide variety of traits that are applicable to major crops in key geographic markets. Our pipeline of agricultural productivity and product quality traits provides access to multiple large end markets that we believe have demonstrated, or have the potential for, high growth, such as soybeans in North and South America, and wheat and rice globally.
- The advanced development stage of our products substantially reduces the risk and time to market. We reduce risk and avoid most of the costs associated with basic research by acquiring trait technologies that have already achieved proof of concept through basic research carried out elsewhere We then optimize and validate trait performance through intensive field trials in multiple crops, and license the further de-risked traits to selected collaborators globally.
- We have demonstrated independent product development and regulatory capabilities. Our execution risk is significantly reduced by our in-house scientific and product development expertise, which affords us substantial control over the product development process. Our regulatory expertise enables us to capture additional value in selected instances, and also to expedite the development and regulatory review of products containing our traits. For example, we independently developed and commercialized our first commercial product, Sonova 400 GLA safflower oil, in less than six years from technology acquisition.
- We have a seasoned executive team with a diverse blend of technical and commercial experience. Our executive team has more than 140 years of combined experience specific to agricultural biotechnology. Several members of our executive team previously worked at industry-leading technology and seed companies, such as Calgene and Monsanto, and all seven executive team members have worked together for nearly ten years.

Our Growth Strategy

We believe that there are significant opportunities to grow our business globally by executing the following elements of our strategy:

- Accelerate and broaden the commercialization of our high-impact agricultural productivity traits. One of our highest priorities is to accelerate and broaden the commercialization of our key agricultural productivity traits, such as NUE, WUE, and Drought Tolerance, that are in advanced stages of development with our commercial partners and joint ventures.
- Increase the value we capture in selected crops by managing and investing in the regulatory process. For certain crops we have the opportunity to invest incrementally in the management of regulatory activities. By doing so, we will increase our share of the trait value from a base range of 15 to 20% to a range of 37 to 50%, depending on the specific crop and trait.

- **Execute on a range of near-term opportunities in areas that we believe will be materially beneficial.** Our product quality trait programs, including specialty oils and improved grains, provide opportunities for near-term revenue growth. In particular, our programs for ARA oil and resistant starch wheat are at advanced development stages.
- **Continue to build our pipeline of next generation and innovative traits.** We maintain strong relationships with leading basic research institutions and other industry participants, and will continue to partner with them to gain access to new traits and technologies with demonstrated efficacy.
- *Continue to invest in our human resources and technology infrastructure on a global basis.* Our highly-skilled and technical employees are critical to our success, and we will continue to invest in development and retention in order to build upon this strength.

Risks Associated with Our Business

Our business is subject to numerous risks, as more fully described in the section entitled "Risk Factors" immediately following this prospectus summary. You should read these risk factors before you invest in our common stock. For example, you should be aware of the following before investing in our common stock:

- We or our collaborators may not be successful in developing commercial products that incorporate our traits.
- Even if we or our collaborators are successful in developing commercial products that incorporate our traits, such products may not achieve commercial success.
- Our product development cycle is lengthy and uncertain, and we may never earn revenues from the sale of products containing our traits.
- We have a history of significant losses, which we expect to continue, and we may never achieve or maintain profitability.
- If ongoing or future field trials by us or our collaborators are unsuccessful, we may be unable to complete the regulatory process for, or commercialize
 our products on a timely basis.
- Competition in traits and seeds is intense and requires continuous technological development. If we are unable to compete effectively, our financial results will suffer.

Corporate Information

We were incorporated in 2002 in Arizona, and we intend to reincorporate in Delaware prior to the completion of this offering. Our headquarters and primary research and development facilities are located at 202 Cousteau Place, Suite 200, Davis, CA 95618, and our telephone number is (530) 756-7077. Our corporate website address is www.arcadiabio.com. Information contained on our website is not incorporated by reference into this prospectus, and you should not consider any information contained on, or that can be accessed through, our website as part of this prospectus or in deciding whether to purchase our common stock. We have included our website address only as an inactive textural reference and do not intend it to be an active link to our website.

Unless the context otherwise requires, the terms "Arcadia Biosciences," "Arcadia," the "company," "we," "us," and "our" in this prospectus refer to Arcadia Biosciences, Inc. and its consolidated subsidiaries.

Implications of Being an Emerging Growth Company

As a company with less than \$1.0 billion in revenues during our last fiscal year, we qualify as an "emerging growth company" as defined in the Jumpstart Our Business Startups Act of 2012, or the JOBS Act. An emerging growth company may take advantage of specified reduced reporting requirements that are otherwise applicable generally to public companies. These provisions include:

- a requirement to have only two years of audited financial statements and only two years of related management's discussion and analysis;
- an exemption from compliance with the auditor attestation requirement on the effectiveness of our internal control over financial reporting;
- an exemption from compliance with any requirement that the Public Company Accounting Oversight Board may adopt regarding mandatory audit firn rotation or a supplement to the auditor's report providing additional information about the audit and the financial statements;
- reduced disclosure about our executive compensation arrangements; and
- exemptions from the requirements to obtain a non-binding advisory vote on executive compensation or a stockholder approval of any golden parachute arrangements.

We will remain an emerging growth company until the earliest to occur of: the last day of the fiscal year in which we have more than \$1.0 billion in annual revenues; the date we qualify as a "large accelerated filer," with at least \$700 million of equity securities held by non-affiliates; the issuance, in any three-year period, by us of more than \$1.0 billion in non-convertible debt securities; and the last day of the fiscal year ending after the fifth anniversary of our initial public offering. We may choose to take advantage of some, but not all, of the available benefits under the JOBS Act. We are choosing to irrevocably "opt out" of the extended transition periods available under the JOBS Act for complying with new or revised accounting standards, but we intend to take advantage of the other exemptions discussed above. Accordingly, the information contained herein may be different than the information you receive from other public companies in which you hold stock.

The Offering

The following information assumes that the underwriters do not exercise their option to purchase additional shares in the offering. See "Underwriting."

Common stock offered by us	shares
Common stock to be outstanding after the offering	shares
Option to purchase additional shares of	
common stock from us	The underwriters have an option to purchase a maximum of additional shares of common stock from us. The underwriters can exercise the option at any time within 30 days from the date of this prospectus.
Use of proceeds	We intend to use the net proceeds from this offering for general corporate purposes, including working capital, capital expenditures, further development and commercialization of our products, and sales and marketing activities. We may also use a portion of the net proceeds to expand our business through investments in other complementary strategic joint ventures, products, and technologies, although we have no agreements commitments to do so as of the date of this prospectus.
Listing	We have applied for listing of our common stock on the under the symbol "RKDA."
Risk factors	Investing in our common stock involves a high degree of risk. You should carefully read and consider the information set forth under "Risk Factors" and all other information in this prospectus before investing in our common stock.

The number of shares of our common stock to be outstanding after this offering is based on 111,588,682 shares of our common stock outstanding as of June 30, 2014, and excludes:

- 14,684,182 shares of our common stock issuable upon exercise of stock options outstanding as of June 30, 2014 with a weighted-average exercise pric of \$0.72 per share under our 2006 Stock Plan;
- 500,000 shares of our common stock issuable upon exercise of stock options granted in October 2014 with an exercise price of \$1.53 per share under our 2006 Stock Plan;
- 5,347,591 shares of our common stock issuable upon the exercise of outstanding warrants to purchase common stock with a weighted-average exercise price of \$4.49 per share; and
 - shares of common stock reserved for future issuance under our equity-based compensation plans, consisting of shares of common stock reserved for issuance under our 2015 Omnibus Equity Incentive Plan and shares of common stock reserved for issuance under our 2015 Employee Stock Purchase Plan, and excluding shares that become available under the 2015 Omnibus Equity Incentive Plan and 2015 Employee Stock Purchase Plan pursuant to provisions of these plans that automatically increase the share reserves each year, as more fully described in "Executive Compensation—Employee Benefit Plans." The 2015 Omnibus Equity Incentive Plan and the 2015 Employee Stock Purchase Plan will become effective immediately prior to the effectiveness of the registration statement of which the prospectus forms a part.

Except as otherwise indicated, all information in this prospectus assumes:

- our reincorporation in Delaware prior to the completion of this offering;
- a one-for- reverse split of our common stock and a proportional adjustment to the conversion ratio of our preferred stock that will be effected prior to the completion of this offering;
- the automatic conversion of all outstanding shares of our preferred stock into an aggregate of 103,362,446 shares of common stock effective upon the closing of this offering, including the conversion of each share of our existing preferred stock (other than our Series D preferred stock) into one share (common stock and the conversion of all shares of our Series D preferred stock into 9,822,283 shares of common stock (or one share of common stock for each share of Series D preferred stock issued);
- our convertible noteholder will not convert any of the outstanding balance of its convertible promissory notes into shares of our common stock and wi not place any additional convertible debt with us;
- we will file our amended and restated certificate of incorporation and adopt our amended and restated bylaws immediately prior to the closing of this offering; and
- the underwriters will not exercise their option to purchase additional shares of common stock from us in this offering.

Summary Consolidated Financial Data

The following tables summarize our consolidated financial data and should be read together with our consolidated financial statements, the notes to our consolidated financial statements and "Management's Discussion and Analysis of Financial Condition and Results of Operations" contained elsewhere in this prospectus. We derived the summary consolidated statements of operations data for the years ended December 31, 2012 and 2013 from our audited consolidated financial statements included elsewhere in this prospectus. The summary consolidated statements of operations data for the six months ended June 30, 2013 and 2014 and the consolidated balance sheet data as of June 30, 2014 are derived from our unaudited consolidated financial statements included elsewhere in this prospectus. Our unaudited interim consolidated financial statements were prepared on a basis consistent with our audited consolidated financial statements and have included, in our opinion, all adjustments, consisting only of normal recurring adjustments that we consider necessary for a fair presentation of the financial information set forth ir those statements.

		Year Decei	End			Six Months Ended June 30,				
		2012		2013	_	2013	,	2014		
		(in the	usan	ds, except share	and	l per share am	ount	i)		
Consolidated Statements of Operations Data:										
Revenues:										
Product	\$	1,317	\$	1,102	\$	847	\$	199		
License		2,526		1,625		311		371		
Contract research and government grants		3,167		3,751	_	1,496		2,112		
Total revenues		7,010		6,478		2,654		2,682		
Operating expenses:										
Cost of product revenues(1)		909		673		494		137		
Research and development(1)		7,948		8,404		3,794		4,258		
Selling, general, and administrative(1)		8,283		7,967	_	4,020		5,862		
Total operating expenses		17,140		17,044		8,308		10,262		
Loss from operations		(10,130)		(10,566)	_	(5,654)		(7,580		
Interest expense		(186)		(626)		(209)		(783		
Other income, net		8		5		5		200		
Loss before income taxes and equity in loss of unconsolidated entity		(10,308)		(11,187)	_	(5,858)		(8,163		
Income tax provision		(213)		(167)		(84)		(192		
Equity in loss of unconsolidated entity		(1,849)		(1,841)		(658)		(932		
Net loss		(12,370)		(13,195)	_	(6,600)		(9,287		
Accretion of redeemable convertible preferred stock to redemption					-					
value		—		_		—		(518		
Net loss attributable to common stockholders	\$	(12,370)	\$	(13,195)	\$	(6,600)	\$	(9,805		
Net loss per share attributable to common stockholders, basic and	_		_		-					
diluted(2)	\$	(1.51)	\$	(1.61)	\$	(0.80)	\$	(1.19		
Weighted-average number of shares used in per share calculations,			-	<u>`</u>	-			,		
basic and diluted(2)		8,181,273		8,213,544		8,201,206	;	3,226,236		
Pro forma net loss per share attributable to common stockholders,	_	-,,			-	-,,	_			
basic and diluted(2)			\$	(0.13)						
			Ψ	(0.15)			_			
Weighted-average number of shares used in pro forma per share calculations, basic and diluted(2)				101 752 707						
			_	101,753,707						

(1) Includes stock-based compensation expense as follows:

	Year Ended December 31.					Six Months Ended June 30,			
	2	2012		2013 (in thous	2013		,	014	
Research and development	\$	345	\$	414	\$	266	\$	102	
Selling, general, and administrative		904		864		467		297	
Total stock-based compensation	\$	1,249	\$	1,278	\$	733	\$	399	

(2) See Note 13 of the notes to our consolidated financial statements for a description of how we compute net loss per share attributable to common stockholders, basic and diluted, and pro forma net loss per share attributable to common stockholders, basic and diluted.

	As of June 30, 2014					
	 Actual		Pro Forma(1) n thousands)	Pro Forma As Adjusted(2)(3)		
Consolidated Balance Sheet Data:						
Cash and cash equivalents	\$ 25,675	\$	25,675			
Working capital	18,161		18,161			
Total assets	32,847		32,847			
Total indebtedness	14,272		14,272			
Redeemable convertible preferred stock	30,878		_			
Convertible preferred stock	48,783		—			
Additional paid-in capital	32,010		111,671			
Accumulated deficit	(104,918)		(104,918)			
Total stockholders' (deficit) equity	(72,908)		6,753			

- (1) The pro forma column reflects the filing of our amended and restated certificate of incorporation and the automatic conversion of all outstanding shares of our preferred stock into an aggregate of shares of common stock upon the closing of this offering.
- (2) The pro forma as adjusted column reflects the pro forma adjustments described in footnote (1) above and the sale by us of shares of common stock in this offering at an assumed initial public offering price of \$ per share, which is the midpoint of the estimated offering price range set forth on the cover page of this prospectus, after deducting underwritin discounts and commissions and estimated offering expenses payable by us.
- (3) Each \$1.00 increase or decrease in the assumed initial public offering price of \$ per share, which is the midpoint of the estimated offering price range set forth on the cover page of this prospectus, would increase or decrease, as applicable, cash and cash equivalents, working capital, total assets, additional paid-in capital, and total stockholders' (deficit) equity by \$ million, assuming that the number of shares offered by us, as set forth on the cover page of this prospectus, remains the same, and after deducting estimated underwriting discounts and commissions. The pro forma as adjusted information presented in the consolidated balance sheet data is illustrative only and will change based on the actual initial public offering price and other terms of this offering determined at pricing.

RISK FACTORS

Investing in our common stock involves a substantial risk of loss. You should carefully consider the risks and uncertainties described below and the other information in this prospectus before deciding whether to purchase shares of our common stock. If any of the following risks actually occur, our business, financial condition, or operating results could be materially adversely affected. This could cause the trading price of our common stock to decline, and you may lose part or all of your investment. See the section entitled "Special Note Regarding Forward-Looking Statements" elsewhere in this prospectus.

Risks Related to our Business and our Industry

We or our collaborators may not be successful in developing commercial products that incorporate our traits.

Our future growth depends on our ability to identify genes that will improve selected crop traits and license these genes to our collaborators to develop and commercialize seeds that contain the genes. Our long-term growth strategy is based on our expectation that revenues related to the sale of seeds containing our traits will comprise a significant portion of our future revenues. Pursuant to our collaboration agreements, we are entitled to share in the revenues from the sale of products that integrate our trait. We expect that it will take several years before the first seeds integrating our agricultural productivity traits complete the development process and become commercially available for sale, resulting in revenues for us. However, the development process could take longer than we anticipate or could ultimately fail to succeed in commercialization for any of the following reasons:

- our traits may not be successfully validated in one or more target crops;
- our traits may not have the desired effect sought by our collaborators in the relevant crop or geography, or under certain environmental conditions;
- relevant milestones under our agreements with collaborators may not be achieved; and
- we or our collaborators may be unable to complete the regulatory process for the products containing our traits.

If products containing our traits are never commercialized, or are commercialized on a slower timeline than we anticipate, our ability to generate revenues and become profitable, as well as our long-term growth strategy, would be materially and adversely affected.

Even if we or our collaborators are successful in developing commercial products that incorporate our traits, such products may not achieve commercial success.

Our long-term growth strategy is dependent upon our or our collaborators' ability to incorporate our traits into a wide range of crops with global scope. Even if we or our collaborators are able to develop commercial products that incorporate our traits, any such products may not achieve commercial success as quickly as we project, or at all, for one or more of the following reasons, among others:

- products may fail to be effective in particular crops, geographies, or circumstances, limiting their commercialization potential;
- our competitors may launch competing or more effective traits or products;
- the market for abiotic seed traits is evolving and not well established, and the market opportunities for any product we or our collaborators develop may be smaller than we or our collaborators believe;



- as we do not have a sales or marketing infrastructure, we depend entirely on our collaborators to commercialize our products, and they may fail to devote the necessary resources and attention to sell, market, and distribute our current or any future products effectively;
- significant fluctuations in market prices for agricultural inputs and crops could have an adverse effect on the value of our traits;
- farmers are generally cautious in their adoption of new products and technologies, with conservative initial purchases and proof of product required prior to widespread deployment, and it may accordingly take several growing seasons for farmers to adopt our or our collaborators' products on a large scale;
- farmers may reuse certain non-hybrid GM seeds from prior growing seasons in violation of applicable seed license agreements;
- our collaborators may not be able to produce high-quality seeds in sufficient amounts to meet demand; and
- our collaborators may decide, for whatever reason, not to commercialize products containing our traits.

Our financial condition and results of operations could be materially and adversely affected if any of the above were to occur.

Our product development cycle is lengthy and uncertain, and we may never earn revenues from the sale of products containing our traits.

Research and development in the seed, agricultural biotechnology, and larger agriculture industries is expensive and prolonged and entails considerable uncertainty. We and our collaborators may spend many years and dedicate significant financial and other resources, including the proceeds of this offering, developing traits that will never be commercialized. The process of discovering, developing and commercializing a seed trait through either genetic modification or advanced breeding involves five phases, and it may require from six to thirteen years or more from discovery to commercialization of a product containing a biotech seed trait. The length of the process may vary depending on one or more of the complexity of the trait, the particular crop, and the intended geographical market involved. This long product development cycle is in large part attributable to the nature-driven breeding period for a commercial product, as well as a lengthy regulatory process.

There are currently over 50 products in development incorporating our traits, each of which consists of the application of a specific seed trait to a specific crop. Although our Sonova products are on the market currently, we expect that it will take several years before the first products containing our agricultural productivity traits complete the development process and become commercially available. However, we have little to no certainty as to which, if any, of these products will eventually reach commercialization in this timeframe or at all. Because of the long product development cycle and the complexities and uncertainties associated with agricultural biotechnology research, there is significant uncertainty as to whether we will ever generate revenues from the sale of products containing one of our traits and, even if such products reach commercialization, any resulting revenues may come at a later time than we currently anticipate.

We have a history of significant losses, which we expect to continue, and we may never achieve or maintain profitability.

We have incurred significant net losses since our formation in 2002 and expect to continue to incur net losses for the foreseeable future. We incurred net losses of \$12.4 million, \$13.2 million, \$6.6 million, and \$9.3 million for the years ended December 31, 2012 and 2013 and the six months ended June 30,

2013 and 2014, respectively. As of June 30, 2014, we had an accumulated deficit of \$104.9 million. We expect to continue to incur losses until we begin generating revenues from the sale of traits we are currently developing, which we expect will not occur for several years, if at all. Because we have incurred and will continue to incur significant costs and expenses for these efforts before we obtain any incremental revenues from the sale of seeds incorporating our traits, our losses in future periods could be even more significant. In addition, we may find our development efforts are more expensive than we anticipate or that they do not result in generating revenues in the time period we anticipate, which would further increase our losses. If we are unable to adequately control the costs associated with operating our business, including costs of development and commercialization of our traits, our business, financial condition, operating results, and prospects will suffer.

In addition, our ability to generate meaningful revenues and achieve and maintain profitability depends on our ability, alone or with strategic collaborators, to successfully complete the development of and complete the regulatory process to commercialize our traits. Most of our revenues since inception have consisted of upfront and milestone payments associated with our contract research and license agreements. Additional revenues from these agreements are largely dependent on successful development of our traits by us or our collaborators. To date, we have not generated any significant revenues from product sales other than from our Sonova products, and we do not otherwise anticipate generating revenues from product sales other than from sales of our Sonova products for the next several years. If products containing our traits fail to achieve market acceptance or generate significant revenues, we may never become profitable.

If ongoing or future field trials by us or our collaborators are unsuccessful, we may be unable to complete the regulatory process for, or commercialize, our products in development on a timely basis.

The successful completion of field trials in United States and foreign locations is critical to the success of product development and marketing efforts for products containing our traits. If our ongoing or future field trials, or those of our collaborators, are unsuccessful or produce inconsistent results or unanticipated adverse effects on crops or on non-target organisms, or if we or our collaborators are unable to collect reliable data, regulatory review of products in development containing our traits could be delayed or commercialization of products in development containing our traits may not be possible. In addition, more than one growing season may be required to collect sufficient data to develop or market a product containing our traits, and it may be necessary to collect data from different geographies to prove performance for customer adoption. Even in cases where field trials are successful, we cannot be certain that additional field trials conducted on a greater number of acres, or in different crops or geographies, will be successful. Generally, our collaborators conduct these field trials or we pay third parties, such as farmers, consultants, contractors, and universities, to conduct field trials on our behalf. Poor trial execution or data collection, failure to follow required agronomic practices, regulatory requirements, or mishandling of products in development by our collaborators or these third parties could impair the success of these field trials.

Many factors that may adversely affect the success of our field trials are beyond our control, including weather and climatic variations, such as drought or floods, severe heat or frost, hail, tornadoes and hurricanes, pests and diseases, or acts of protest or vandalism. For example, if there was prolonged or permanent disruption to the electricity, climate control, or water supply operating systems in our greenhouses or laboratories, the crops in which we or our collaborators are testing our traits and the samples we or our collaborators store in freezers, both of which are essential to our research and development activities, could be severely damaged or destroyed, adversely affecting these activities and thereby our business and results of operations. Unfavorable weather conditions can also reduce both acreage planted and incidence, or timing of, certain crop diseases or pest infestations, each of which may halt or delay our field trials. We have also experienced crop failures in the past for then-unknown reasons, causing delays in our achievement of milestones and delivery of results and necessitating that

we repeat the impacted field trials. Any field test failure we may experience may not be covered by insurance and, therefore, could result in increased cost for the field trials and development of our traits, which may negatively impact our business and results of operations. Additionally, we are subject to U.S. Department of Agriculture, or USDA, regulations, which may require us to abandon a field trial or to purchase and destroy neighboring crops that are planted after our field trials have commenced. For example, while conducting early field trials for GLA safflower oil, we were forced to purchase and destroy an adjacent safflower crop when the placement of bee hives by a third party altered the required isolation distance between our crop and the neighboring crop, requiring us to either purchase and destroy the adjacent crop or abandon our field trial. In order to prevent the significant delays that would result from terminating our field trial, we decided to purchase and destroy the neighboring crop at a cost of approximately \$30,000. Similar factors outside of our control can create substantial volatility relating to our business and results of operations.

Competition in traits and seeds is intense and requires continuous technological development, and, if we are unable to compete effectively, our financial results will suffer.

We face significant competition in the markets in which we operate. The markets for traits and agricultural-biotechnology products are intensely competitive and rapidly changing. In most segments of the seed and agricultural biotechnology market, the number of products available to consumers is steadily increasing as new products are introduced. At the same time, the expiration of patents covering existing products reduces the barriers to entry for competitors. We may be unable to compete successfully against our current and future competitors, which may result in price reductions, reduced margins and the inability to achieve market acceptance for products containing our traits. In addition, several of our competitors have substantially greater financial, marketing, sales, distribution, research and development, and technical resources than us, and some of our collaborators have more experience in research and development, regulatory matters, manufacturing, and marketing. We anticipate increased competition in the future as new companies enter the market and new technologies become available. Our technologies may be rendered obsolete or uneconomical by technological advances or entirely different approaches developed by one or more of our competitors, which will prevent or limit our ability to generate revenues from the commercialization of our traits being developed.

We derive a significant portion of our current revenues from government agencies, which may not continue in the future and which may expose us to government audits and potential penalties.

We historically have derived a significant portion of our revenues from grants from U.S. government agencies. Such grants accounted for 34%, 44%, 39%, and 62% of our total revenue in the years ended December 31, 2012 and 2013 and the six months ended June 30, 2013 and 2014, respectively. For example, revenues from the U.S. Agency for International Development accounted for 11%, 26%, 18%, and 41% of our total revenues in the years ended December 31, 2012 and 2013 and the six months ended June 30, 2013 and 2014, respectively. Our ability to obtain grants is subject to the availability of funds under applicable government programs and approval of our applications to participate in such programs. The application process for these grants is highly competitive. We may not be successful in obtaining any additional grants. Once we successfully obtain a grant, the awarding U.S. government agency has the right to discontinue funding on such a grant at any time. The recent political focus on reducing spending at the U.S. federal and state levels may reduce the scope and amount of funds dedicated to seed and agricultural biotechnology innovations, if such funds continue to be available at all. To the extent that we are unsuccessful in obtaining any additional government grants in the future or if funding is discontinued on an existing grant, we would lose a significant source of our current revenues.

To the extent that we do not comply with the specific requirements of a grant, our expenses incurred may not be reimbursed and any of our existing grants or new grants that we may obtain in the

future may be terminated or modified. In addition, our activities funded by our government grants may be subject to audits by U.S. government agencies. As part of an audit, these agencies may review our performance, cost structures and compliance with applicable laws, regulations and standards, and the terms and conditions of the grant. An audit could result in a material adjustment to our results of operations and financial condition. Moreover, if an audit uncovers improper or illegal activities, we may also be subject to civil and criminal penalties and administrative sanctions, including termination of contracts, forfeiture of profits, suspension of payments, or fines, and we may be suspended or prohibited from doing business with the government. In addition, serious reputational harm or significant adverse financial effects could occur if allegations of impropriety are made against us, even if we are ultimately found to have done no wrong.

A significant portion of our revenues to date are from a limited number of strategic collaborations, and the termination of these collaborations would have a material adverse effect on our results of operations.

We derive a substantial amount of our revenues from a limited number of strategic collaborations, under which we generate revenues through licensing arrangements such as research and development payments, up-front payments, milestone payments, and, once a product is commercialized, a portion of the commercial value of the trait. In particular, revenues from Mahyco accounted for 34%, 23%, 14%, and 18% of our total revenues in the years ended December 31, 2012 and 2013 and the six months ended June 30, 2013 and 2014, respectively. A small number of commercial partners are expected to continue to account for a substantial amount of our revenues for the next several years. Our agreements with Mahyco are terminable by Mahyco at will upon 90 days' notice. The termination or non-renewal of our arrangements with Mahyco or our other commercial partners would have a material adverse effect on our business, financial condition, results of operations, and prospects.

We expect to derive a substantial portion of our future revenues from commercial products sold outside the United States, which subjects us to additional business risks.

A significant number of our research and collaboration agreements include products under development for markets outside the United States. Our collaborators' operations in these regions are subject to a variety of risks, including different regulatory requirements, uncertainty of contract and intellectual property rights, unstable political and regulatory environments, economic and fiscal instability, tariffs and other import and trade restrictions, restrictions on the ability to repatriate funds, business cultures accepting of various levels of corruption, and the impact of anti-corruption laws. These risks could result in additional cost, loss of materials, and delays in our commercialization timeline in international markets and have a negative effect on our operating results.

Revenues generated outside the United States could also be subject to increased difficulty in collecting delinquent or unpaid accounts receivables, adverse tax consequences, currency and exchange rate fluctuations, relatively high inflation, exchange control regulations, and governmental pricing directives. Acts of terror or war may impair our ability to operate in particular countries or regions and may impede the flow of goods and services between countries. Customers in these and other markets may be unable to purchase our products if their economies deteriorate, or it could become more expensive for them to purchase imported products in their local currency or sell their commodities at prevailing international prices, and we may be unable to collect receivables from such customers. If any of these risks materialize, our results of operations and profitability could be harmed.

We or our collaborators may fail to perform our respective obligations under contract research and collaboration agreements.

We are obligated under certain contract research agreements to perform research activities over a particular period of time. If we fail to perform our obligations under these agreements, in some cases our collaborators may terminate our agreements with them and in other cases our collaborators'

obligations may be reduced and, as a result, our anticipated revenues may decrease. In addition, any of our collaborators may fail to perform their obligations under the diligence timelines in our collaboration agreements, which may delay development and commercialization of products containing our traits and materially and adversely affect our future results of operations.

Furthermore, the various payments we receive from our collaborators are a significant source of our current revenues and are expected to be the largest source of our revenues in the future. If our collaborators do not make these payments, either due to financial hardship, disagreement under the relevant collaboration agreement, or for any other reason, our results of operations and business could be materially and adversely affected. If disagreements with a collaborator arise, any dispute with such collaborator may negatively affect our relationship with one or more of our other collaborators and may hinder our ability to enter into future collaboration agreements, each of which could negatively impact our business and results of operations.

Most of our collaborators have significant resources and development capabilities and may develop their own products that compete with or negatively impact the advancement or sale of products containing our traits.

Most of our collaborators are significantly larger than us and may have substantially greater resources and development capabilities. As a result, we are subject to competition from many of our collaborators, who could develop or pursue competing products and traits that may ultimately prove more commercially viable than our traits. In addition, former collaborators, by virtue of having had access to our proprietary technology, may utilize this insight for their own development efforts, despite the fact that our collaboration agreements prohibit such use. The development or launch of a competing product by a collaborator may adversely affect the advancement and commercialization of any traits we develop and any associated research and development and milestone payments and value-sharing payments we receive from the sale of products containing our traits.

We rely on third parties to conduct, monitor, support and oversee field trials and, in some cases, to maintain regulatory files for those products in development, and any performance issues by third parties, or our inability to engage third parties on acceptable terms, may impact our or our collaborators' ability to complete the regulatory process for or commercialize such products.

We rely on third parties, including farmers, to conduct, monitor, support, and oversee field trials. As a result, we have less control over the timing and cost of these trials than if we conducted these trials with our own personnel. If we are unable to maintain or enter into agreements with these third parties on acceptable terms, or if any such engagement is terminated prematurely, we may be unable to conduct and complete our trials in the manner we anticipate. In addition, there is no guarantee that these third parties will devote adequate time and resources to our studies or perform as required by our contract or in accordance with regulatory requirements, including maintenance of field trial information regarding our products in development. If these third parties fail to meet expected deadlines, fail to transfer to us any regulatory information in a timely manner, fail to adhere to protocols, or fail to act in accordance with regulatory requirements or our agreements with them, or if they otherwise perform in a substandard manner or in a way that compromises the quality or accuracy of their activities or the data they obtain, then field trials of our products in development may be extended or delayed with additional costs incurred, or our data may be rejected by the USDA, the U.S. Food and Drug Administration, or FDA, the U.S. Environmental Protection Agency, or EPA, or other regulatory agencies. Ultimately, we are responsible for ensuring that each of our field trials is conducted in accordance with the applicable protocol, legal, regulatory and scientific standards, and our reliance on third parties does not relieve us of our responsibilities.

If our relationship with any of these third parties is terminated, we may be unable to enter into arrangements with alternative parties on commercially reasonable terms, or at all. Switching or adding farmers or other suppliers can involve substantial cost and require extensive management time and

focus. In addition, there is a natural transition period when a new farmer or third party commences work. As a result, delays may occur, which can materially impact our ability to meet our desired development timelines. If we are required to seek alternative supply arrangements, the resulting delays and potential inability to find a suitable replacement could materially and adversely impact our business.

Our prospects for successful development and commercialization of our products are dependent upon the research, development, commercialization, and marketing efforts of our collaborators.

We primarily rely on third parties for research, development, commercialization, and marketing of our products and products in development. Other than as provided for in our collaboration agreements, we have no control over the resources, time and effort that our collaborators may devote to the development of products incorporating our traits, and have limited access to information regarding or resulting from such programs. We are dependent on our third party collaborators to fund and conduct the research and development of product candidates, to complete the regulatory process, and for the successful marketing and commercialization of one or more of such products or products in development. Such success will be subject to significant uncertainty.

Our ability to recognize revenues from successful collaborations may be impaired by multiple factors including:

- a collaborator may shift its priorities and resources away from our programs due to a change in business strategies, or a merger, acquisition, sale, or downsizing of its company or business unit;
- a collaborator may cease development in a specific crop area that is the subject of a collaboration agreement;
- a collaborator may change the success criteria for a particular program or product in development, thereby delaying or ceasing development of such program or product in development;
- a significant delay in initiation of certain development activities by a collaborator will also delay payment of milestones tied to such activities, thereby
 impacting our ability to fund our own activities;
- a collaborator could develop or acquire a product that competes, either directly or indirectly, with our current products or any future products;
- a collaborator with commercialization obligations may not commit sufficient financial or human resources to the marketing, distribution, or sale of a product;
- a collaborator with manufacturing responsibilities may encounter regulatory, resource, or quality issues and be unable to meet demand requirements;
- a collaborator may exercise its rights under the agreement to terminate our collaboration;
- a dispute may arise between us and a collaborator concerning the development and commercialization of a product in development, resulting in a delay in milestones, royalty payments, or termination of a program and possibly resulting in costly litigation or arbitration that may divert management attention and resources;
- a collaborator may not adequately protect the intellectual property rights associated with a product or product in development; and
- a collaborator may use our proprietary information or intellectual property in such a way as to expose us to litigation from a third party.



If our collaborators do not perform in the manner we expect or fulfill their responsibilities in a timely manner, or at all, the development, regulatory, and commercialization process could be delayed, terminated, or otherwise unsuccessful. Conflicts between us and our collaborators may arise. In the event of termination of one or more of our collaboration agreements, it may become necessary for us to assume the responsibility for any terminated products or products in development at our own expense or seek new collaborators. In that event, we likely would be required to limit the size and scope of one or more of our independent programs or increase our expenditures and seek additional funding, which may not be available on acceptable terms or at all, and our business may be materially and adversely affected.

Our joint venture agreements could present a number of challenges that may have a material adverse effect on our business, financial condition, and results of operations.

We currently participate in two joint ventures, Limagrain Cereal Seeds LLC, which focuses on the development and commercialization of improved wheat seeds, and Verdeca LLC, which focuses on the development and deregulation of soybean traits, and we may enter into additional joint ventures in the future. Our joint venture arrangements may present financial, managerial, and operational challenges, including potential disputes, liabilities, or contingencies and may involve risks not otherwise present when operating independently, including:

- our joint venture partners may have business interests, goals, or cultures that are or become inconsistent with our business interests, goals, or culture;
- our joint venture partners may share certain approval rights, or in some cases, as with Limagrain Cereal Seeds LLC, have control over major decisions;
- our joint venture partners may not pay their share of the joint venture's obligations, potentially leaving us liable for their share of such obligations, or we may be unable to pay our share of the joint venture's obligations, which may result in a reduction of our ownership interest;
- we may incur liabilities or losses as a result of an action taken by the joint venture or our joint venture partners;
- our joint venture partners may take action contrary to our instructions, requests, policies, or objectives, which could reduce our return on investment, harm our reputation, or restrict our ability to run our business; and
- disputes between us and our joint venture partners may result in delays, litigation, or operational impasses.

The risks described above or the failure to continue any joint venture or joint development arrangement or to resolve disagreements with our current or future joint venture partners could materially and adversely affect our ability to transact the business that is the subject of such joint venture, which would in turn negatively affect our financial condition and results of operations.

We and our collaborators may disagree over our right to receive payments under our collaboration agreements, potentially resulting in costly litigation and loss of reputation.

Our ability to receive payments under our collaboration agreements depends on our ability to clearly delineate our rights under those agreements. We typically license our intellectual property to our collaborators, who then develop and commercialize seeds with improved traits. However, a collaborator may use our intellectual property without our permission, dispute our ownership of certain intellectual property rights, or argue that our intellectual property does not cover, or add value to, their marketed product. If a dispute arises, it may result in costly patent office procedures and litigation, and our collaborator may refuse to pay us while the dispute is ongoing. Furthermore, regardless of any resort to

legal action, a dispute with a collaborator over intellectual property rights may damage our relationship with that collaborator and may also harm our reputation in the industry.

Even if we are entitled to payments from our collaborators, we may not actually receive these payments, or we may experience difficulties in collecting the payments to which we believe we are entitled. After our collaborators launch commercial products containing our licensed traits, we will need to rely on the good faith of our collaborators to report to us the sales they earn from these products and to accurately calculate the payments we are entitled to, a process that will involve complicated and difficult calculations. Although we seek to address these concerns in our collaboration agreements by reserving our right to audit financial records, such provisions may not be effective.

Our business is subject to various government regulations and if we or our collaborators are unable to timely complete the regulatory process for our products in development, our or our collaborators' ability to market our traits could be delayed, prevented or limited.

Our business is generally subject to two types of regulations: regulations that apply to how we and our collaborators operate and regulations that apply to products containing our traits. We apply for and maintain the regulatory permits necessary for our operations, particularly those covering our field trials, while we or our collaborators apply for and maintain regulatory approvals necessary for the commercialization of products containing our seed traits. The large-scale field trials that our collaborators conduct during advanced stages of product development are subject to regulations similar to those to which we are subject. Pursuant to our collaboration agreements, our collaborators also apply for the requisite regulatory approvals prior to commercialization of products. These regulatory processes may be complex; for example, the U.S. federal government's regulation of biotechnology is divided among the EPA, which regulates activity related to the use of plant pesticides and herbicides, the USDA, which regulates the import, field testing and interstate movement of specific technologies that may be used in the creation of genetically modified plants, and the FDA, which regulates foods derived from new plant varieties. In addition to regulations may vary from country to country and from those of the United States. The difference in regulations under U.S. law and the laws of foreign countries may be significant and, in order to comply with the laws of foreign countries, we may have to implement global changes to our products or business practices. Such changes may result in additional expense to us and either reduce or delay product development or sales. Additionally, we or our collaborators may be required to obtain certifications or approvals by foreign governments to test and sell the products in foreign countries.

The regulatory process is expensive and time-consuming, and the time required to complete the process is difficult to predict and depends upon numerous factors, including the substantial discretion of the regulatory authorities. Other than our Sonova products, neither we nor our collaborators have completed the regulatory process for any of our products in development. Our traits could require a significantly longer time to complete the regulatory process than expected, or may never gain approval, even if we and our collaborators expend substantial time and resources seeking such approval. A delay or denial of regulatory approval could delay or prevent our ability to generate revenues and to achieve profitability. Changes in regulatory review policies during the development period of any of our traits, changes in, or the enactment of, additional regulations or statutes, or changes in regulatory review practices for a submitted product application may cause a delay in obtaining approval or result in the rejection of an application for regulatory approval. Regulatory approval, if obtained, may be made subject to limitations on the indicated uses for which we or our collaborators may market a product. These limitations could adversely affect our potential revenues. Failure to comply with applicable regulatory requirements may, among other things, result in fines, suspensions of regulatory approvals,

product recalls, product seizures, operating restrictions, and criminal prosecution. For example, we have on certain occasions notified the USDA of instances of noncompliance with regulations. Although these occasions did not result in any enforcement actions, we may have occasions of noncompliance in the future that result in USDA or other governmental agency enforcement action.

Consumer and government resistance to genetically modified organisms may negatively affect our public image and reduce sales of seeds containing our traits.

We are active in the field of agricultural biotechnology research and development in seeds and crop protection, including GM seeds. Foods made from such seeds are not accepted by many consumers and production of certain GM crops is effectively prohibited in certain countries, including throughout the European Union, due to concerns over such products' effects on food safety and the environment. The high public profile of biotechnology in food production and lack of consumer acceptance of products to which we have devoted substantial resources could negatively affect our public image and results of operations. The prohibition on the production of certain GM crops in select countries and the current resistance from consumer groups, particularly in Europe, to GM crops not only limits our access to such markets but also has the potential to spread to and influence the acceptance of products developed through biotechnology in other regions of the world and may also influence regulators in other countries to limit or ban production of GM crops, which could limit our commercial opportunities. For example, in the United States, organizations have advocated for the labeling of food products containing GM ingredients, which has heightened consumer awareness of GM crops generally and may make consumers less likely to purchase food products containing GM ingredients.

Our GM crops are grown principally in North America, South America, and Australia, where there are fewer restrictions on the production of GM crops. If these or other countries where our GM crops are grown enact laws or regulations that ban the production of such crops or make regulations more stringent, we could experience a longer product development cycle for our products, encounter difficulty obtaining intellectual property protection, and may even have to abandon projects related to certain crops or geographies, any of which would negatively affect our business and results of operations. Furthermore, any changes in such laws and regulations or consumer acceptance of our GM crops could negatively impact our collaborators, who in turn might terminate or reduce the scope of their collaborations with us or seek to alter the financial terms of our agreements with them.

Changes in laws and regulations to which we are subject, or to which we may become subject in the future, may materially increase our costs of operation, decrease our operating revenues, and disrupt our business.

Laws and regulatory standards and procedures that impact our business are continuously changing. Responding to these changes and meeting existing and new requirements may be costly and burdensome. Changes in laws and regulations could:

- impair or eliminate our ability, or increase our cost, to develop our traits, including validating our products in development through field trials;
- increase our compliance and other costs of doing business through increases in the cost to patent or otherwise protect our intellectual property or increases in the cost to our collaborators to complete the regulatory process to commercialize and market the products we develop with them;
- render any products less profitable, obsolete, or less attractive compared to competing products;
- affect our collaborators' willingness to do business with us;
- reduce the amount of revenues we receive from our collaborators; and

discourage our collaborators from offering, and consumers from purchasing, products that incorporate our traits.

Any of these events could have a material adverse effect on our business, results of operations, and financial condition. Legislators and regulators have increased their focus on plant biotechnology in recent years, with particular attention paid to GM crops.

Our future growth relies on the ability of our collaborators to commercialize and market our products in development, and any restrictions on such activities could materially and adversely impact our business and results of operations. Any changes in regulations in countries where GM crops are grown or imported could result in our collaborators being unable or unwilling to develop, commercialize, or sell products that incorporate our traits. Any changes to these existing laws and regulations may also materially increase our costs of operation, decrease our operating revenues, and disrupt our business. See "Business—Regulatory Matters."

The unintended presence of our traits in other products or plants may negatively affect us.

Trace amounts of our traits may unintentionally be found outside our containment area in the products of third parties, which may result in negative publicity and claims of liability brought by such third parties against us. Furthermore, in the event of an unintended dissemination of our genetically engineered materials to the environment or the presence of unintended but unavoidable trace amounts, sometimes called "adventitious presence," of our traits in conventional seed, or in the grain or products produced from conventional or organic crops, we could be subject to claims by multiple parties, including environmental advocacy groups, as well as governmental actions such as mandated crop destruction, product recalls, or additional stewardship practices and environmental cleanup or monitoring.

Loss of or damage to our germplasm collection would significantly slow our product development efforts.

We have developed and maintain a comprehensive collection of germplasm through strategic collaborations with leading institutions, which we utilize in our non-GM programs. Germplasm comprises collections of genetic resources covering the diversity of a crop, the attributes of which are inherited from generation to generation. Germplasm is a key strategic asset since it forms the basis of seed development programs. To the extent that we lose access to such germplasm because of the termination or breach of our collaboration agreements, our product development capabilities would be severely limited. In addition, loss of or damage to these germplasm collections would significantly impair our research and development activities. Although we restrict access to our germplasm at our research facilities to protect this valuable resource, we cannot guarantee that our efforts to protect our germplasm collection will be successful. The destruction or theft of a significant portion of our germplasm collection would adversely affect our business and results of operations.

We depend on our key personnel and, if we are not able to attract and retain qualified scientific and business personnel, we may not be able to grow our business or develop and commercialize our products.

We depend heavily on the skills, expertise and legacy knowledge of principal members of our management, including Eric J. Rey, our President and Chief Executive Officer, and Vic C. Knauf, our Chief Scientific Officer, the loss of whose services might significantly delay or prevent the achievement of our scientific or business objectives.

Additionally, the vast majority of our workforce is involved in research, development, and regulatory activities. Our business is therefore dependent on our ability to recruit and maintain a highly skilled and educated workforce with expertise in a range of disciplines, including molecular biology, biochemistry, plant genetics, agronomics, mathematics, agribusiness, and other subjects relevant to our



operations. All of our current employees are at-will employees, and the failure to retain or hire skilled and highly educated personnel could limit our growth and hinder our research and development efforts.

Many of our employees have become or will soon become vested in a substantial number of stock options. Our employees may be more likely to leave us if the shares they own or the shares underlying their vested options have significantly appreciated in value relative to the original purchase prices of the shares or the exercise prices of the options. Further, our employees' ability to exercise those options and sell their stock in a public market after the closing of this offering may result in a higher than normal turnover rate.

Our development activities are currently conducted at a limited number of locations, which makes us susceptible to damage or business disruptions caused by natural disasters.

Our headquarters, certain research and development operations and our seed storage warehouse are located in Davis, California. We also conduct certain research and development operations and store certain biomaterials in Seattle, Washington. The safflower grain used in the production of our Sonova products is grown in several locations throughout Idaho and is stored in a single facility in Idaho. Our production of our Sonova products takes place at a single facility in Northern California, and the inventory is stored in a single cold storage facility in Northern California. We take precautions to safeguard our facilities, including insurance, health and safety protocols, and off-site storage of critical research results and computer data. However, a natural disaster, such as a fire, flood, or earthquake, could cause substantial delays in our operations, damage or destroy our equipment, inventory, or development projects, and cause us to incur additional expenses. The insurance we maintain against natural disasters may not be adequate to cover our losses in any particular case.

Interruptions in the production or transportation of raw materials used in our Sonova products could adversely affect our operations and profitability.

The production of our Sonova products requires that sufficient quantities of certain raw materials, including our GLA safflower grain grown in Idaho, be timely delivered to our service provider's production facility in Northern California. Our dependency upon timely deliveries means that interruptions or stoppages in such deliveries, or delays or limitations with respect to the production of such raw materials, could adversely affect our operations until alternative arrangements could be made. If we were unable to obtain the necessary raw materials for an extended period of time for any reason, our business, customer relations, and operating results could suffer.

Disruption to our IT system could adversely affect our reputation and have a material adverse effect on our business and results of operations.

Our technologies rely on our IT system to collect and analyze our genomic data, including TILLING and other experimental data, and manage our plant inventory system, which tracks every plant that we have ever produced. We can provide no assurance that our current IT system is fully protected against third-party intrusions, viruses, hacker attacks, information, or data theft, or other similar threats. Furthermore, we store significant amounts of data and though we are developing back-up storage for our stored data, we can not assure you that our back-up storage arrangements will be effective if it becomes necessary to rely on them.

If our IT system does not function properly or proves incompatible with new technologies, we could experience interruptions in data transmissions and slow response times, preventing us from completing routine research and business activities. Furthermore, disruption or failure of our IT system due to technical reasons, natural disaster, or other unanticipated catastrophic events, including power interruptions, storms, fires, floods, earthquakes, terrorist attacks, and wars could significantly impair our ability to deliver data related to our projects to our collaborators on schedule and materially and

adversely affect the outcome of our collaborations, our relationships with our collaborators, our business, and our results of operations.

Our use of hazardous materials exposes us to potential liabilities.

Certain of our operations involve the storage and controlled use of hazardous materials, including herbicides and pesticides. This requires us to conduct our operations in compliance with applicable environmental and safety standards, and we cannot completely eliminate the risk of accidental contamination from hazardous materials. In the event of such contamination, we may be held liable for significant damages or fines, which could have a material adverse effect on our business and operating results.

Most of the licenses we grant to our collaborators to use our proprietary genes in certain crops are exclusive within certain jurisdictions, which limits our licensing opportunities.

Most of the licenses we grant our collaborators to use our proprietary genes in certain crops are exclusive within specified jurisdictions, so long as our collaborators comply with certain diligence requirements. That means that once genes are licensed to a collaborator in a specified crop or crops, we are generally prohibited from licensing those genes to any third party. The limitations imposed by these exclusive licenses could prevent us from expanding our business and increasing our exposure to new collaborators, both of which could adversely affect our business and results of operations.

Our business model for discovery of genes is dependent on licensing patent rights from third parties, and any disruption of this licensing process could adversely affect our competitive position and business prospects.

Our business model involves acquiring technologies that have achieved proof of concept through rigorous development and testing by third-party basic researchers in order to avoid the significant risks and high costs associated with basic research. Only a small number of the genes we evaluate for acquisition are likely to provide viable commercial candidates and an even more limited number, if any, are likely to be commercialized by us or our collaborators. A failure by us to continue identifying genes that improve specific crop traits could make it difficult to grow our business. If we are unable to identify additional genes, we may be unable to develop new traits, which may negatively impact our ability to generate revenues.

If we are unable to enter into licensing arrangements to acquire rights to these potentially viable genes on favorable terms in the future, it may adversely affect our business. In addition, if the owners of the patents we license do not properly maintain or enforce the patents underlying such licenses, our competitive position and business prospects could be harmed. Without protection for the intellectual property we license, other companies might be able to offer substantially similar or identical products for sale, which could adversely affect our competitive business position and harm our business prospects.

If we fail to comply with our obligations under license agreements, our counterparties may have the right to terminate these agreements, in which event we may not be able to develop, manufacture, register, or market, or may be forced to cease developing, manufacturing, registering, or marketing, any product that is covered by these agreements or may face other penalties under such agreements. Such an occurrence could materially adversely affect the value of the applicable products to us and have an adverse effect on our business and result of operations.

Our success depends on our ability to protect our intellectual property and our proprietary technologies.

Our commercial success depends, in part, on our ability to obtain and maintain patent and trade secret protection for our proprietary technologies, our traits, and their uses, as well as our ability to operate without infringing upon the proprietary rights of others. If we do not adequately protect our



intellectual property, competitors may be able to use our technologies and erode or negate any competitive advantage we may have, which could harm our business and ability to achieve profitability.

If we are unable to protect the confidentiality of our trade secrets, the value of our technology could be materially and adversely affected and our business could be harmed.

We treat our proprietary technologies, including unpatented know-how and other proprietary information, as trade secrets. We seek to protect these trade secrets, in part, by entering into non-disclosure and confidentiality agreements with any third parties who have access to them, such as our consultants, independent contractors, advisors, corporate collaborators, and outside scientific collaborators. We also enter into confidentiality and invention or patent assignment agreements with employees and certain consultants. Any party with whom we have executed such an agreement could breach that agreement and disclose our proprietary information, including our trade secrets, and we may not be able to obtain adequate remedies for such breaches. Enforcing a claim that a party illegally disclosed or misappropriated a trade secret is difficult, expensive, and time consuming, and the outcome is unpredictable. In addition, if any of our trade secrets were to be lawfully obtained or independently developed by a competitor, we would have no right to prevent such third party, or those to whom they communicate such technology or information to compete with us. If any of our trade secrets were to be disclosed to or independently developed by a competitor, or if we otherwise lose protection for our trade secrets or proprietary know-how, the value of this information may be greatly reduced and our business and competitive position could be harmed.

Changes in U.S. patent law could diminish the value of patents in general, thereby impairing our ability to protect our products in development.

As an agricultural biotechnology company, our success is heavily dependent on intellectual property, particularly patents. Obtaining and enforcing patents involves technological and legal complexity, and is costly, time consuming, and inherently uncertain. In addition, the U.S. Supreme Court has ruled on several patent cases in recent years, either narrowing the scope of patent protection available in certain circumstances or weakening the rights of patent owners in certain situations. In addition to increasing uncertainty with regard to our ability to obtain patents in the future, this combination of events has created uncertainty with respect to the value of patents once obtained. Depending on decisions by the U.S. Congress, the federal courts, and the U.S. Patent and Trademark Office, the laws and regulations governing patents could change in unpredictable ways that may weaken or undermine our ability to obtain new patents or to enforce our existing patents and patents we might obtain in the future.

We may not be able to protect our intellectual property rights throughout the world.

Filing, prosecuting, maintaining, and defending patents on products in development in all countries throughout the world would be prohibitively expensive, and our intellectual property rights in some countries outside the United States are less extensive than those in the United States. In addition, the laws of some foreign countries do not protect intellectual property rights to the same extent as federal and state laws in the United States. For example, several countries outside the United States prohibit patents on plants and seeds entirely. In addition, we may at times license third-party technologies for which limited international patent protection exists and for which the time period for filing international patent applications has passed. Consequently, we are unable to prevent third parties from using intellectual property we develop or license in all countries outside the United States, or from selling or importing products made using our intellectual property in and into the jurisdictions in which we do not have patent protection. Competitors may use our technologies in jurisdictions where we have not obtained patent protection to develop their own products, and we may be unable to prevent such competitors from importing those infringing products into territories where we have patent protection,

but where enforcement is not as strong as in the United States. These products may compete with our products in development and our patents and other intellectual property rights may not be effective or sufficient to prevent them from competing in those jurisdictions. Moreover, farmers or others in the chain of commerce may raise legal challenges to our intellectual property rights or may infringe upon our intellectual property rights, including through means that may be difficult to prevent or detect, and local regulators may choose to not enforce our intellectual property rights.

Many companies have encountered significant problems in protecting and defending intellectual property rights in foreign jurisdictions where we have filed patent applications. The legal systems of certain countries have not historically favored the enforcement of patents or other intellectual property rights, which could hinder us from preventing the infringement of our patents or other intellectual property rights and result in substantial risks to us. Proceedings to enforce our patent rights in the United States or foreign jurisdictions could result in substantial costs and divert our efforts and attention from other aspects of our business, could put our patents at risk of being invalidated or interpreted narrowly and our patent applications at risk of not issuing and could provoke third parties to assert patent infringement or other claims against us. We may not prevail in any lawsuits that we initiate and the damages or other remedies awarded, if any, may not be commercially meaningful or even cover our associated legal costs. Accordingly, our efforts to enforce our intellectual property rights around the world may be inadequate to obtain a significant commercial advantage from the intellectual property that we develop or license from third parties.

If we or one of our collaborators are sued for infringing the intellectual property rights of a third party, such litigation could be costly and time consuming and could prevent us or our collaborators from developing or commercializing our products.

Our ability to generate significant revenues from our products depends on our and our collaborators' ability to develop, market and sell our products and utilize our proprietary technology without infringing the intellectual property and other rights of any third parties. In the United States and abroad there are numerous thirdparty patents and patent applications that may be applied toward our proprietary technology, business processes, or developed traits, some of which may be construed as containing claims that cover the subject matter of our products or intellectual property. Because of the rapid pace of technological change, the confidentiality of patent applications in some jurisdictions (including U.S. provisional patent applications), and the fact that patent applications can take many years to issue, there may be currently pending applications that are unknown to us that may later result in issued patents upon which our products in development or proprietary technologies infringe. Similarly, there may be issued patents relevant to our products in development of which we are not aware. These patents could reduce the value of the traits we develop or the genetically modified plants containing our traits or, to the extent they cover key technologies on which we have unknowingly relied, require that we seek to obtain licenses or cease using the technology, no matter how valuable to our business. We may not be able to obtain such a license on commercially reasonable terms. If any third party patent or patent application covers our intellectual property or proprietary rights and we are not able to obtain a license to it, we and our collaborators may be prevented from commercializing products containing our traits.

As the agricultural biotechnology industry continues to develop, we may become party to, or threatened with, litigation or other adverse proceedings regarding intellectual property or proprietary rights in our technology, processes, or developed traits. Third parties may assert claims based on existing or future intellectual property rights and the outcome of any proceedings is subject to uncertainties that cannot be adequately quantified in advance. Any litigation proceedings could be costly and time consuming, and negative outcomes could result in liability for monetary damages, including treble damages and attorneys' fees, if we are found to have willfully infringed a patent. There is also no guarantee that we would be able to obtain a license under such infringed intellectual

property on commercially reasonable terms or at all. A finding of infringement could prevent us or our collaborators from developing, marketing or selling a product or force us to cease some or all of our business operations. Even if we are successful in these proceedings, we may incur substantial costs and the time and attention of our management and scientific personnel may be diverted as a result of these proceedings, which could have a material adverse effect on us. Claims that we have misappropriated the confidential information or trade secrets of third parties could similarly have a negative impact on our business.

Our results of operations will be affected by the level of royalty payments that we are required to pay to third parties.

We are a party to license agreements that require us to remit royalty payments and other payments related to in-licensed intellectual property. Under our in-license agreements, we may pay up-front fees and milestone payments and be subject to future royalties. We cannot precisely predict the amount, if any, of royalties we will owe in the future, and if our calculations of royalty payments are incorrect, we may owe additional royalties, which could negatively affect our results of operations. As our product sales increase, we may, from time to time, disagree with our third-party collaborators as to the appropriate royalties owed and the resolution of such disputes may be costly and may consume management's time. Furthermore, we may enter into additional license agreements in the future, which may also include royalty, milestone and other payments.

We are subject to governmental export and import controls that could impair our ability to compete in international markets due to licensing requirements and subject us to liability if we are not in compliance with applicable laws.

Our products and products in development are subject to export control and import laws and regulations, including the U.S. Export Administration Regulations, U.S. Customs regulations, and various economic and trade sanctions regulations administered by the U.S. Treasury Department's Office of Foreign Assets Controls. Exports of our products and technology must be made in compliance with these laws and regulations. If we fail to comply with these laws and regulations, we and certain of our employees could be subject to substantial civil or criminal penalties, including the possible loss of export or import privileges; fines, which may be imposed on us and responsible employees or managers; and, in extreme cases, the incarceration of responsible employees or managers.

In addition, changes in our products or solutions or changes in applicable export or import laws and regulations may create delays in the introduction and sale of our products and solutions in international markets, prevent our customers from deploying our products and solutions or, in some cases, prevent the export or import of our products and solutions to certain countries, governments or persons altogether. Any change in export or import laws and regulations, shift in the enforcement or scope of existing laws and regulations, or change in the countries, governments, persons or technologies targeted by such laws and regulations, could also result in decreased use of our products and solutions, or in our decreased ability to export or sell our products and solutions to existing or potential customers. Any decreased use of our products and solutions or limitation on our ability to export or sell our products and solutions would likely adversely affect our business, financial condition and results of operations.

We are subject to anti-corruption and anti-money laundering laws with respect to both our domestic and international operations and non-compliance with such laws can subject us to criminal and civil liability and harm our business.

We are subject to the U.S. Foreign Corrupt Practices Act of 1977, as amended, or the FCPA, the U.S. domestic bribery statute contained in 18 U.S.C. § 201, the U.S. Travel Act, the USA PATRIOT Act, and possibly other anti-bribery and anti-money laundering laws in countries in which we conduct



activities. Anti-corruption laws are interpreted broadly and prohibit us and our collaborators from authorizing, offering, or providing directly or indirectly improper payments or benefits to recipients in the public or private sector. We or our collaborators may have direct and indirect interactions with government agencies and stateaffiliated entities and universities in the course of our business. We may also have certain matters come before public international organizations such as the United Nations. We use third-party collaborators, joint venture and strategic partners, law firms, and other representatives for regulatory compliance, patent registration, lobbying, deregulation advocacy, field testing, and other purposes in a variety of countries, including those that are known to present a high corruption risk such as India, China, and Latin American countries. We can be held liable for the corrupt or other illegal activities of these third-party collaborators, our employees, representatives, contractors, partners, and agents, even if we do not explicitly authorize such activities. In addition, although we have implemented policies and procedures to ensure compliance with anti-corruption and related laws, there can be no assurance that all of our employees, representatives, contractors, partners, or agents will comply with these laws at all times. Noncompliance with these laws could subject us to whistleblower complaints, investigations, suspension and debarment from contracting with certain governments or other persons, the loss of export privileges, reputational harm, adverse media coverage, and other collateral consequences. If any subpoenas or investigations are launched, or governmental or other sanctions are imposed, or if we do not prevail in any possible civil or criminal litigation, our business, results of operations and financial condition could be materially harmed. In addition, responding to any action will likely result in a materially significant diversion of management's attention and re

We may require additional financing in the future and may not be able to obtain such financing on favorable terms, if at all, which could force us to delay, reduce or eliminate our research and development activities.

We will continue to need capital to fund our research and development projects and to provide working capital to fund other aspects of our business. If our capital resources are insufficient to meet our capital requirements, we will have to raise additional funds. If future financings involve the issuance of equity securities, our existing stockholders would suffer dilution. If we are able to raise additional debt financing, which will require the consent of our current debt holders, we may be subject to additional restrictive covenants that limit our operating flexibility. We may not be able to raise sufficient additional funds on terms that are favorable to us, if at all. If we fail to raise sufficient funds and continue to incur losses, our ability to fund our operations, take advantage of strategic opportunities, develop and commercialize products or technologies, or otherwise respond to competitive pressures could be significantly limited. If this happens, we may be forced to delay or terminate research and development programs or the commercialization of products or curtail operations. If adequate funds are not available, we will not be able to successfully execute on our business strategy or continue our business.

Adverse outcomes in future legal proceedings could subject us to substantial damages and adversely affect our results of operations and profitability.

We may become party to legal proceedings, including matters involving personnel and employment issues, personal injury, environmental matters, and other proceedings. Some of these potential proceedings could result in substantial damages or payment awards that exceed our insurance coverage. We will estimate our exposure to any future legal proceedings and establish provisions for the estimated liabilities where it is reasonably possible to estimate and where an adverse outcome is probable. Assessing and predicting the outcome of these matters will involve substantial uncertainties. Furthermore, even if the outcome is ultimately in our favor, our costs associated with such litigation may be material. Adverse outcomes in future legal proceedings or the costs and expenses associated therewith could have an adverse effect on our results of operations.

We may be required to pay substantial damages as a result of product liability claims for which insurance coverage is not available.

We are subject to product liability claims with respect to our Sonova products, and as additional products integrating our traits reach commercialization, product liability claims will increasingly be a commercial risk for our business, particularly as we are involved in the supply of biotechnological products, some of which may be harmful to humans and the environment. Product liability claims against us or our collaborators selling products that contain our traits, or allegations of product liability relating to seeds containing traits developed by us, could damage our reputation, harm our relationships with our collaborators, and materially and adversely affect our business, results of operations, financial condition, and prospects. Furthermore, while our collaboration agreements typically require that our collaborators indemnify us for the cost of product liability claims brought against us as a result of our collaborator's misconduct, such indemnification provisions may not always be enforced, and we may receive no indemnification if our own misconduct contributed to the claims.

We may seek to expand through acquisitions of and investments in other brands, businesses, and assets. These acquisition activities may be unsuccessful or divert management's attention.

We may consider strategic and complementary acquisitions of and investments in other agricultural biotechnology brands, businesses or other assets, and such acquisitions or investments are subject to risks that could affect our business, including risks related to:

- the necessity of coordinating geographically disparate organizations;
- implementing common systems and controls;
- integrating personnel with diverse business and cultural backgrounds;
- integrating acquired manufacturing and production facilities, technology and products;
- combining different corporate cultures and legal systems;
- unanticipated expenses related to integration, including technical and operational integration;
- increased costs and unanticipated liabilities, including with respect to registration, environmental, health and safety matters, that may affect sales and operating results;
- retaining key employees;
- obtaining required government and third-party approvals;
- legal limitations in new jurisdictions;
- installing effective internal controls and audit procedures;
- issuing common stock that could dilute the interests of our existing stockholders;
- spending cash and incurring debt;
- assuming contingent liabilities; and
- creating additional expenses.

We may not be able to identify opportunities or complete transactions on commercially reasonable terms, or at all, or actually realize any anticipated benefits from such acquisitions or investments. Similarly, we may not be able to obtain financing for acquisitions or investments on attractive terms. In addition, the success of any acquisitions or investments also will depend, in part, on our ability to integrate the acquisition or investment with our existing operations.



We will incur significantly increased costs and devote substantial management time as a result of operating as a public company.

As a public company, we will incur significant legal, accounting, and other expenses that we did not incur as a private company. For example, we will be subject to the reporting requirements of the Securities Exchange Act of 1934, as amended, or the Exchange Act, and will be required to comply with the applicable requirements of the Sarbanes-Oxley Act and the Dodd-Frank Wall Street Reform and Consumer Protection Act, as well as rules and regulations subsequently implemented by the SEC and the _________, including the establishment and maintenance of effective disclosure and financial controls and changes in corporate governance practices. We expect that compliance with these requirements will increase our legal and financial compliance costs and will make some activities more time consuming and costly. In addition, we expect that our management and other personnel will need to divert attention from operational and other business matters to devote substantial time to these public company requirements. In particular, we expect to incur significant expenses and devote substantial management effort toward ensuring compliance with the requirements of Section 404 of the Sarbanes-Oxley Act, which will increase when we are no longer an emerging growth company, as defined by the JOBS Act. We will need to hire additional accounting and financial staff with appropriate public company experience and technical accounting knowledge and may need to establish an internal audit function. We cannot predict or estimate the amount of additional costs we may incur as a result of becoming a public company or the timing of such costs. We also expect that operating as a public company will make it more expensive for us to obtain director and officer liability insurance on the terms that we would like. As a public company, it may be more difficult for us to attract and retain qualified people to serve on our board of directors, our board committees, or as executive officers.

Our ability to use our net operating loss carryforwards to offset future taxable income may be subject to certain limitations.

As of December 31, 2013, we had net operating loss carryforwards, or NOLs, for federal income tax reporting purposes of \$77.6 million, which begin to expire in 2020, and state NOLs of \$72.0 million, which begin to expire in 2014. In general, under Section 382 of the Internal Revenue Code of 1986, as amended, or the Code, a corporation that undergoes an "ownership change" is subject to limitations on its ability to utilize its NOLs to offset future taxable income. Our existing NOLs may be subject to limitations arising from previous ownership changes, and if we undergo an ownership change in connection with or after this offering, our ability to utilize NOLs could be further limited by Section 382 of the Code. Future changes in our stock ownership, some of which are outside of our control, could result in an ownership change under Section 382 of the Code. Furthermore, our ability to utilize NOLs of companies that we may acquire in the future may be subject to limitations. There is also a risk that, due to regulatory changes, such as suspensions on the use of NOLs, or other unforeseen reasons, our existing NOLs could expire or otherwise be unavailable to offset future income tax liabilities. For these reasons, we may not be able to realize a tax benefit from the use of our NOLs, whether or not we obtain profitability.

We expect our operating results to vary significantly from quarter to quarter, which may cause our stock price to fluctuate widely.

We expect our quarterly operating results to fluctuate widely and unpredictably for the following reasons, among others:

- our significant customer concentration;
- our uncertain ability to obtain government grant funding, which affects the timing and amounts of our payments from the U.S. government;

- the greatly varying timing, stage, and results of our and our collaborators' research, development, and regulatory activities;
- the impact of seasonality in agricultural operations on our field trials and sales of products that incorporate our seed traits;
- supplier, manufacturing, or quality problems; and
- variance in the timing of customer and distributor orders for our Sonova products.

Further, a large proportion of our costs are fixed, due in part to our significant research and development costs and general and administrative expenses. Thus, even a small decline in revenues could disproportionately affect our quarterly operating results and could cause such results to differ materially from expectations. Any unanticipated change in revenues or operating results is likely to cause our stock price to fluctuate since such changes reflect new information available to investors and analysts.

The estimates of market opportunity and forecasts of market growth included in this prospectus may prove to be inaccurate, and even if the market in which we compete achieves the forecasted growth, our business could fail to grow at similar rates, if at all.

Market opportunity estimates and growth forecasts are subject to significant uncertainty and are based on assumptions and estimates that may not prove to be accurate. The estimates and forecasts in this prospectus relating to the size and expected growth of the seed and agricultural biotechnology market may prove to be inaccurate. Even if the market in which we compete meets our size estimates and forecasted growth, our business could fail to grow at similar rates, if at all. For more information regarding our estimates of market opportunity and the forecasts of market growth included in this prospectus, see "Industry Overview."

Risks Related to Our Common Stock and this Offering

An active, liquid and orderly trading market for our common stock may not develop, our stock price may be volatile, and you may be unable to sell your shares at or above the offering price you paid.

Prior to this offering, there has not been a public market for our common stock. We cannot predict the extent to which a trading market will develop or how liquid that market might become. The initial public offering price for our common stock will be determined by negotiations between us and representatives of the underwriters and may not be indicative of prices that will prevail in the trading market after the offering closes. The market price of our common stock could be subject to wide fluctuations in response to many risk factors listed in this section and others beyond our control, including:

- addition or loss of significant customers, collaborators, or distributors;
- changes in laws or regulations applicable to our industry or traits;
- additions or departures of key personnel;
- the failure of securities analysts to cover our common stock after this offering;
- actual or anticipated changes in expectations regarding our performance by investors or securities analysts;
- price and volume fluctuations in the overall stock market;
- volatility in the market price and trading volume of companies in our industry or companies that investors consider comparable;

- share price and volume fluctuations attributable to inconsistent trading volume levels of our shares;
- our ability to protect our intellectual property and other proprietary rights;
- sales of our common stock by us or our stockholders;
- the expiration of contractual lock-up agreements;
- litigation involving us, our industry, or both;
- major catastrophic events; and
- general economic and market conditions and trends.

Further, the stock markets have experienced extreme price and volume fluctuations that have affected and continue to affect the market prices of equity securities of many companies. These fluctuations often have been unrelated or disproportionate to the operating performance of those companies. In addition, the stock prices of many seed and agricultural biotechnology companies have experienced wide fluctuations that have often been unrelated to the operating performance of those companies. These broad market and industry fluctuations, as well as general economic, political and market conditions such as recessions, interest rate changes or international currency fluctuations, may cause the market price of our common stock to decline. If the market price of our common stock after this offering does not exceed the initial public offering price, you may not realize any return on your investment and may lose some or all of your investment.

As a result of becoming a public company, we will be obligated to develop and maintain proper and effective internal control over financial reporting. We may not complete our analysis of our internal control over financial reporting in a timely manner, or these internal controls may not be determined to be effective, which may adversely affect investor confidence in our company and, as a result, the value of our common stock.

Pursuant to Section 404 of the Sarbanes-Oxley Act and the related rules adopted by the SEC and the Public Company Accounting Oversight Board, starting with the second annual report that we file with the SEC after the consummation of this offering, our management will be required to report on the effectiveness of our internal control over financial reporting. In addition, once we no longer qualify as an emerging growth company under the JOBS Act and lose the ability to rely on the exemptions related thereto, our independent registered public accounting firm will also need to attest to the effectiveness of our internal control over financial reporting systems are compliant with Section 404. We have not yet commenced the process of determining whether our existing internal controls over financial reporting systems are compliant with Section 404. This process will require the investment of substantial time and resources, including by members of our senior management. As a result, this process may divert internal resources and take a significant amount of time and effort to complete. In addition, we cannot predict the outcome of this determination and whether we will need to implement remedial actions in order to implement effective internal control over financial reporting.

In connection with our preparation of our financial statements for the year ended December 31, 2013, which were issued in November 2014, we identified two control deficiencies that did not rise to the level of a material weakness, on an individual basis or in the aggregate, but did represent significant deficiencies in our internal control over financial reporting. A control deficiency is considered a significant deficiency if it represents a deficiency, or a combination of deficiencies, in internal control over financial reporting that is less severe than a material weakness, yet important enough to merit attention by those responsible for oversight of a company's financial reporting. The two significant deficiencies related to our information technology access controls and the timeliness of our accounting and disclosure procedures. The determination and any remedial actions required could result in us incurring additional costs that we did not anticipate. Irrespective of compliance with

Section 404, any failure of our internal controls could have a material adverse effect on our stated results of operations and harm our reputation. As a result, we may experience higher than anticipated operating expenses, as well as higher auditor fees during and after the implementation of these changes. If we are unable to implement any of the required changes to our internal control over financial reporting effectively or efficiently or are required to do so earlier than anticipated, it could adversely affect our operations, financial reporting, and results of operations and could result in an adverse opinion on internal controls from our independent registered public accounting firm.

Our stock price could decline due to the large number of outstanding shares of our common stock eligible for future sale.

Sales of substantial amounts of our common stock in the public market following this offering, or the perception that these sales could occur, could cause the market price of our common stock to decline. These sales could also make it more difficult for us to sell equity or equity-related securities in the future at a time and price that we deem appropriate.

Upon completion of this offering, we will have outstanding shares of common stock based on the number of shares outstanding as of and assuming no exercise of the underwriters' option to purchase additional shares and no exercise of outstanding options after . The shares sold pursuant to this offering will be immediately tradable without restriction, excluding any shares sold under our reserved share program or to our directors or officers, which shares will become saleable beginning 181 days after the date of this prospectus. Of the remaining shares:

- no shares will be eligible for sale immediately upon completion of this offering; and
- shares will become eligible for sale, subject to the provisions of Rule 144 or Rule 701, upon the expiration of agreements not to sell such shares entered into between the underwriters and such stockholders beginning 181 days after the date of this prospectus.

We and all of our directors and officers and substantially all of our security holders have agreed that, subject to certain exceptions, we and they will not, without the prior written consent of Credit Suisse Securities (USA) LLC and J.P. Morgan Securities LLC, on behalf of the underwriters, during the period ending 180 days after the date of this prospectus:

- offer, pledge, sell, contract to sell, sell any option or contract to purchase, purchase any option or contract to sell, grant any option, right or warrant to purchase, lend, or otherwise transfer or dispose of, directly or indirectly, any shares of our common stock or securities convertible into or exercisable or exchangeable for our common stock; or
- enter into any swap or other arrangement that transfers to another, in whole or in part, any of the economic consequences of ownership of our common stock;

whether any transaction described above is to be settled by delivery of shares of our common stock or such other securities, in cash or otherwise. See "Underwriting."

Credit Suisse Securities (USA) LLC and J.P. Morgan Securities LLC, on behalf of the underwriters, may, in their sole discretion and at any time, release all or any portion of the securities subject to lock-up agreement. After the closing of this offering, we intend to register approximately shares of common stock that have been reserved for future issuance under our stock incentive plans.

Insiders will continue to have substantial control over us after this offering, which could limit your ability to influence the outcome of key transactions, including a change of control.

Our directors, executive officers and each of our stockholders who own greater than 5% of our outstanding common stock and their affiliates, in the aggregate, will beneficially own approximately % of the outstanding shares of our common stock after this offering. As a result, these stockholders, if acting together, would be able to influence or control matters requiring approval by our stockholders, including the election of directors and the approval of mergers, acquisitions or other extraordinary transactions. They may have interests that differ from yours and may vote in a way with which you disagree and that may be adverse to your interests. This concentration of ownership may have the effect of delaying, preventing or deterring a change of control of our company, could deprive our stockholders of an opportunity to receive a premium for their common stock as part of a sale of our company and might affect the market price of our common stock.

Immediately following this offering, Moral Compass Corporation, our largest stockholder, will beneficially own approximately % of our outstanding common stock assuming no exercise of the underwriters' option to purchase additional shares and approximately % assuming full exercise of the underwriters' option to purchase additional shares. For so long as Moral Compass Corporation continues to own a significant percentage of our outstanding shares they will be able to significantly influence the composition of our board of directors and the approval of actions requiring stockholder approval. Accordingly, for such period of time, Moral Compass Corporation may be able to exercise control over our management, business plans, and policies, including the appointment and removal of our officers, and may be able to cause or prevent a change of control of our company or a change in the composition of our board of directors and could preclude any unsolicited acquisition of our company. This concentration of ownership could deprive you of an opportunity to receive a premium for your shares as part of a sale of our company and ultimately might affect the market price of our common stock.

Our management will have broad discretion over the use of the proceeds from this offering and may not apply the proceeds of this offering in ways that increase the value of your investment.

Our management will have broad discretion to use the net proceeds we receive from this offering and you will be relying on its judgment regarding the application of these proceeds. We expect to use the net proceeds from this offering as described under the heading "Use of Proceeds." However, management may not apply the net proceeds of this offering in ways that increase the value of your investment.

If you purchase shares of our common stock in this offering, you will experience substantial and immediate dilution.

If you purchase shares of our common stock in this offering, you will experience substantial and immediate dilution of \$ per share, because the price that you pay will be substantially greater than the net tangible book value per share of the common stock that you acquire. This dilution is due in large part because our earlier investors paid substantially less than the initial public offering price when they purchased their shares of our capital stock. You will experience additional dilution upon the exercise of options to purchase common stock under our equity incentive plans, if we issue restricted stock to our employees under these plans, or if we otherwise issue additional shares of our common stock. See "Dilution."

Provisions in our amended and restated certificate of incorporation and amended and restated bylaws and under Delaware law might discourage, delay or prevent a change of control of our company or changes in our management and, therefore, depress the trading price of our common stock.

Our amended and restated certificate of incorporation and amended and restated bylaws contain provisions that could depress the trading price of our common stock by discouraging, delaying or preventing a change of control of our company or changes in our management that the stockholders of our company may believe advantageous. These provisions include:

- establishing a classified board of directors so that not all members of our board of directors are elected at one time;
- authorizing "blank check" preferred stock that our board of directors could issue to increase the number of outstanding shares to discourage a takeover attempt;
- limiting the ability of stockholders to call a special stockholder meeting;
- limiting the ability of stockholders to act by written consent;
- the requirement that, to the fullest extent permitted by law and unless we consent to an alternate form, certain proceedings against or involving us or our directors, officers, or employees be brought exclusively in the Court of Chancery in the State of Delaware;
- providing that the board of directors is expressly authorized to make, alter, or repeal our bylaws; and
- establishing advance notice requirements for nominations for elections to our board of directors or for proposing matters that can be acted upon by stockholders at stockholder meetings.

If securities or industry analysts do not publish or cease publishing research or reports about us, our business, or our market, or if they change their recommendations regarding our stock adversely, our stock price and trading volume could decline.

The trading market for our common stock will be influenced by the research and reports that industry or securities analysts may publish about us, our business, our market or our competitors. If any of the analysts who may cover us make adverse changes to their recommendation regarding our stock, or provide more favorable relative recommendations about our competitors, our stock price would likely decline. If any analyst who may cover us were to cease coverage of our company or fail to regularly publish reports on us, we could lose visibility in the financial markets, which in turn could cause our stock price or trading volume to decline.

As an emerging growth company within the meaning of the Securities Act, we will utilize certain modified disclosure requirements, and we cannot be certain if these reduced requirements will make our common stock less attractive to investors.

We are an emerging growth company within the meaning of the rules under the Securities Act of 1933, as amended, or the Securities Act. We have in this prospectus utilized, and we plan in future filings with the SEC to continue to utilize, the modified disclosure requirements available to emerging growth companies, including reduced disclosure about our executive compensation and omission of compensation discussion and analysis, and an exemption from the requirement of holding a nonbinding advisory vote on executive compensation. In addition, we will not be subject to certain requirements of Section 404 of the Sarbanes-Oxley Act, including the additional testing of our internal control over financial reporting as may occur when outside auditors attest as to our internal control over financial reporting. As a result, our stockholders may not have access to certain information they may deem important. We cannot predict if investors will find our common stock less attractive because we will rely

on these exemptions. If some investors find our common stock less attractive as a result, there may be a less active trading market for our common stock and our stock price may be more volatile.

We could remain an emerging growth company for up to five years, or until the earliest of (i) the last day of the first fiscal year in which our annual gross revenues exceed \$1.0 billion, (ii) the date that we become a large accelerated filer as defined in Rule 12b-2 under the Exchange Act, which would occur if the market value of our common stock that is held by non-affiliates exceeds \$700 million as of the last business day of our most recently completed second fiscal quarter, or (iii) the date on which we have issued more than \$1.0 billion in non-convertible debt during the preceding three-year period.

Because we do not expect to pay any dividends for the foreseeable future, investors in this offering may be forced to sell their stock to realize a return on their investment.

We do not anticipate that we will pay any dividends to holders of our common stock for the foreseeable future. Any payment of cash dividends will be at the discretion of our board of directors and will depend on, among other things, our results of operations, cash requirements, financial condition, contractual restrictions including compliance with covenants under our debt agreements, and other factors that our board of directors may deem relevant. Our ability to pay dividends might be restricted by the terms of any indebtedness that we incur in the future. In addition, certain of our current outstanding debt agreements prohibit us from paying cash dividends on our common stock. Consequently, you should not rely on dividends to receive a return on your investment. See "Dividend Policy."

SPECIAL NOTE REGARDING FORWARD-LOOKING STATEMENTS

This prospectus contains forward-looking statements within the meaning of the federal securities laws, which statements involve substantial risks and uncertainties. Forward-looking statements generally relate to future events or our future financial or operating performance. In some cases, you can identify forward-looking statements because they contain words such as "may," "will," "should," "expects," "plans," "anticipates," "could," "intends," "target," "projects," "contemplates," "believes," "estimates," "predicts," "potential," or "continue" or the negative of these words or other similar terms or expressions that concern our expectations, strategy, plans, or intentions. Forward-looking statements contained in this prospectus include, but are not limited to, statements about:

- our or our collaborators' ability to develop commercial products that incorporate our traits and complete the regulatory process for such products;
- our ability to earn revenues from the sale of products that incorporate our traits;
- our ability to maintain our strategic collaborations and joint ventures and enter into new arrangements;
- market conditions for products, including competitive factors and the supply and pricing of competing products;
- compliance with laws and regulations that impact our business, and changes to such laws and regulations;
- our ability to license patent rights from third parties for development as potential traits;
- our ability to maintain, protect, and enhance our intellectual property;
- our future capital requirements and our ability to satisfy our capital needs;
- industry conditions and market conditions; and
- the use of the proceeds from this offering.

We caution you that the foregoing list may not contain all of the forward-looking statements made in this prospectus.

You should not rely upon forward-looking statements as predictions of future events. We have based the forward-looking statements contained in this prospectus primarily on our current expectations and projections about future events and trends that we believe may affect our business, financial condition, results of operations and prospects. The outcome of the events described in these forward-looking statements is subject to risks, uncertainties and other factors described in the section titled "Risk Factors" and elsewhere in this prospectus. Moreover, we operate in a very competitive and rapidly changing environment. New risks and uncertainties emerge from time to time and it is not possible for us to predict all risks and uncertainties that could have an impact on the forward-looking statements contained in this prospectus. We cannot assure you that the results, events and circumstances reflected in the forward-looking statements will be achieved or occur, and actual results, events or circumstances could differ materially from those described in the forward-looking statements.

The forward-looking statements made in this prospectus relate only to events as of the date on which the statements are made. We undertake no obligation to update any forward-looking statements made in this prospectus to reflect events or circumstances after the date of this prospectus or to reflect new information or the occurrence of unanticipated events, except as required by law. We may not actually achieve the plans, intentions or expectations disclosed in our forward-looking statements and you should not place undue reliance on our forward-looking statements. Our forward-looking statements do not reflect the potential impact of any future acquisitions, mergers, dispositions, joint ventures, or investments we may make.

USE OF PROCEEDS

We estimate that we will receive net proceeds from this offering of approximately \$ million, or approximately \$ million if the underwriters exercise their option in full to purchase additional shares of our common stock, based upon the assumed initial public offering price of \$ per share (the midpoint of the estimated offering price range set forth on the cover page of this prospectus), after deducting the underwriting discounts and commissions and expenses of this offering.

Each \$1.00 increase or decrease in the assumed initial public offering price of \$ per share would increase or decrease the net proceeds that we receive from this offering by approximately \$ million, assuming that the number of shares offered by us, as set forth on the cover page of this prospectus, remains the same and after deducting estimated underwriting discounts and commissions.

We will have broad discretion over the use of the net proceeds in this offering. As of the date of this prospectus, we cannot specify all of the particular uses for the net proceeds from this offering. We currently intend to use the net proceeds to us from this offering primarily for general corporate purposes, including working capital, capital expenditures, further development and commercialization of our products, and sales and marketing activities. We may also use a portion of the net proceeds to expand our business through investments in other complementary strategic joint ventures, products or technologies. We have no commitments with respect to any such investments at this time.

We intend to invest the net proceeds in short- and intermediate-term interest-bearing obligations, investment-grade instruments, certificates of deposit or guaranteed obligations of the U.S. government, pending their use as described above.

Some of the other principal purposes of this offering are to create a public market for our common stock and increase our visibility in the marketplace. A public market for our common stock will facilitate future access to public equity markets and enhance our ability to use our common stock as a means of attracting and retaining key employees and as consideration for acquisitions.

DIVIDEND POLICY

We have never declared or paid cash dividends on our capital stock. We currently intend to retain all available funds and any future earnings for use in the operation of our business and do not anticipate paying any cash dividends in the foreseeable future. Any decision to declare and pay cash dividends in the future will be made at the discretion of our board of directors and will depend on, among other things, our results of operations, cash requirements, financial condition, contractual restrictions including compliance with covenants under our debt agreements, and other factors that our board of directors may deem relevant. Certain of our current outstanding debt agreements prohibit us from paying cash dividends on our common stock.

CAPITALIZATION

The following table sets forth our cash and cash equivalents and capitalization as of June 30, 2014:

- on an actual basis;
- on a pro forma basis to give effect to (i) the automatic conversion of all outstanding shares of our preferred stock into an aggregate of 103,362,446 shares of common stock upon the closing of this offering, including the conversion of each share of our existing preferred stock (other than our Series D preferred stock) into one share of common stock and the conversion of all shares of our Series D preferred stock into 9,822,283 shares of common stock (or one share of common stock for each share of Series D preferred stock issued), and (ii) the effectiveness of our amended and restated certificate of incorporation immediately prior to the completion of this offering that, among other things, will increase our authorized number of shares of common stock; and
- on a pro forma as adjusted basis after giving effect to the application of the net proceeds from the sale of shares of common stock in this offering at an assumed public offering price of \$ (the midpoint of the estimated offering price range set forth on the cover page of this prospectus).

You should read this table in conjunction with "Management's Discussion and Analysis of Financial Condition and Results of Operations" and our consolidated financial statements and related notes included elsewhere in this prospectus.

	As of June 30, 2014					
	<u>Acti</u>		Pro Forma ands, except s share data	Pro Forma As <u>Adjusted(1)</u> hare and per)		
Cash and cash equivalents	\$ 2	5,675	\$ 25,6	75 \$		
Total indebtedness	1	4,272	14,2	72		
Redeemable convertible preferred stock, no par value: 10,533,770 shares authorized and 9,822,283 issued and outstanding, actual; no shares authorized, issued and						
outstanding, pro forma and pro forma as adjusted	3	0,878	-	_		
Convertible preferred stock, no par value: 94,586,346 shares authorized, 93,540,163 shares issued and outstanding, actual; no shares authorized, issued and outstanding, pro forma and pro forma as adjusted	4	8,783				
Stockholders' equity (deficit):						
Common stock: no par value, 140,000,000 shares authorized, 8,226,236 shares issued and outstanding, actual; par value per share: \$0.001, shares authorized, 111,588,682 shares issued and outstanding, pro forma; par value per share: \$0.001, shares authorized, shares issued and outstanding, pro forma as						
adjusted		_	-			
Undesignated preferred stock, \$0.001 par value per share: no shares authorized, issued and outstanding, actual and pro forma; shares authorized, no shares issued and outstanding, pro forma as adjusted						
Additional paid-in capital	3	2,010	111,6	71		
Accumulated deficit	(10-	4,918)	(104,9	18)		
Total stockholders' (deficit) equity	(7	2,908)	6,7	53		
Total capitalization	\$2	1,025	\$ 21,0	25 \$		

(1) Each \$1.00 increase or decrease in the assumed initial public offering price of \$ per share, which is the midpoint of the estimated offering price range set forth on the cover page of this prospectus, would increase or decrease, as applicable, the amount of additional paid-in capital, total stockholders' equity and total capitalization by approximately \$ million, assuming the number of shares offered by us, as set forth on the cover of this prospectus, remains the same, and after deducting the estimated underwriting discounts and commissions payable by us.

DILUTION

If you invest in our common stock, your interest will be diluted to the extent of the difference between the public offering price per share of our common stock and the pro forma as adjusted net tangible book value per share of our common stock after this offering. Our pro forma net tangible book value as of June 30, 2014 was \$6.8 million, or \$ per share of common stock. Pro forma net tangible book value per share represents total tangible assets less total liabilities, divided by the number of shares of common stock outstanding. After giving effect to our sale of our common stock in this offering at the initial public offering price of \$ per share, and after deducting underwriting discounts and commissions and our estimated offering expenses, our pro forma as adjusted net tangible book value as of June 30, 2014 would have been \$, or \$ per share. This represents an immediate increase in net tangible book value of \$ per share to our existing stockholders and an immediate dilution of \$ per share to new investors purchasing shares of common stock in this offering. The following table illustrates this dilution on a per share basis:

Initial public offering price per share	\$
Pro forma net tangible book value per share as of June 30, 2014	\$
Increase in net tangible book value per share attributable to new investors purchasing	
shares in this offering	
Pro forma net tangible book value per share after giving effect to this offering	
Dilution per share to new investors in this offering	\$
	_

Each \$1.00 increase or decrease in the assumed initial public offering price of \$ per share, which is the midpoint of the estimated offering price range set forth on the cover page of this prospectus, would increase or decrease, as applicable, our proforma as adjusted net tangible book value per share to new investors by \$, and would increase or decrease, as applicable, dilution per share to new investors in this offering by \$, assuming that the number of shares offered by us, as set forth on the cover page of this prospectus, remains the same and after deducting estimated underwriting discounts and commissions. In addition, to the extent any outstanding options or warrants are exercised, new investors would experience further dilution. If the underwriters exercise their option to purchase additional shares in full, the proforma as adjusted net tangible book value per share to new investors in this offering would be \$ per share.

The following table presents on a pro forma basis, as of June 30, 2014, the differences between the existing stockholders and new investors with respect to the number of shares of common stock purchased from us, the total consideration paid to us and the average price per share paid or to be paid to us at an assumed initial public offering price of \$ per share, which is the midpoint of the estimated offering price range set forth on the cover page of this prospectus, before deducting estimated underwriting discounts and commissions:

	Shares Pu	es Purchased Total		deration	Average Price
	Number	Percent	Percent Amount		Per Share
Existing stockholders		%	%\$		6\$
New investors					
Total		100.0%	\$	100.0%	6

Each \$1.00 increase or decrease in the assumed initial public offering price of \$ forth on the cover page of this

per share, which is the midpoint of the estimating offering price range set

prospectus, would increase or decrease, as applicable, the total consideration paid by new investors and total consideration paid by all stockholders by approximately million, assuming that the number of shares offered by us, as set forth on the cover page of this prospectus, remains the same and after deducting estimated underwriting discounts and commissions.

Except as otherwise indicated, the above discussion and tables assume no exercise of the underwriters' option to purchase additional shares. If the underwriters exercise their option to purchase additional shares in full, the total consideration paid by new investors and total consideration paid by all stockholders would (decrease) increase by approximately \$ and \$ per share, respectively, and the dilution in pro forma as adjusted net tangible book value per share to new investors in this offering would be \$ per share. Following such exercise, our existing stockholders would own % and our new investors would own % of the total number of shares of our common stock outstanding upon the closing of this offering.

SELECTED CONSOLIDATED FINANCIAL DATA

The following selected consolidated statements of operations data for the years ended December 31, 2012 and 2013 and the consolidated balance sheet data as of December 31, 2012 and 2013 are derived from our audited consolidated financial statements included elsewhere in this prospectus, and should be read together with our consolidated financial statements and "Management's Discussion and Analysis of Financial Condition and Results of Operations" contained elsewhere in this prospectus. The selected consolidated statements of operations data for the six months ended June 30, 2013 and 2014 and the consolidated balance sheet data as of June 30, 2014 are derived from our unaudited consolidated financial statements included elsewhere in this prospectus. Our unaudited interim financial consolidated financial statements were prepared on a basis consistent with our audited consolidated financial statements and have included, in our opinion, all adjustments, consisting only of normal recurring adjustments that we consider necessary for a fair presentation of the financial information set forth in those statements.

	Year Ended December 31,			Six Months En	d June 30,			
	_	2012	_	2013	_	2013	_	2014
D		(in th	ousa	inds, except share	and	l per share amo	oun	is)
Revenues: Product	\$	1 217	¢	1 100	¢	847	\$	199
License	Э	1,317 2,526	Ф	1,102 1,625	Э	847 311	Ф	371
Contract research and government grants		3,167		3,751		1,496		2,112
Total revenues		<u> </u>	_		_		_	<u> </u>
		7,010		6,478		2,654		2,682
Operating expenses:		909		673		494		107
Cost of product revenues(1)								137
Research and development(1)		7,948		8,404		3,794		4,258
Selling, general, and administrative(1)		8,283		7,967		4,020	_	5,867
Total operating expenses		17,140		17,044		8,308		10,262
Loss from operations		(10,130)		(10,566)		(5,654)		(7,580)
Interest expense		(186)		(626)		(209)		(783)
Other income, net		8	_	5		5		200
Loss before income taxes and equity in loss of unconsolidated entity		(10,308)		(11,187)		(5,858)		(8,163)
Income tax provision		(213)		(167)		(84)		(192)
Equity in loss of unconsolidated entity		(1,849)		(1,841)		(658)	_	(932)
Net loss		(12,370)		(13,195)		(6,600)	_	(9,287)
Accretion of redeemable convertible preferred stock to redemption value				_				(518)
Net loss attributable to common stockholders	\$	(12,370)	\$	(13,195)	\$	(6,600)	\$	(9,805)
Net loss per share attributable to common stockholders, basic and			_		_		-	
diluted(2)	\$	(1.51)	\$	(1.61)	\$	(0.80)	\$	(1.19)
Weighted-average number of shares used in per share calculations, basic and diluted(2)		8,181,273		8,213,544		8,201,206		8,226,236
	_	0,101,275	_	0,213,344	_	0,201,200	_	0,220,230
Pro forma net loss per share attributable to common stockholders, basic and diluted(2)			\$	(0.13)			\$	
Weighted-average number of shares used in pro formaper share								
calculations, basic and diluted(2)				101,753,707				

(1) Includes stock-based compensation expense as follows:

	 Year I Decem			_		lonth ded e 30,	s
	 2012 2013			2	2013	2014	
			(in thous	ands)		
Research and development	\$ 345	\$	414	\$	266	\$	102
Selling, general, and administrative	904		864		467		297
Total stock-based compensation	\$ 1,249	\$	1,278	\$	733	\$	399

(2) See Note 13 of the notes to our consolidated financial statements for a description of how we compute net loss per share attributable to common stockholders, basic and diluted, and pro forma net loss per share attributable to common stockholders, basic and diluted.

	As of December 31,			r 31,	As of June 30,		
		2012		2013 thousands)		2014	
Consolidated Balance Sheet Data:							
Cash and cash equivalents	\$	5,350	\$	2,835	\$	25,675	
Working capital (deficit)		4,525		(4,977)		18,161	
Total assets		13,359		9,542		32,847	
Total indebtedness		8,000		14,492		14,272	
Redeemable convertible preferred stock		_				30,878	
Convertible preferred stock(1)		_		—		48,783	
Additional paid-in capital		76,752		78,334		32,010	
Accumulated deficit		(82,436)		(95,631)		(104,918)	
Total stockholder's deficit		(5,684)		17,297		(72,908)	

(1) The carrying value of \$48.8 million related to the convertible preferred stock as of December 31, 2012 and 2013 was included as a component of additional paid-in capital.

MANAGEMENT'S DISCUSSION AND ANALYSIS OF FINANCIAL CONDITION AND RESULTS OF OPERATIONS

The following discussion and analysis of our financial condition and results of operations should be read in conjunction with our consolidated financial statements and the related notes to those statements included elsewhere in this prospectus. In addition to historical financial information, the following discussion and analysis contains forward-looking statements that involve risks, uncertainties and assumptions. Our actual results and timing of selected events may differ materially from those anticipated in these forward-looking statements as a result of many factors, including those discussed under "Risk Factors" and elsewhere in this prospectus.

Overview

We are a leading independent agricultural biotechnology trait development company with an extensive and diversified portfolio of late-stage crop productivity and product quality traits addressing multiple crops that supply the global food and feed markets. Our traits are focused on high-value enhancements that increase crop yields by enabling plants to more efficiently manage environmental and nutrient stresses, and that enhance the quality and value of agricultural products. Our traits increase value not only for farmers, but also for users of agricultural products. Our target market is a portion of the \$2.6 trillion annual farm revenue from agricultural crops. Our goal is to increase the value of this market significantly by increasing yields, and to capture a portion of the increased value. There currently are more than 50 products in development incorporating our traits and there are 13 in advanced stages of development or on the market.

Our crop productivity traits are being utilized by our commercial partners to develop higher yielding seeds for the most widely grown global crops, including wheat, rice, soybean, corn, and sugarcane, as well as for other crops such as cotton, canola, sorghum, turf, and trees. Our business model positions us at the nexus of basic research and commercial product development, as we apply our strong product development and regulatory capabilities to collaborate with, and leverage the skills and investments of, upstream basic research institutions and downstream commercial partners. We believe our approach significantly reduces risk and capital requirements, while simplifying and expediting the product development process. We also believe that our collaboration strategy leverages our internal capabilities, enabling us to capture much higher value than would otherwise be the case, and enabling our commercial partners to develop and commercialize products more cost-effectively.

We were incorporated in 2002 to pursue agricultural-based biotechnology business opportunities that improve the environment and human health, and in 2004, we entered into our first collaboration agreement with a potential commercial partner. In 2009, we completed the U.S. Food and Drug Administration, or FDA, regulatory process for our Sonova brand gamma linolenic acid safflower oil, called Sonova 400 GLA safflower oil, just six years after we first began developing the trait under a research and commercial agreement with Abbott. We introduced this product commercially in late 2010, and in 2014, we introduced Sonova Ultra GLA safflower oil, a more concentrated version of our Sonova 400 GLA safflower oil. We refer to these products as our Sonova products.

We have formed strategic partnerships and developed strong relationships with global agricultural leaders for development and commercialization of our traits in major crops and consumer products. Our collaborators include subsidiaries or affiliates of Limagrain (Vilmorin & Cie), Mahyco (Maharashtra Hybrid Seeds Company Limited), DuPont Pioneer (E.I. du Pont de Nemours and Company), Advanta Seeds, SES Vanderhave, Genective (a joint venture between Limagrain and KWS SAAT), Scotts, U.S. Sugar, Abbott, Ardent Mills, Bioceres, and others. Additionally, in order to increase our participation in the value of two major crops, wheat and soybean, we have formed two joint ventures. Limagrain Cereal Seeds LLC is our joint venture with Limagrain for the development and commercialization of wheat products for North America. Verdeca LLC is our joint venture with



Bioceres for the development and deregulation of soybean traits globally. We intend to enter into future collaboration agreements and joint ventures depending on our assessment of which structure provides the best ratio of risk to investment return.

The process of developing and commercializing innovative traits and seed products requires significant time and investment. Our business model focuses on creating value by leveraging collaborator investments and capabilities upstream in basic research, and downstream in product development and commercialization. We bridge the gap between basic research and commercial development, reducing risk and adding value as a result. We reduce risk and avoid most of the costs associated with basic research by acquiring trait technologies that have already achieved proof of concept through basic research carried out elsewhere. We further develop these technologies by optimizing function and validating performance through intensive field trial testing in multiple crops. We then form collaborations with major seed and consumer product companies that develop and commercialize products incorporating our traits. As a result of our expertise and this additional development work, we are positioned to capture significantly greater payments in our downstream license and collaboration agreements than we believe is otherwise typical in our industry.

In certain instances, we will also work to complete the regulatory process to support the commercial launch of products containing our traits. We do this in order to obtain a greater share of the economics of the commercial product. We intend to pace our regulatory investments so that we only make such investments after the performance risk for the seed trait has been significantly reduced through extensive field testing. We may pursue regulatory investments if we believe that they will result in a highly positive rate of return due to increased payments from our commercial partners or joint ventures.

Our commercial strategy aims to balance our near-term revenue goals with long-term value capture. Our trait license agreements with our commercial partners contain two main types of financial components:

- A set of pre-commercialization payments from our commercial partners that are linked to their pursuit of technical and regulatory milestones under a well-defined diligence plan. The pre-commercialization payments typically include upfront and annual license fees, as well as multiple payments for key technical and development milestones such as demonstration of greenhouse efficacy, demonstration of field efficacy, regulatory submission, regulatory approval, and commercial launch. Under most of our license agreements, failure of our commercial partners to adhere to the diligence plan may result in a reduction, or elimination, of their license rights. The combination of diligence requirements and milestone payments motivates our commercial partners to develop and commercialize products containing our traits, while providing us with revenue to fund our development programs.
- Once a product containing one or more of our traits is commercialized, we are entitled to receive a portion of the revenue that it generates for our commercial partner. For seeds incorporating valuable traits, farmers typically pay either a premium for the seed or a trait fee. This premium or trait fee represents the additional value generated for our commercial partner by our trait(s), and we receive a percentage of this additional value. Typically, our share of this value ranges from 15 to 20%, and it can increase to a range of 37 to 50% under certain agreements if we elect to co-invest in product development and deregulation. We expect that our participation in joint ventures will provide us with an opportunity to recognize additional value from our traits.

While we seek patent protection on our technologies and traits, we have structured our commercial agreements so that we receive our percentage of additional commercial value whether or not patent protection is in effect at any particular time or place. Nearly all of our agreements provide that access to our traits, and our right to receive a share of commercial value, continue for a set

number of years after products containing our traits are commercialized. While the exclusive rights afforded by patents may enable our commercial partners to realize greater commercial value attributable to our traits, our right to receive a portion of that increased commercial value is not dependent on the existence of patent rights in a particular geography.

Most of our agreements include the grant of exclusive rights to a particular trait for use in a particular crop within a defined geography. To date, we have not granted exclusive rights to all of our traits for use in a particular crop to a single partner and, likewise, we have not granted exclusive rights to utilize a particular trait in all crops to a single partner. Our approach to selecting commercial partners involves careful consideration of their market channels and capabilities to ensure that they are well matched to the trait, crop, and geography that form the foundation of our commercial relationship.

The process of discovering, developing, and commercializing a seed trait through either genetic modification or advanced breeding involves multiple phases and takes an average of 13 years from discovery to commercialization. The length of the process may vary depending on both the complexity of the trait and the type of crop involved. This long product development cycle is in large part attributable to the limitations of natural growing seasons and the impact of this on the time it takes to breed commercial seed products. For genetically modified, or GM, seeds, there is also a rigorous and lengthy regulatory process that operates in parallel to the later stages of the seed breeding process.

Since our inception, we have devoted substantially all of our efforts to research and development activities, including the discovery, development, and testing of our traits and products in development incorporating our traits. To date, we have not generated revenues from sales of commercial products, other than limited revenues from our Sonova products, and we do not anticipate generating any revenues from commercial product sales other than from sales of our Sonova products for at least the next three to five years. We do receive revenues from fees associated with the licensing of our traits to commercial partners. Our long-term business plan and growth strategy is based in part on our expectation that revenues from products that incorporate our traits will comprise a significant portion of our future revenues.

We have never been profitable and had an accumulated deficit of \$104.9 million as of June 30, 2014. We incurred net losses of \$12.4 million and \$13.2 million for the years ended December 31, 2012 and 2013, respectively, and \$6.6 million and \$9.3 million for the six months ended June 30, 2013 and 2014, respectively. We expect to incur substantial costs and expenses before we obtain any revenues from the sale of seeds incorporating our traits. As a result, our losses in future periods could become even more significant, and we will need substantial additional funding to support our operating activities.

Components of Our Statements of Operations Data

Revenues

We derive our revenues from product revenues, licensing agreements, contract research agreements and government grants.

Product Revenues

Our product revenues to date have consisted solely of sales of our Sonova products. We generally recognize revenue from product sales upon delivery to our third-party distributors or customers. Our revenues will fluctuate depending on the timing of orders from our customers and distributors. Because some of our large customers and distributors order in bulk only one or two times a year, our product revenues may fluctuate significantly from period to period.

Product revenues accounted for 19%, 17%, 32%, and 7% of our total revenues for the years ended December 31, 2012 and 2013 and the six months ended June 30, 2013 and 2014, respectively.

License Revenues

Our license revenues consist of up-front, nonrefundable license fees, annual license fees, and subsequent milestone payments that we receive under our research and license agreements. We generally recognize nonrefundable up-front license fees and guaranteed, time-based payments as revenue proportionally over the expected development period. We recognize annual license fees proportionally over the related term subject to cancellation provisions.

We recognize milestone payments as revenue when the related performance criteria are achieved. Milestones typically consist of significant stages of development for our traits in a potential commercial product, such as achievement of specific technological targets, completion of field trials, filing with regulatory agencies, completion of the regulatory process, and commercial launch of a product containing our traits. Given the seasonality of agriculture and time required to progress from one milestone to the next, achievement of milestones is inherently uneven, and our license revenues are likely to fluctuate significantly from period to period.

License revenues accounted for 36%, 25%, 12%, and 14% of our total revenues for the years ended December 31, 2012 and 2013 and the six months ended June 30, 2013 and 2014, respectively.

Contract Research and Government Grant Revenues

Contract research revenues consist of amounts earned from performing contracted research primarily related to breeding programs or the genetic engineering of plants for third parties. We generally recognize revenue as these services are provided. In addition, we are entitled to receive a portion of the revenues generated from sales of products that incorporate our seed traits. Products expected to result from such contract research are in various stages of the product development cycle and we do not expect to generate any revenues from the sale of any such products for at least the next three to five years.

We receive payments from government entities in the form of government grants. Government grant revenues are recognized as eligible research and development expenses are incurred. Our obligation with respect to these agreements is to perform the research on a best-efforts basis.

Contract research and government grant revenues comprise a significant portion of our total revenues, accounting for 45%, 58%, 56%, and 79% of our total revenues for the years ended December 31, 2012 and 2013 and the six months ended June 30, 2013 and 2014, respectively.

Operating Expenses

Cost of Product Revenues

Cost of product revenues relates to sale of our Sonova products and consists of in-licensing and royalty fees as well as the cost of raw materials, including inventory and third-party services costs related to procuring, processing, formulating, packaging, and shipping our Sonova products.

Research and Development Expenses

Research and development expenses consist of costs incurred in the discovery, development, and testing of our products and products in development incorporating our traits. These expenses consist primarily of employee salaries and benefits, fees paid to subcontracted research providers, fees associated with inlicensing technology, land leased for field trials, chemicals and supplies, and other external expenses. These costs are expensed as incurred. Additionally, we are required from time to

time to make certain milestone payments in connection with the development of technologies in-licensed from third parties. We expense these milestone payments at the time the milestone is achieved and deemed payable. We expect our research and development expenses to increase on an absolute dollar basis for the foreseeable future, although our research and development expenses may increase significantly if we choose to accelerate certain research and development programs or if we elect to take a greater role in the regulatory and commercialization process with respect to one or more of our seed traits or products in development incorporating our seed traits. Our research and development expenses may also fluctuate from period to period as a result of the timing of various research and development projects.

Selling, General, and Administrative Expenses

Selling, general, and administrative expenses consist primarily of employee costs, professional service fees, and overhead costs. In addition, in the first half of 2014, we also incurred costs of \$2.1 million paid to an advisor related to our financing efforts that ultimately resulted in the issuance of our Series D preferred stock. Notwithstanding these costs of \$2.1 million, we expect our selling, general, and administrative expenses to increase substantially for the foreseeable future as we begin to operate as a public company after the completion of this offering, although our selling, general, and administrative expenses may fluctuate from period to period.

Interest Expense

Interest expense consists of interest costs related to our outstanding borrowings of promissory notes and convertible promissory notes payable to related and non-related parties.

Other Income, Net

Other income, net, consists of changes in the fair value of our derivative liabilities related to our convertible promissory notes, gains or losses from the sale or retirement of property and equipment and interest income on our cash and cash equivalents.

Equity in Loss of Unconsolidated Entity

We use the equity method to account for our investment in Limagrain Cereal Seeds LLC, or LCS, a joint venture we formed with an affiliate of Limagrain and in which we hold a 35% interest. We account for LCS as an unconsolidated entity, as we exercise significant influence but do not have a controlling interest.

Income Tax Provision

Our income tax provision has not been historically significant, as we have incurred losses since our inception. As of December 31, 2013, we had federal and state net operating loss carryforwards of \$77.6 million and \$72.0 million, respectively, for which we have provided a full valuation allowance, as it is more likely that we will not realize the benefit of such net operating losses. The federal net operating loss carryforwards expire at various dates beginning in 2020 and the state net operating loss carryforwards expire at various dates beginning in 2014.

Results of Operations

Comparison of the Six Months Ended June 30, 2013 and 2014

	2013	ths Ended <u>e 30,</u> <u>2014</u> usands)
Revenues:	(in tho	usanus)
Product	\$ 847	\$ 199
License	311	371
Contract research and government grants	1,496	2,112
Total revenues	2,654	2,682
Operating expenses:		
Cost of product revenue	494	137
Research and development	3,794	4,258
Selling, general and administrative	4,020	5,867
Total operating expenses	8,308	10,262
Loss from operations	(5,654)	(7,580)
Interest expense	(209)	(783)
Other income, net	5	200
Loss before income taxes and equity in loss of unconsolidated entity	(5,858)	(8,163)
Income tax provision	(84)	(192)
Equity in loss of unconsolidated entity	(658)	(932)
Net loss	(6,600)	(9,287)
Accretion of redeemable convertible preferred stock to redemption value		(518)
Net loss attributable to common stockholders	\$ (6,600)	\$ (9,805)

Revenues

Our product revenues decreased by \$0.6 million, or 77%, in the six months ended June 30, 2014 compared to the six months ended June 30, 2013. The decrease in product revenues was primarily due to the timing of large orders, as there were no bulk orders for our Sonova products from distributors during the first half of 2014. The timing for bulk orders fluctuates greatly as customers tend to order large quantities on an infrequent basis.

Our license revenues increased by \$60,000, or 19%, in the six months ended June 30, 2014 compared to the six months ended June 30, 2013. The increase in license revenues was primarily attributable to the timing of recognition of deferred upfront license fees.

Our contract research and government grant revenues increased by \$0.6 million, or 41%, in the six months ended June 30, 2014 compared to the six months ended June 30, 2013. The increase was primarily driven by increased revenues associated with new grants obtained in the second half of 2013 and recognized as revenue in 2014, as well as increased activity under existing grants.

Revenues from Mahyco accounted for 14% and 18% of our total revenues for the six months ended June 30, 2013 and 2014, respectively. Revenues from the U.S. Agency for International Development, or USAID, accounted for 18% and 41% of our total revenues for the six months ended June 30, 2013 and 2014, respectively. Revenues from the National Institutes of Health, or NIH,

accounted for 3% and 14% of our total revenues for the six months ended June 30, 2013 and 2014, respectively.

Cost of Product Revenues

Cost of product revenues decreased by \$0.4 million, or 72%, in the six months ended June 30, 2014 compared to the six months ended June 30, 2013 consistent with the decrease in product revenues.

Research and Development

Research and development expenses increased by \$0.5 million, or 12%, in the six months ended June 30, 2014 compared to the six months ended June 30, 2013. The increase was primarily driven by increased subcontracted services under various new and existing grants.

Selling, General, and Administrative

Selling, general, and administrative expenses increased \$1.8 million, or 46%, in the six months ended June 30, 2014 compared to the six months ended June 30, 2013. The increase was due to costs of \$2.1 million paid to an advisor upon the closing of our Series D preferred stock financing partially offset by a decline in stock-based compensation expense as some previously granted options became fully vested and as no new options were granted in 2013 or the first half of 2014.

Interest Expense

Interest expense was \$0.8 million for the six months ended June 30, 2014, an increase of \$0.6 million compared to \$0.2 million for the six months ended June 30, 2013. The increase was primarily due to interest expense related to debt we issued to fund our operations, including our issuance of \$3.6 million of promissory notes and \$5.0 million of convertible promissory notes in the second half of 2013.

Other Income, Net

Other income, net for the six months ended June 30, 2014, primarily consisted of the \$0.2 million decrease in fair value of the derivative liabilities related to our convertible promissory notes that we entered into in the second half of 2013.

Accretion of Redeemable Convertible Preferred Stock to Redemption Value

Accretion of redeemable convertible preferred stock to redemption value was \$0.5 million for the six months ended June 30, 2014 as a result of our issuance of Series D preferred stock in the first half of 2014.



Comparison of the Years Ended December 31, 2012 and 2013

	_	Year E Decemt 2012 (in thou	per 31, 2013
Revenues:			
Product	\$	1,317	\$ 1,102
License		2,526	1,625
Contract research and government grants		3,167	3,751
Total revenues		7,010	6,478
Operating expenses:			
Cost of product revenues		909	673
Research and development		7,948	8,404
Selling, general and administrative		8,283	7,967
Total operating expenses		17,140	17,044
Loss from operations		(10,130)	(10,566)
Interest expense		(186)	(626)
Other income, net		8	5
Loss before income taxes		(10,308)	(11,187)
Income tax provision		(213)	(167)
Equity in loss of unconsolidated entity		(1,849)	(1,841)
Net loss	\$	(12,370)	\$ (13,195)

Revenues

Our product revenues decreased by \$0.2 million, or 16%, in 2013 compared to 2012. The decrease in product revenues was primarily attributable to one of our largest distributors placing a significant order for our Sonova products at the end of 2012, as its exclusive distributor agreement expired at the end of 2012.

Our license revenues decreased by \$0.9 million, or 36%, in 2013 compared to 2012. The decrease in license revenues was primarily attributable to two contractual milestones that were achieved in 2012 as compared to just one contractual milestone that was achieved in 2013.

Our contract research and government grant revenues increased by \$0.6 million, or 18%, in 2013 compared to 2012. The increase was primarily driven by an increase in the number and amount of government grants we obtained in 2013, as well as increased research and development activity under existing grants.

Revenues from Mahyco accounted for 34% and 23% of our total revenues in 2012 and 2013, respectively. Revenues from USAID accounted for 11% and 26% of our total revenues in 2012 and 2013, respectively.

Cost of Product Revenues

Cost of product revenues decreased by \$0.2 million, or 26%, in 2013 compared to 2012. The decrease in cost of product revenues at a higher rate than the decrease in product revenues was attributable to the expiration of an exclusive distributorship agreement at the end of 2012, which had a lower pricing structure due to the high volume of expected sales under the agreement.

Research and Development

Research and development expenses increased by \$0.5 million, or 6%, in 2013 compared to 2012. The increase was primarily driven by an increase in subcontracted services in support of government grants, as well as additional field trials conducted during 2013.

Selling, General, and Administrative

Selling, general, and administrative expenses decreased by \$0.3 million, or 4%, in 2013 compared to 2012. The decrease was primarily due to decreased expenditures for outside consulting services in 2013.

Interest Expense

Interest expense increased to \$0.6 million in 2013 compared to \$0.2 million in 2012 due to our issuance of \$3.6 million of promissory notes and \$5.0 million of convertible promissory notes in the second half of 2013.

Seasonality

We and our commercial partners operate in different geographies around the world and conduct field trials that are used for data generation, which must be conducted during the appropriate growing seasons of particular crops and markets. Often, there is only one crop-growing season per year for certain crops and markets. Similarly, climate conditions, and other variables on which sales of our products are dependent, may vary from season to season and year to year. In particular, weather conditions, including natural disasters such as heavy rains, hurricanes, hail, floods, tornadoes, freezing conditions, drought or fire, may affect the timing and outcome of field trials, which may delay milestone payments and the commercialization of products incorporating our seed traits. In the future, sales of commercial products that incorporate our seed traits will vary based on crop growing seasons and weather patterns in particular regions.

The level of seasonality in our business overall is difficult to evaluate at this time due to our relatively early stage of development, our relatively limited number of commercialized products, our expansion into new geographical markets and our introduction of new products and traits.

Liquidity and Capital Resources

Since our inception, we have funded our operations primarily with the net proceeds from private placements of equity and debt, and to a lesser extent, with payments that we have received under license agreements, from government grants, and from the sale of our Sonova products. As of June 30, 2014, we had cash and cash equivalents of \$25.7 million. Our principal uses of cash are to fund our operations. We believe that our existing cash and cash equivalents will be sufficient to meet our anticipated cash requirements for at least the next 12 months.

We currently anticipate that we will seek to fund our operations through additional public or private equity or debt financings. We may also consider entering into additional partner arrangements or pursuing additional government grants. Our sale of additional equity would result in additional dilution to our stockholders. Our incurrence of additional debt would result in debt service obligations and the instruments governing our debt could provide for operating and financing covenants that would restrict our operations. If we are not able to secure adequate additional funding, we may be forced to reduce our spending, extend payment terms with our suppliers, liquidate assets, or suspend or curtail planned development programs. Any of these actions could harm our business, results of operations, and financial condition.

Term Note, Related Party

In July 2012, we entered into a 36-month unsecured term note with Moral Compass Corporation, our controlling stockholder, in the amount of \$8.0 million. The interest rate on the loan was prime plus 2%, with interest paid monthly in arrears, and the principal was due in full at maturity in July 2015. In November 2014, we amended this note to change the maturity date to the first to occur of (i) April 1, 2016, (ii) the date of an event of default, or (iii) a date designated by Moral Compass Corporation no earlier than the 20th day following our completion of an equity financing with gross proceeds to us of at least \$50.0 million. In addition, the interest rate on the term loan remains at prime plus 2% through December 31, 2014, after which the rate will increase to 11% per annum until maturity.

Promissory Notes

We entered into promissory notes in August 2013 and November 2013 in the amounts of \$2.0 million and \$1.1 million, respectively. The interest rate on the notes is fixed at 10% with principal and interest due in 36 equal monthly installments over the course of the three-year terms. Monthly principal and interest on the \$2.0 million note is \$65,000 and the three-year term ends in August 2016. Monthly principal and interest on the \$1.1 million note is \$35,000 and the three-year term ends in November 2016.

Convertible Promissory Notes

In September 2013, we entered into a note and warrant purchase agreement in the amount of \$5.0 million with an affiliate of Mahyco, one of our commercial partners with which we have several research and license agreements. We issued a convertible promissory note under this agreement in exchange for \$500,000 in September 2013 and issued a second convertible promissory note in exchange for \$4.5 million in December 2013. The interest rate on the notes is prime plus 2%, compounded monthly over the course of the five-year terms ending in September and December 2018, respectively. At any time during the term, Mahyco may convert all or part of the aggregate outstanding balance of the notes (including principal and accrued but unpaid interest) into shares of our common stock at \$4.13 per share. Mahyco has the right, at its option, to place another \$5.0 million of convertible debt with us during the five-year term. Mahyco, at its option, may offset future fee payments to us due under any license agreements or contract research and development agreements with us against the outstanding balance of the note, including principal and accrued but unpaid interest. With the exception of such offset payments, no principal or interest is due until the end of the term. Under this note and warrant purchase agreement, we also issued Mahyco warrants to purchase 302,665 shares of our common stock at an exercise price of \$4.13 per share. The warrants were issued in December 2013, vested immediately, and remain exercisable throughout the five-year term.

Cash Flows

The following table summarizes our cash flows for the periods indicated (in thousands):

	 Year Ended December 31,				Six Months Ended June 30,		
	2012	_	2013	_	2013		2014
Net cash provided by (used in):							
Operating activities	\$ (9,588)	\$	(9,745)	\$	(4,136)	\$	(8,423)
Investing activities	(285)		(600)		(585)		(948)
Financing activities	8,004		7,830		7		32,211
Net (decrease) increase in cash and cash equivalents	\$ (1,869)	\$	(2,515)	\$	(4,714)	\$	22,840

Cash Flows from Operating Activities

Cash used in operating activities for the six months ended June 30, 2014 was \$8.4 million. Our net loss of \$9.3 million and decrease in net operating assets of \$0.9 million were partly offset by non-cash charges of \$0.9 million for equity in loss of unconsolidated entity, \$0.4 million for stock-based compensation, \$0.1 million for accretion of debt discount and change in the fair value of derivative liabilities and \$0.2 million for depreciation and amortization, as well as \$0.1 million for common stock warrants issued for services.

Cash used in operating activities for the six months ended June 30, 2013 was \$4.1 million. Our net loss of \$6.6 million was offset in part by an increase in net operating assets of \$0.9 million as well as non-cash charges of \$0.7 million for equity in loss of unconsolidated entity, \$0.7 million for stock-based compensation, and \$0.2 million for depreciation and amortization.

Cash used in operating activities for the year ended December 31, 2013 was \$9.7 million. Our net loss of \$13.2 million and decrease in net operating assets of \$0.1 million were partly offset by non-cash charges of \$1.8 million for equity in loss of unconsolidated entity, \$1.3 million for stock-based compensation, and \$0.4 million for depreciation and amortization.

Cash used in operating activities for the year ended December 31, 2012 was \$9.6 million. Our net loss of \$12.4 million and decrease in net operating assets of \$0.7 million were offset in part by non-cash charges of \$1.8 million for equity in loss of unconsolidated entity, \$1.2 million for stock-based compensation, and \$0.4 million for depreciation and amortization.

Cash Flows from Investing Activities

Cash used in investing activities for the six months ended June 30, 2014 of \$0.9 million consisted primarily of our investment in Bioceres in accordance with our agreements concerning Verdeca.

Cash used in investing activities for the six months ended June 30, 2013 of \$0.6 million consisted of our \$0.5 million investment in Bioceres and \$0.1 million in purchases of property and equipment.

Cash used in investing activities for the year ended December 31, 2013 of \$0.6 million consisted of our \$0.5 million investment in Bioceres and \$0.1 million in purchases of property and equipment.

Cash used in investing activities for the year ended December 31, 2012 of \$0.3 million related to the purchase of property and equipment.

Cash Flows from Financing Activities

Cash from financing activities for the six months ended June 30, 2014 of \$32.2 million was related to the \$32.8 million of net proceeds from our issuance of Series D preferred stock in the first half of 2014 and offset by \$0.6 million of payments on notes payable and capital lease arrangements.

Cash from financing activities for the six months ended June 30, 2013 of \$7,000 was related to proceeds from our issuance of common stock upon the exercise of stock options by employees.

Cash from financing activities for the year ended December 31, 2013 of \$7.8 million was primarily related to the proceeds from our issuance of notes payable, promissory notes, and convertible promissory notes and related common stock warrants issued to Mahyco of \$8.6 million and offset by \$0.7 million of our payments on notes payable and convertible promissory notes.

Cash from financing activities for the year ended December 31, 2012 of \$8.0 million consists of proceeds from our issuance of a note to a related party.



Contractual Obligations and Other Commitments

Our future contractual obligations at December 31, 2013 were as follows (in thousands):

	Payments Due by Period(2)(3)									
	Less than 1 year 1 to 3 Years				3 t	o 5 Years	More than 5 years			Total
Non-cancelable operating leases	\$	859	\$	527	\$	94	\$	_	\$	1,480
Capital lease		74		_		_		—		74
Notes payable due to a related party(1)				8,655				—		8,655
Promissory notes payable(1)		1,195		2,100		—		—		3,295
Convertible promissory notes payable(1)		262		867		5,312		—		6,441
License fees		25		—		—		—		25
Total contractual obligations	\$	2,415	\$	12,149	\$	5,406	\$		\$	19,970

- (1) Amounts include scheduled interest on our outstanding borrowings.
- (2) Does not include any amounts related to contract research or other agreements with unrelated parties that require us to pay certain funding commitments, as these agreements are cancelable by us.
- (3) Does not include any payments we may have to make under the contingent liability related to the Anawah acquisition, as the amount and timing of the ultimate payments are unknown. Please see Note 2 of the notes to our consolidated financial statements included elsewhere in this prospectus for more information.

We are obligated to make future payments to related and unrelated parties under in-license agreements, including certain license fees, royalties, and milestone fees. In addition, certain royalty payments ranging from the low single digits to mid-teens are payable on net revenue amounts as defined in the in-licensing agreements. Milestone payments under these agreements may also be payable upon the successful development or implementation of various technologies. The amount and timing of these payments are uncertain and have been excluded from the above table.

Off-Balance Sheet Arrangements

Since our inception, we have not engaged in any off-balance sheet arrangements, including the use of structured finance, special purpose entities, or variable interest entities.

Critical Accounting Polices and Estimates

Our management's discussion and analysis of our financial condition and results of operations is based on our financial statements, which have been prepared in accordance with generally accepted accounting principles in the United States, or U.S. GAAP. The preparation of these financial statements requires us to make estimates and assumptions that affect the reported amounts of assets and liabilities and the disclosure of contingent assets and liabilities at the date of the financial statements, as well as the reported revenue generated and expenses incurred during the reporting periods. Our estimates are based on our historical experience and on various other factors that we believe are reasonable under the circumstances, the results of which form the basis for making judgments about the carrying value of assets and liabilities that are not readily apparent from other sources. Actual results may differ from these estimates under different assumptions or conditions. We believe that the accounting policies discussed below are critical to understanding our historical and future performance, as these policies relate to the more significant areas involving management's judgments and estimates.



Revenue Recognition

We generate revenues through sales of product, license agreements, contract research agreements, and government grants. Revenue generated from our license agreements may include up-front, nonrefundable license fees, annual license fees, milestone payments, and future value-sharing payments subsequent to commercialization by our partners. We recognize revenue when the following criteria have been met: persuasive evidence of an arrangement with the customer exists, price and terms of the arrangement are fixed or determinable, delivery of the product has occurred or the service has been performed in accordance with the terms of the arrangement, and collectability is reasonably assured.

We generally recognize product revenues once passage of title has occurred. Shipping and handling costs charged to customers are recorded as revenues and included in cost of product revenues at the time the sale is recognized.

For revenue agreements with multiple-element arrangements, such as license and contract research agreements, we evaluate the arrangements to determine whether the deliverables can be separated or whether they must be accounted for as a single unit of accounting. This determination is generally based on whether any deliverable has stand-alone value to the customer. This analysis also establishes a selling price hierarchy for determining how to allocate arrangement consideration to identified units of accounting. When deliverables are separable, consideration received is allocated to the separate units of accounting based on the relative selling price method and the appropriate revenue recognition principles are applied to each unit. The selling price used for each unit of accounting is based on estimated selling price as neither vendor-specific nor third-party evidence is available. When we determine that an arrangement should be accounted for as a single unit of accounting, we must determine the period over which the performance obligations will be performed and revenue will be recognized over the performance period.

We have determined that, at the inception of each license agreement, there is only one deliverable for the license for, access to, and assistance with the development of the specified intellectual property. We recognize revenue from upfront payments proportionally over the term of our estimated period of performance under the agreement. On a quarterly basis, we review our estimated period of performance for our license agreements based on the progress under the arrangement and account for the impact of any changes on a prospective basis. We recognize annual license fees proportionally over the related term subject to cancellation provisions.

We recognize revenue related to milestone payments when the contractually specified performance obligations are achieved. Performance obligations typically consist of significant milestones in the development life cycle of the related technology, such as achievement of specific technological targets, successful results from field trials, filing for approval with regulatory agencies, approvals granted by regulatory agencies and commercial launch of a product utilizing the licensed technology.

Contract research revenue consists of amounts earned from performing contracted research activities for third parties. Activities performed are related to breeding programs or the genetic engineering of plants and are subject to an executed agreement. We generally recognize fees for research activities ratably over the contractually specified performance period.

Grant revenues are recognized as eligible research and development expenses are incurred using a proportional performance recognition methodology.

Deferred revenue represents the portion of payments received that has not been recognized.

Inventories

Inventory costs are tracked on a lot-identified basis, valued at the lower of cost or market and are included as cost of product sales when sold. We compare the cost of inventories with market value and

write down inventories to market value, if lower. We provide for inventory reserves when conditions indicate that the selling price may be less than cost due to physical deterioration, obsolescence, changes in price levels, or other factors. The reserves are based upon estimates about future demand from our customers and distributors and market conditions.

Stock-Based Compensation

We recognize compensation expense related to stock options granted to employees and directors based on the estimated fair value of the awards on the date of grant, net of estimated forfeitures. We estimate the grant date fair value, and the resulting stock-based compensation expense, using the Black-Scholes option-pricing model. The grant date fair value of the stock-based awards is generally recognized on a straight-line basis over the requisite service period, which is generally the vesting period of the respective awards.

We recognize compensation expense for equity instruments issued to non-employees based on the estimated fair value of the equity instrument. The fair value of the non-employee awards is subject to re-measurement at each reporting period until services required under the arrangement are completed, which is the vesting date.

We recorded stock-based compensation expense related to equity awards of \$1.2 million, \$1.3 million, \$0.7 million and \$0.4 million for the years ended December 31, 2012 and 2013 and the six months ended June 30, 2013 and 2014, respectively. This expense relates to equity awards made prior to January 1, 2013. We did not grant any equity awards in the year ended December 31, 2013 or in the six months ended June 30, 2014.

In October 2014, our Board of Directors approved the grant of options to purchase an aggregate of 500,000 shares of common stock with an exercise price of \$1.53 per share.

In determining the fair value of stock-based awards, we use the Black-Scholes option-pricing model and assumptions discussed below. Each of these inputs is subjective and generally requires significant judgment to determine.

Expected Term—The expected term represents the period that stock-based awards are expected to be outstanding and was estimated based on historical and anticipated future exercise activity.

Expected Volatility—Since we are privately held and do not have any trading history for our common stock, the expected volatility was estimated based on the average historical volatilities of common stock of comparable publicly traded entities over a period equal to the expected term of the stock option grants. The comparable companies were chosen based on their similar size, stage in the life cycle, or area of specialty. We will continue to apply this process until a sufficient amount of historical information regarding the volatility of our own stock price becomes available.

Risk-Free Interest Rate—The risk-free interest rate is based on the U.S. Treasury zero coupon issues in effect at the time of grant for periods corresponding with the expected term of option.

Expected Dividend—We have never paid dividends on our common stock and have no plans to pay dividends on our common stock. Therefore, we used an expected dividend yield of zero.

In addition to the Black-Scholes assumptions, we estimate our forfeiture rate based on an analysis of our actual forfeitures and will continue to evaluate the adequacy of the forfeiture rate based on actual forfeiture experience, analysis of employee turnover behavior, and other factors. The impact from any forfeiture rate adjustment would be recognized in full in the period of adjustment and if the actual number of future forfeitures differs from our estimates, we might be required to record adjustments to stock-based compensation in future periods.



Historically, for all periods prior to this initial public offering, the fair value of the shares of common stock underlying our share-based awards were estimated on each grant date by our board of directors, which intended all stock options granted to be exercisable at a price per share not less than the per share fair market value of our common stock underlying those options on the date of grant. Given the absence of a public trading market for our common stock, our board of directors exercised reasonable judgment and considered a number of objective and subjective factors to determine the best estimate of the fair value of our common stock, including our stage of development; progress of our research and development efforts; the rights, preferences and privileges of our preferred stock relative to those of our common stock; equity market conditions affecting comparable public companies and the lack of marketability of our common stock. To assist our board of directors in this determination and in order to set the exercise price of each stock option grant, our management informed them of the most recent available valuation analysis prior to the dates of grant.

Our board of directors determined the fair market value of our common stock to be \$1.53 per share as of October 29, 2014. In addition to the factors listed above, our board of directors took into account the contemporaneous independent third-party valuation that indicated a fair market value of \$1.53 per share of common stock as of September 15, 2014. The valuation uses the income approach and the market approach. The income approach estimates the fair value of a company based on the present value of the company's future estimated cash flows. These future cash flows are discounted to their present values using an appropriate discount rate, to reflect the risks inherent in the company achieving these estimated cash flows. The discount rate used in our valuation was based primarily on benchmark venture capital studies of other companies in similar stages of development. The market approach determines the fair value of the company by estimating the value of the business based on projecting a future value under an initial public offering scenario, referencing recent biotechnology initial public offerings, our 2014 Series D preferred stock transaction, and an estimate of value under a merger and acquisition scenario. The estimated enterprise value is then allocated to the common stock using both the Option Pricing Method, or OPM, and the Probability Weighted Expected Return Method, or PWERM, or the hybrid method. The hybrid method applies the PWERM utilizing the probability of two exit scenarios, an initial public offering or an acquisition, and the OPM was utilized in the continuing as a private company scenario. There were no significant events or developments in our business between September 15, 2014 and October 29, 2014, or in the assumptions upon which the valuation was based, that affected the fair value of our common stock.

For stock options and other equity awards after the completion of this offering, our board of directors will determine the fair value of each share of underlying common stock based on the closing price of our common stock as reported on the market on the date of grant.

Income Taxes

We use the asset and liability method of accounting for income taxes. Under this method, deferred tax assets and liabilities are determined based on the differences between the financial reporting and the tax bases of assets and liabilities and are measured using the enacted tax rates and laws that will be in effect when the differences are expected to reverse. A valuation allowance is provided when it is more likely than not that some portion or all of a deferred tax asset will not be realized.

As of December 31, 2013, we had net operating loss carryforwards for federal income tax reporting purposes of \$77.6 million, which begin to expire in 2020, and state net operating loss carryforwards of \$72.0 million, which begin to expire in 2014.

Quantitative and Qualitative Disclosures about Market Risk

As of December 31, 2013 and June 30, 2014, we had cash and cash equivalents of \$2.8 million and \$25.7 million, respectively, which consisted primarily of bank deposits. Such interest-earning instruments

carry a degree of interest rate risk; however, historical fluctuations of interest income have not been significant.

We have not been exposed nor do we anticipate being exposed to material risks due to changes in interest rates. A hypothetical 10% change in interest rates during any of the periods presented would not have had a material impact on our consolidated financial statements.

Recent Accounting Pronouncements

In April 2014, the Financial Accounting Standards Board, or FASB, issued Accounting Standards Update (ASU) ASU 2014-08, *Presentation of Financial Statements (Topic 205) and Property, Plant, and Equipment (Topic 36)*, which amends the definition of a discontinued operation in ASC 205-20 and requires entities to provide additional disclosures about disposal transactions that do not meet the discontinued-operations criteria. The revised guidance will change how entities identify and disclose information about disposal transactions under U.S. GAAP. The ASU applies to all entities and is effective for annual periods beginning after December 15, 2014 and interim periods thereafter, with early adoption permitted. We do not anticipate that the adoption of this ASU will change the presentation of our consolidated financial statements.

In May 2014, the FASB issued ASU 2014-09, *Revenue from Contracts with Customers*, which requires an entity to recognize the amount of revenue to which it expects to be entitled for the transfer of promised goods or services to customers. The ASU will replace most existing revenue recognition guidance in U.S. GAAP when it becomes effective. The new standard will be effective for us beginning January 1, 2017. Early application is not permitted. The standard permits the use of either the retrospective or cumulative effect transition method. We are evaluating the effect that ASU 2014-09 will have on our consolidated financial statements and related disclosures. We have not yet selected a transition method nor have we determined the effect of the standard on our ongoing financial reporting.

In August 2014, the FASB issued ASU 2014-15, *Disclosure of Uncertainties about an Entity's Ability to Continue as a Going Concern*, which provides guidance on determining when and how to disclose going-concern uncertainties in the consolidated financial statements. The new standard requires management to perform interim and annual assessments of an entity's ability to continue as a going concern within one year of the date the financial statements are issued. An entity must provide certain disclosures if "conditions or events raise substantial doubt about the entity's ability to continue as a going concern." The ASU applies to all entities and is effective for annual periods ending after December 15, 2016, and interim periods thereafter, with early adoption permitted. We do not anticipate a material change to our consolidated financial statements upon the adoption of this ASU. However, we will be required to evaluate and determine if further disclosure is necessary at each balance sheet date.

INDUSTRY OVERVIEW

Industry Overview and Macro Drivers

Global agricultural production continues to expand in response to a growing population, an increasing standard of living in emerging markets, and the resulting increased demand for higher-quality food. According to the United States Department of Agriculture, or USDA, the annual global food market was estimated to be approximately \$4 trillion in 2012. This market was supplied by 164 crops that, according to the Food and Agriculture Organization of the United Nations, or FAO, generated approximately \$2.6 trillion in annual farm revenue in 2012. Of these crops, the top five (rice, corn, wheat, soybean, and sugarcane) accounted for \$1.0 trillion in annual farm revenue. Global crop production utilizes several key inputs. According to MarketLine, the global fertilizer industry was \$183.3 billion in 2012. According to Phillips McDougall, the global crop protection chemicals industry was \$54.2 billion and the global seed industry was \$39.4 billion in 2013.

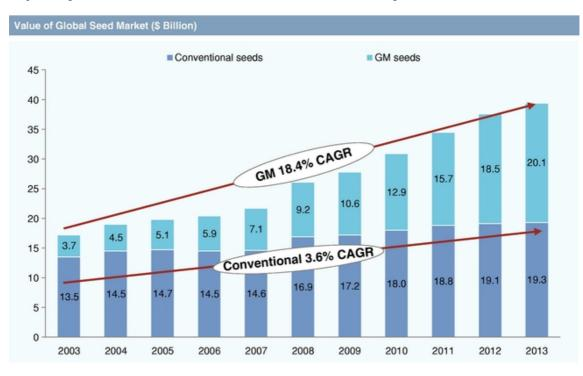
The combination of population growth and rising incomes in emerging markets is expected to continue driving increased demand for higher value food, particularly meat. Growth in global meat consumption directly increases the need for agricultural crop products. In 2009, the FAO estimated that supplies of agricultural products will need to increase 60% by 2050 in order to meet global food demand. Due to constrained land and water resources, the FAO also estimated that approximately 90% of this increase will need to come from increased farm yield and increased farming intensity.

Over the last several decades, consecutive waves of innovation have provided new solutions for increasing agricultural yields. Improved irrigation techniques, enhanced mechanization, increasing use of fertilizers and crop protection chemicals, and improved seed varieties have contributed to significant increases in yield.

Traditional plant breeding techniques have resulted in a very long history of increasing crop yields. Over the past two decades, advances in plant biotechnology have led to the development and commercialization of novel characteristics, or traits, in crops. Seeds developed using biotechnology techniques rather than conventional plant breeding are generally known as biotech seeds. Biotech seeds that are developed using genetic modification techniques are known as genetically modified, or GM, seeds. There are also biotechnology techniques, such as marker assisted selection, that do not involve genetic modification and, therefore, do not result in GM seeds. The GM seed industry has historically focused on mitigating the negative yield impact of living, or biotic, plant stresses, such as insect pests, diseases, and weeds. To date, GM seed traits have generally been herbicide tolerance and insect resistance, and have primarily been commercialized by companies with significant crop protection chemical platforms. Seeds with these traits have achieved strong commercial success, reaching market share in excess of 90% in key crops and countries as of 2013. These traits, initially offered individually, are increasingly available in combinations, or stacks, leading to an increase in seed value and significant growth in the GM seed industry.

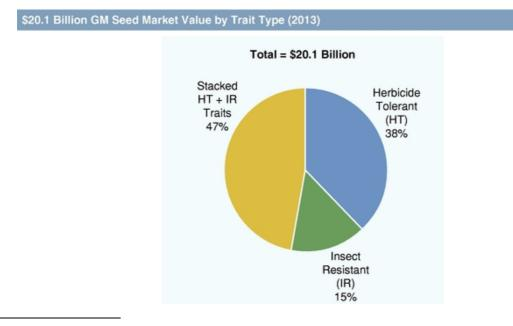
Phillips McDougall estimates that the market for GM seeds was approximately \$20.1 billion in 2013, or approximately 51% of the total \$39.4 billion seed market. According to Phillips McDougall, the total market for conventional seeds grew at a compound annual growth rate, or CAGR, of 3.6% between 2003 and 2013. During the same period, GM seed market growth was at a CAGR of 18.4%, far outpacing growth in the conventional seed market.

The graph below depicts the growth in value of GM and conventional seed markets from 2003 through 2013.



Source: Seed Industry Synopsis, Phillips McDougall, June 2014

The chart below shows the composition of the \$20.1 billion GM seed market in 2013 by type of trait and illustrates the dependence on biotic stress traits as well as the significant market share of stacked biotic traits.



Source: Seed Traits, Phillips McDougall, July 2014

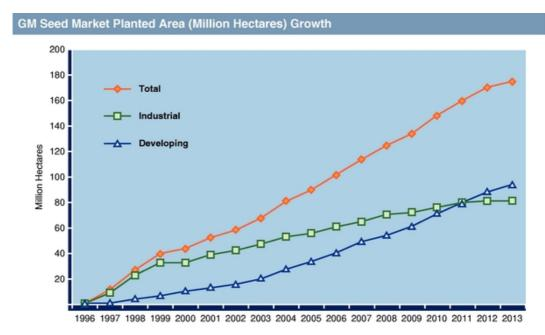
Abiotic plant stresses, or those caused by non-living factors such as heat, drought, flooding, salinity, and nutrient availability, can have a significantly greater negative impact on yield than biotic stresses. Commercially available solutions to manage abiotic stresses are currently limited, but have been the focus of recent innovation efforts. Seed companies are working to develop portfolios of abiotic traits such as nitrogen use efficiency, water use efficiency, drought tolerance, heat tolerance, salinity tolerance, and flooding tolerance, among others.

Innovative traits can provide significant additional value to farmers. Planting seed is a relatively low cost input for farmers, representing less than 10% of average total costs in 2013 according to the USDA. GM seeds can provide farmers with increased profitability at a relatively low increase in operating costs by means of increased yields, reduced cost of inputs such as chemicals, or enhanced product quality. The historic success of increasing farm profits through the use of GM seeds has fueled the development of the agricultural biotechnology industry, and farmers have historically shared a significant portion of their economic benefit with the GM seed provider in the form of seed premiums.

History of Innovation in the Seed Market

Historically, crop improvements came from conventional plant breeding approaches involving the selection and advancement of exceptional individual plants within a population. Because of the low frequency and generally low margin of improvement for any individual plant, this approach requires many generations and numerous years of breeding to develop a significantly improved variety. Plant biotechnology techniques, including genetic modification, have significantly enhanced the capabilities of plant breeders and facilitated the development improved varieties with valuable traits. Other biotechnology techniques, including advanced methods of selection and screening, build on knowledge gained from genetic research and have also led to the development of valuable new traits at a faster pace.

Since the early 1990s, the number of research programs involving biotech plants has grown enormously. Crops containing GM traits were first introduced in 1995 and the total area planted with GM seeds has been steadily growing, both in industrial and developing countries, as illustrated by the chart below.



Source: Clive James, 2013, ISAAA

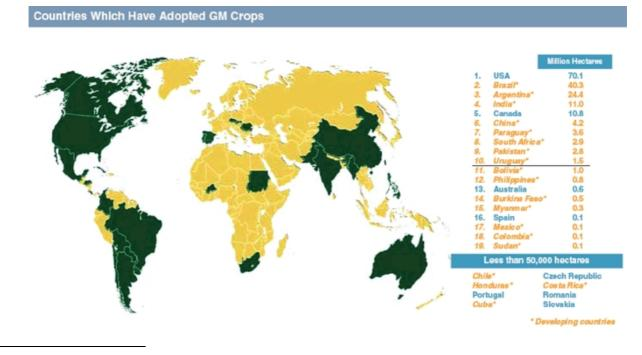
As illustrated earlier, the GM seeds on the market today are primarily focused on two types of traits, herbicide tolerance and insect resistance, both of which address biotic stress issues. There are also a few commercialized product quality traits available, most of which are focused on changing the fatty acid composition of plant oils produced by soybean and canola seeds. While research and innovation into traits addressing abiotic stresses, such as heat, drought, flooding, salinity, and nutrient availability, is ongoing, there were only three such traits on the market as of 2013 according to Phillips McDougall.

As discussed, herbicide tolerance and insect resistance traits were the first types of GM seeds to be successfully introduced. LibertyLink, introduced in 1995 by Bayer, and Roundup Ready, introduced in 1996 by Monsanto, provide resistance to broad spectrum herbicides and allow farmers to use these on their fields instead of complex and more expensive combinations of selective herbicides. More recently, the range of available herbicide tolerance traits has broadened, providing resistance to multiple herbicides, although many are available only for selected crops.

Since the introduction of herbicide tolerance and insect resistance traits in 1996, many major seed companies have commercialized multiple seed products with these traits. The use of herbicide tolerant and insect resistant seeds enables farmers to reduce their use of herbicides and insecticides on crops. Some of the increased profit realized by farmers is shared with seed providers in the form of a premium paid for the improved seeds.

Biotech seeds, and specifically GM seeds, have been adopted by an increasing number of countries since their introduction in 1995. According to International Service for the Acquisition of Agri-Biotech Applications, or ISAAA, the global area of GM crops has increased more than 100-fold from 1.7 million hectares in 1996 to over 175 million hectares in 2013, making GM crops the highest growth crop technology in recent history. According to ISAAA, as of 2013, 27 countries have grown GM crops and more than half of the world's population, or 60%, live in those countries. The United States continues to be the leading producer of GM crops globally with 70.1 million hectares, and average adoption level of 90% across all crops. Six developing countries—Brazil, Argentina, India, China, Paraguay, and South Africa—grew approximately 49% of global GM crops.

The graphic below identifies the 27 countries growing GM crops and the area grown in each country.



Source: Clive James, 2013, ISAAA

In markets where GM seeds are commercialized, market penetration is significant by crop type, as illustrated in the table below.

Gim Seed	Planted Ar	eas for Key Crop	s (based on a	2013 data	<i>y</i>			
	CORN			SOYBE	AN		COTTO	DN .
Country	Sales \$mm	GM utilization (% of area planted)	Country	Sales \$mm	GM utilization (% of area planted)	Country	Sales \$mm	GM utilization (% of area planted)
USA	9,294	92.1	USA	3,646	96.0	India	667	96.9
Brazil	2,433	81.4	Brazil	1,651	86.6	USA	598	99.3
Argentina	926	90.2	Argentina	898	98.1	China	230	80.1
Mexico	789	-	Canada	197	90.7	Pakistan	87	87.7
China	584		Paraguay	174	96.9	Argentina	49	97.2
Other	3,327	N/A	Other	521	N/A	Other	188	N/A
Total	17,353		Total	7,087		Total	1,819	

Source: Phillips McDougall, 2013

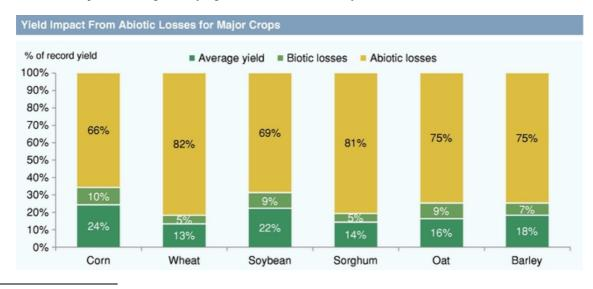
Next Generation Seed Traits

Next generation seed trait research is focused on the development of new technologies that address unmet needs such as abiotic stress tolerance and agricultural product quality. Seed traits are generally divided into two main categories, agricultural productivity and product quality traits. Agricultural productivity traits add value to farmers by decreasing production costs and increasing yield. Product quality traits increase the value of crops to crop processors, food and feed manufacturers and consumers by altering the composition of the harvested product.

Traits addressing abiotic stresses that limit crop yields have significant potential for increasing global yields and farmer profits. For example, conventional crops are inherently inefficient in the use of nitrogen fertilizer, the key yield-driving nutrient, and a \$104.6 billion product within the \$183.3 billion fertilizer industry. Research published in Plant Biotechnology Journal reported that only 30 to 50% of added nitrogen fertilizer is taken up by agricultural crops, with the remainder left unutilized and potentially becoming a significant environmental pollutant. Nitrogen use efficiency, or NUE, traits are designed to improve crop use of nitrogen and are expected to provide farmers with higher profits by increasing yields or decreasing the use of nitrogen fertilizer.

Other abiotic stresses such as heat, drought, flooding, salinity, and nutrient availability have significant negative impacts on yield and are largely unaddressed by currently available products. Abiotic stress tolerance traits are designed to reduce the negative impact of this natural response and significantly enhance yield potential. As illustrated in the chart below, yield losses from abiotic stresses significantly outweigh the impact of losses from biotic stresses and, as a result, the potential value of

traits addressing abiotic stresses is expected to be significantly higher than the value of currently commercialized biotic stress traits.



Source: Biochemistry and Molecular Biology of Plants, Buchanan, Gruissem, Jones, American Society of Plant Physiologists, 2000.

The GM seed industry has historically focused on crops and traits where the combination of large acreage and high input costs (such as pest and weed control chemical costs) create significant economic value for a trait. In contrast, a number of crops with very large planted areas and high potential for yield improvement remain largely unpenetrated by the GM seed industry today. These represent a large opportunity for market expansion with next generation seed traits. For example, wheat—the most widely grown global crop in 2013 according to the FAO—represents a large potential market for GM seed development. The same is true for rice, the third most widely grown global crop in 2013 according to the FAO.

Innovation and Commercialization Process in Biotech Seed Traits

Developing and integrating seed traits into commercial seeds using advanced breeding or biotechnology is a lengthy process. The length of the process may vary depending on the complexity of the trait and the type of crop involved. The development process for GM seed traits is divided into several discrete steps, or phases, which generally include discovery, validation, and development through field trials, regulatory review, and commercial launch of a GM seed product containing the trait. The following table summarizes these phases, indicates the timeframes that may be required to

complete each phase, and provides an estimate of the average probability of commercial success at each phase.

Overview of GM Trait R	esearch and Development Process		
Phase	Description	Average Duration, Months ¹	Average Probability of Success ²
Discovery Gene/Trait Identification	Screening of genetic resources for target genes. Most promising target genes move to Phase 1.	24-48	5%
Phase 1 Proof of Concept	Test genetic constructs in plants to screen for desired performance. Determine most promising leads for application to crops of interest.	12-24	25%
Phase 2 Early Development	Conduct laboratory, greenhouse and initial field trials of traits in plants to select potential commercial product candidates.	12-24	50%
Phase 3 Advanced Development	Demonstrate efficacy of traits in commercial quality events through additional field trials. Begin development of regulatory data as appropriate.	12-24	75%
Phase 4 Regulatory/Pre- Launch	Complete regulatory process as needed. Develop plans and other requirements for commercial launch.	12-36	90%
Phase 5 Commercial	On-market.		

(1) Source: Monsanto Supplemental Information for Investors, April 6, 2011. Time estimates based on Monsanto experience; they can overlap. Total development time for any particular product may be shorter or longer than the time estimated here.

(2) Source: Monsanto Supplemental Information for Investors, April 6, 2011. This is the estimated average probability that the traits will ultimately become commercial products, based on Monsanto's experience. These probabilities may change over time. Commercialization is dependent on many factors, including successful conclusion of the regulatory process.

In the early stages of development, the process for developing seed traits is similar under both conventional and GM approaches. However, the two methods differ significantly in later phases of development. Completing regulatory review for GM seeds is a far more comprehensive and lengthy process than for conventionally developed seeds. However, the plant breeding required to develop commercial seed products based on GM technologies is typically carried out in parallel to the regulatory process, meaning that the regulatory process may not be rate-limiting in all situations.

Participation in different stages of the trait development and commercialization process carries different levels of economic benefits. Typically, companies that participate in later stages of the development process are able to retain a greater portion of the economic value attributable to the trait.

Competitive Landscape

The development of GM seed traits is concentrated in a limited number of large seed companies, including Monsanto, DuPont Pioneer, Syngenta, Limagrain, Dow AgroSciences, KWS SAAT, and Bayer CropScience. According to Phillips McDougall, the leading 11 seed and trait companies as a group

invested \$4.1 billion in seed and trait research and development in 2013. Many of these companies have programs that address both biotic and abiotic stress. Many of them also have extensive regulatory and commercialization capabilities and are able to take a trait from the gene discovery phase to commercialization on their own. Notwithstanding their in-house capabilities, many of these companies also regularly source traits from third parties.

A few small specialized biotechnology companies focus on the research and development of a select range of traits. These companies typically have limited development capabilities and do not have significant regulatory capabilities. They generally seek to partner with large seed companies, such as those identified above, in order to complete regulatory requirements for their technologies and bring products to market.

BUSINESS

Overview

We are a leading independent agricultural biotechnology trait development company with an extensive and diversified portfolio of late-stage crop productivity and product quality traits addressing multiple crops that supply the global food and feed markets. Our traits are focused on high-value enhancements that increase crop yields by enabling plants to more efficiently manage environmental and nutrient stresses, and that enhance the quality and value of agricultural products. Our traits increase value not only for farmers, but also for users of agricultural products. There currently are more than 50 products in development incorporating our traits and there are 13 in advanced stages of development or on the market.

Our crop productivity traits are being utilized by our commercial partners to develop higher yielding seeds for the most widely grown global crops, including wheat, rice, soybean, corn, and sugarcane, as well as for other crops such as cotton, canola, sorghum, turf, and trees. Our business model positions us at the nexus of basic research and commercial product development, as we apply our strong product development and regulatory capabilities to collaborate with, and leverage the skills and investments of, upstream basic research institutions and downstream commercial partners. We believe our approach significantly reduces risk and capital requirements, while simplifying and expediting the product development process. We also believe that our collaboration strategy leverages our internal capabilities, enabling us to capture much higher value than would otherwise be the case, and enabling our commercial partners to develop and commercialize products more cost-effectively.

In recent decades, agricultural biotechnology has been a major driving force for improving farm economics by introducing genetically modified, or GM, seeds, with traits that reduce the cost of managing crop biotic stresses such as weeds, insects, and microbial pests. The first agricultural biotechnology traits, herbicide tolerance and insect resistance, were developed primarily by companies with deep expertise and a long heritage in crop protection chemistry and pest management. Seeds with these traits have achieved rapid growth and strong commercial success, reaching market share in excess of 90% in key crops and countries as of 2013.

We believe the next generation of advancements in agricultural biotechnology involves increasing yields by making crops which perform significantly better under a wide range of abiotic stresses, including drought, heat, salinity, and variable availability of key nutrients such as nitrogen. Our target market is a portion of the \$2.6 trillion annual farm revenue from agricultural crops. Our goal is to increase the value of this market significantly by increasing yields and the value of harvested products, and to capture a portion of the increased value.

Our business model focuses on creating value by leveraging collaborator investments and capabilities upstream in basic research, and downstream in product development and commercialization. We bridge the gap between basic research and commercial development, reducing risk and adding value as a result. We reduce risk and avoid most of the costs associated with basic research by acquiring trait technologies that have already achieved proof of concept through basic research carried out elsewhere. We further develop these technologies by optimizing function and validating performance through intensive field trial testing in multiple crops. We then form collaborations with major seed and consumer product companies that develop and commercialize products incorporating our traits. In select instances, we also work with our commercial partners to make any regulatory filings required to support commercial launch of the trait in order to increase our share of the value created by the trait.

By licensing later stage de-risked technologies to our commercial partners, we expect to achieve significantly greater value than generally earned for access to early stage traits. Our license agreements typically include upfront and annual license fees, as well as multiple milestone payments for key

product development stages such as demonstration of greenhouse efficacy, demonstration of field efficacy, regulatory submission, regulatory approval, and commercial launch. Following commercialization of a product utilizing one or more of our traits, we share in the value of the traits realized by our commercial partners. We believe that this broad and balanced approach diversifies and reduces risk, allowing us to address multiple end markets through strong established channels.

There currently are more than 50 products in development incorporating our traits and there are 13 in advanced stages of development or on the market. We use both GM and non-GM technologies to develop our traits, which enables us to select the approach most suited for the particular trait, crop and market. Our agricultural productivity traits are designed to substantially increase crop yields and farmer income. They do so either by improving efficiency in the use of key inputs, such as fertilizer and water, or by increasing tolerance to environmental stresses, such as drought, heat and salinity. Our existing portfolio of agricultural productivity traits includes Nitrogen Use Efficiency, or NUE, Water Use Efficiency, or WUE, Drought Tolerance, Salinity Tolerance, Heat Tolerance, and Herbicide Tolerance. Field trial results have demonstrated significant yield improvements resulting from our agricultural productivity traits in multiple crops and geographies. As one example, field trials in multiple environments conducted by an independent testing organization with our NUE trait in rice resulted in a consistent yield improvement that on average was 27% above the controls over a three-year period from 2012 to 2014. Rice is the world's most valuable crop, with a harvest value of \$334.4 billion in 2012, and the third most widely grown crop, according to the FAO. Our agricultural product quality traits increase the value of harvested products by improving specific compositional qualities of oilseeds and grains. These traits include Enhanced Nutrition Grains and High Value Nutritional Oils, including Sonova 400 GLA safflower oil and Sonova Ultra GLA safflower oil, which we refer to as our Sonova products.

We have formed strategic partnerships and developed strong relationships with global agricultural leaders for development and commercialization of our traits in major crops and consumer products. Our collaborators include subsidiaries or affiliates of Limagrain (Vilmorin & Cie), Mahyco (Maharashtra Hybrid Seeds Company Limited), DuPont Pioneer (E.I. du Pont de Nemours and Company), Advanta Seeds, SES Vanderhave, Genective (a joint venture between Limagrain and KWS SAAT), Scotts, U.S. Sugar, Abbott, Ardent Mills, Bioceres, and others. Additionally, in order to increase our participation in the value of two major crops, wheat and soybean, we have formed two joint ventures. Limagrain Cereal Seeds LLC is our joint venture with Limagrain for the development and commercialization of wheat products for North America. Limagrain is the world's fourth-largest seed company. Verdeca LLC is our joint venture with Bioceres for the development and deregulation of soybean traits globally.

The strength of our internal capabilities and collaboration strategy enables us to quickly identify and develop valuable traits and bring them to market, as we have demonstrated through commercializing Sonova 400 GLA safflower oil in less than six years from technology acquisition to commercial launch. Sonova 400 GLA safflower oil is a key ingredient in multiple branded nutritional supplements marketed through GNC stores and other major U.S. retailers.

Our Strengths

We believe we are strategically positioned to capitalize on the need to increase crop yields and quality of agricultural products globally. Our competitive strengths include:

We hold a competitive position in an attractive and fast-growing industry. According to Phillips McDougall, the GM seed market grew at an 18.4% CAGR between 2003 and 2013, reaching \$20.1 billion, which represented 51% of the \$39.4 billion total seed market. We believe that addressing opportunities to increase yield in the much larger market for agricultural products will dramatically expand the size of the GM seed market, and that we are well-positioned to

take advantage of this with our portfolio of late-stage, high-value traits, and our ability to reduce product development risk and leverage the capabilities of our licensees and partners. We believe the yield-enhancing benefits of our agricultural productivity traits provide significant value to farmers, based on field trials to date. As one example, field trials conducted by an independent testing organization with our NUE trait in rice resulted in a consistent yield improvement that on average was 27% above the controls over a three-year period from 2012 to 2014. We carefully select our collaborators and partners and license our traits to leading seed and consumer product companies. This allows us to leverage their substantial development capabilities and market presence, creating a highly scalable and capital light platform.

- We have a broad and diverse portfolio of products and partners. Our product portfolio consists of a wide variety of traits that are applicable to major crops in key geographic markets. Our pipeline of agricultural productivity and product quality traits provides access to multiple large end markets that we believe have demonstrated, or have the potential for, high growth, such as soybeans in North and South America, and wheat and rice globally. We believe that our established relationships with multiple global agricultural and consumer product leaders, such as Limagrain, Mahyco, DuPont Pioneer, Advanta Seeds, SES Vanderhave, Abbott, Ardent Mills, and others, improve our ability to monetize the benefits of our traits. Importantly, in most cases our technologies and traits are additive to, rather than competitive with, the efforts of our collaborators. As a result, we and our collaborators mutually benefit from a strong alignment of interests. Additionally, in order to add value by participating in the downstream value of two major crops, wheat and soybean, we have formed two joint ventures. Limagrain Cereal Seeds LLC is our joint venture with Limagrain for the development and commercialization of wheat products for North America. Verdeca LLC is our joint venture with Bioceres for the development and deregulation of soybean traits globally.
- *The advanced development stage of our products substantially reduces the risk and time to market.* We reduce risk and avoid most of the costs associated with basic research by acquiring trait technologies that have already achieved proof of concept through basic research carried out elsewhere. We then optimize and validate trait performance through intensive field trials in multiple crops, and license the further de-risked traits to selected collaborators globally. The majority of the products being developed with our traits, including those based on NUE and WUE trait technologies, are in Phase 2, Phase 3 or later stages of development. The efficacy of these traits has been demonstrated through field testing over multiple years in a variety of major crops. According to the Monsanto 2011 Investor Toolkit, products in Phase 2 and Phase 3 of development have a 50% and 75% probability of reaching commercialization, respectively. Commercial launch of the first seed products containing our proprietary agricultural productivity traits is expected within the next few years.
- We have demonstrated independent product development and regulatory capabilities. Our execution risk is significantly reduced by our in-house scientific and product development expertise, which affords us substantial control over the product development process. Our regulatory expertise enables us to capture additional value in selected instances, and also to expedite the development and regulatory review of products containing our traits. For example, we independently developed and commercialized our first commercial product, Sonova 400 GLA safflower oil, in less than six years from technology acquisition. This is significantly less than the 13 years it takes, on average, to commercialize a seed using advanced breeding or biotechnology, according to Phillips McDougall. Our regulatory team's expertise in bringing traits through the regulatory process quickly and cost-effectively is a key differentiating factor. For example, by working closely with federal and state regulatory authorities, we have designed and implemented robust protocols for conducting field trials in California with GM rice. To our knowledge, we are the only company currently permitted to conduct such trials. Coupled with strong in-house

intellectual property law expertise, our technology development process has resulted in a portfolio of over 100 issued patents that are either owned or exclusively controlled by us.

We have a seasoned executive team with a diverse blend of technical and commercial experience. Our executive team has more than 140 years of combined experience specific to agricultural biotechnology, including management of research, regulatory matters, business development, product commercialization, finance and intellectual property. Several members of our executive team previously worked at Calgene and Monsanto, and all seven executive team members have worked together for nearly ten years. Our executive team has a strong track record of acquiring and developing valuable trait technologies and forging sustainable partnerships, and has raised more than \$100 million in capital for our company since inception. Our scientific advisory board brings substantial, relevant experience in the analysis, research and development, regulatory review, and commercialization of next generation seed traits.

Our Growth Strategy

We believe that there are significant opportunities to grow our business globally by executing the following elements of our strategy:

- Accelerate and broaden the commercialization of our high-impact agricultural productivity traits. One of our highest priorities is to accelerate and broaden the commercialization of our key agricultural productivity traits, such as NUE, WUE, and Drought Tolerance, that are in advanced stages of development with our commercial partners and joint ventures. We intend to do this by working with our collaborators to expand the scope of development activities and execute against predetermined technical and regulatory milestones in our joint work plans.
- Increase the value we capture in selected crops by managing and investing in the regulatory process. For certain crops, including wheat, soybean, cotton, and sugar beets, we have the opportunity to invest incrementally in the management of regulatory activities. By doing so, we will increase our share of the trait value from a base range of 15 to 20% to a range of 37 to 50%, depending on the specific crop and trait. We believe that investment in the regulatory process is highly de-risked because it occurs after clear evidence of trait efficacy has been demonstrated and, as a result, will bring highly favorable economic returns.
- *Execute on a range of near-term opportunities in areas that we believe will be materially beneficial.* In addition to developing agricultural productivity traits for major global crops, we develop such traits for secondary crops, and also develop product quality traits. Our product quality trait programs, including specialty oils and improved grains, provide opportunities for near-term revenue growth. In particular, our programs for ARA oil and resistant starch wheat are at advanced development stages and we intend to accelerate our efforts in these programs.
- Continue to build our pipeline of next generation and innovative traits. We maintain strong relationships with leading basic research institutions and other industry participants, and will continue to partner with them to gain access to new traits and technologies with demonstrated efficacy. Our independence, broad technical product development, and regulatory expertise position us to collaborate effectively with parties throughout the value chain to reduce risk and leverage the resources. We have a strong track record of working effectively and transparently with third parties and are a sought-after partner for independent trait development and regulatory work. We believe that opportunities exist to expand such relationships in the future.
- *Continue to invest in our human resources and technology infrastructure on a global basis.* Our highly-skilled and technical employees are critical to our success, and we will continue to invest in development and retention in order to build upon this strength. We will continue to invest in

best-in-class technology and research and development capabilities that will enable us to continue advancing our position in the agricultural biotechnology marketplace.

Our Products and Product Development Pipeline

There currently are more than 50 products in development incorporating our traits and there are 13 in advanced stages of development or on the market. We use both GM and non-GM technologies to develop our traits, which enables us to select the approach most suited for the particular trait, crop, and market. Our agricultural productivity traits are designed to substantially increase crop yields and farmer income. They do so either by improving efficiency in the use of key inputs, such as fertilizer and water, or by increasing tolerance to environmental stresses, such as drought, heat, and salinity. Our existing portfolio of agricultural productivity traits includes NUE, WUE, Drought Tolerance, Salinity Tolerance, Heat Tolerance, and Herbicide Tolerance as further described below. Our traits are developed as individual offerings and as stacks that incorporate several different traits, and can be designed for use in a variety of crops and end markets. The following table summarizes our current commercial product and our pipeline of products in development.

Program	Crop	Collaborator(s)	Phase D 1 2 3 4 5	Key Markets
RODUCTIVITY TRAITS				
itrogen Use Efficiency (NUE)	Wheat	Limagrain, Mahyco, CSIRO, ACPFG		Global
	Rice	Mahyco, AATF		Asia
	Soybean	Verdeca		Americas, Asia
	Corn			Global
	Cotton	Mahyco		Americas, Asia
	Canola			N. America, Asia
	Sugarcane	US Sugar, SASRI, Mahyco		S. America, Asia
	Sorghum	Advanta		N. America, India, Afric
	Barley			EU, FSU, N. America,
	Turf	Scotts		N. America
	Tree Crops	Arborgen, Futuragene		Brazil, N. America
	Sugar Beets	SES Vanderhave		N. America
	Vegetables	Mahyco		Asia
ater Use Efficiency (WUE)	regetation	manyoo		noia
rought Tolerance (DT)				
	Wheat (WUE)	Limagrain		Global
	Wheat (DT)	Bioceres		Global
	Rice (WUE)	Mahyco		Asia
	Soybean (DT)	Verdeca		Americas, Asia
	Corn (WUE)	Genective		Global
	Cotton (WUE)	Mahyco		Americas, Asia
	Canola (WUE)			N. America, Asia
	Sugarcane (WUE)	US Sugar, SASRI, Mahyco		S. America, Asia
	Sorghum (WUE)	Advanta		N. America, India, Afric
	Sugar Beets	SES Vanderhave		N. America
	Tree Crops (WUE)	Arborgen, Futuragene		Brazil, N. America
	Vegetables (WUE)	Mahyco		Asia
alinity Tolerance (ST)	Wheat	Mahyco		Global
	Rice	Mahyco		Asia
	Cotton	Mahyco		Americas, Asia
	Canola	Mahyco		N. America, Asia
	Sugarcane	Mahyco		S. America, Asia
	Sorghum	Advanta		N. America, India, Afric
	Vegetables	Mahyco		Asia
erbicide Tolerance*	Wheat	Confidential		Global
eat Tolerance	Wheat	USAID, CIMMYT		Global
ait Stacks			_	
NUE/WUE/ST	Rice	AATF		Asia
NUE/DT	Wheat	Bioceres		Global
NUE/WUE	Wheat	Limagrain		Global
NUE/WUE	Canola			N. America, Asia
RODUCT QUALITY TRAIT	s			
LA OII	Safflower	Abbott		N. America, Asia
esistant Starch*	Wheat			Global
ost Harvest Quality*	Tomato	Bioseed		Asia, N. America
RA Oil	Safflower	Abbott, DuPont Pioneer		N. America, Asia
rain Quality*	Wheat	Ardent Mills		Global
and solarly	e vi nont	A SAULT MILLS		Giobal

Phase: D=Discovery: 1=Proof of Concept; 2=Greenhouse / Early Field Trials; 3=Additional Field Trials / Product Development; 4=Regulatory / Pre-Commercial; 5=Commercialized * Non GM AU=Australia: EU=European Union. FSU=Former Soviet Union.

Agricultural Productivity Traits


Nitrogen Use Efficiency (NUE)

Our NUE technology enables plants to absorb and utilize nitrogen fertilizer much more efficiently than conventional plants. This allows crops to achieve significantly higher yields under normally applied levels of nitrogen fertilizer, or to achieve the same yields as conventional crops while using 30 to 50% less nitrogen fertilizer.

Nitrogen fertilizer is a primary plant nutrient and key driver of crop yield. Nitrogen fertilizer is a significant component of crop production cost and was a \$104.6 billion product within the \$183.3 billion market for all fertilizers in 2012, according to an industry-specific report by MarketLine. Research published in Plant Biotechnology Journal reported that only 30 to 50% of added nitrogen fertilizer is taken up by agricultural crops, with the remainder left unutilized and potentially becoming a significant environmental pollutant.

Our NUE technology was originally discovered at the University of Alberta (Canada) and we hold an exclusive, global license to the technology for use in all crops, with unlimited sublicense rights. The first commercialization of crops with NUE technology is planned to occur within the next three to five years.

The target crops and markets for NUE include all major agricultural crops and markets. Our NUE technology has now been incorporated, or is under development by our commercial partners, in major global crops, including rice, wheat, soybean, cotton, canola, sugar beets, sugarcane, sorghum, vegetables, turf grass, and multiple forestry species. Specific crops, collaborators, stages of development, and target markets for our NUE technology are shown in the following table.



Phase: D=Discovery; 1=Proof of Concept; 2=Greenhouse / Early Field Trials; 3=Additional Field Trials / Product Development; 4=Regulatory / Pre-Commercial; 5=Commercialized Non GM

AU=Australia, EU=European Union, FSU=Former Soviet Union

Field trial data to date in multiple major commodity crops has shown yield improvements attributable to our NUE trait of greater than 10%. For example, the International Center for Tropical Agriculture, or CIAT, an independent research organization, has conducted field trials of NUE in a major type of rice for three years (2012, 2013, and 2014) under both lowland (flood irrigated) and upland (rain irrigated) locations. Of the six NUE rice lines tested, two consistently showed significant yield benefits across all field trials and treatments. The leading line out-yielded the control by an average of 27% over three years for the two locations and for three rates of nitrogen fertilizer in the

lowland location. The table below summarizes the average yield increase over three years, relative to the control, for the two lead lines, as reported by CIAT.

Production Environment	Nitrogen Application Rate (% of normally applied N)	NUE Rice vs. Control #1 (% yield increase)	NUE Rice vs. Control #2 (% yield increase)	NUE Rice Mean (% yield increase)			
	0%	25%	24%	25%			
Lowland	50%	23%	29%	26%			
	100%	26%	25%	25%			
Upland	50%	27%	34%	30%			
	Mean	25%	28%	27%			

NUE Rice Field Trial Results 2012-2014 (increase in grain yield)

We have also created a methodology to quantify and document changes in greenhouse gas emissions resulting from changes in nitrogen use. This methodology, approved by the Intergovernmental Panel on Climate Change in 2012, is the first of its kind to link crop genetics with carbon emissions. We believe this may encourage the adoption of crops with NUE technology by enabling farmers to further increase revenue through the sale of carbon credits.

Water Use Efficiency (WUE)/Drought Tolerance

Our WUE trait technology enables plants to better tolerate two distinct types of stress: reduced or inconsistent water and severe drought. The WUE trait has been demonstrated to improve crop yield under conditions of episodic water stress and to help crops recover from severe drought conditions. A related but distinct technology, Drought Tolerance, helps plants maintain yields under conditions of prolonged water stress.

In 2012, the United Nations Educational, Scientific, and Cultural Organization, or UNESCO, reported that modern agriculture is highly water intensive, using approximately 70% of world water withdrawals. UNESCO also estimates that future global agricultural water consumption will increase by about 19% by 2050 and could be even higher if crop yields and the efficiency of agricultural production do not improve dramatically. The irregular availability of suitable water is one the leading causes of reduced crop productivity globally. Loss due to drought in the United States, as reported to the USDA Risk Management Agency, averaged \$4.7 billion over the past five years and was \$12.9 billion in 2012. Water-limiting conditions can result from prolonged drought, leading to severe reductions in crop yields, or can result from periodic dry conditions, leading to reduced crop yields. Whenever water limitations occur, economic losses, and impairment of the food supply result.

Our WUE trait technology was jointly discovered by researchers at the University of California, Davis and Technion—Israel Institute of Technology. We hold an exclusive, global license to the technology, with sublicense rights, for use in all crops. Target crop markets for WUE technology include most major crops, such as rice, wheat, corn, soybean, sugarcane, cotton, and canola. Target geographies are global, based on regions where water availability can limit productivity in the target crops. Our Drought Tolerance technology was discovered by researchers at National Scientific and Technical Research Council (Argentina), and further developed by Bioceres, S.A. We hold an exclusive license to this technology for use in wheat globally outside of South America. Verdeca, our joint venture with Bioceres, Inc., holds exclusive global rights and is developing and commercializing this technology in soybeans.

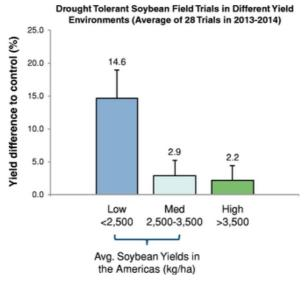
Our WUE technology has now been incorporated, or is under development by our commercial partners, in major global and secondary crops, including those shown in the following table. Our Drought Tolerance technology is being applied in wheat, and soybeans with this technology are in the

regulatory approval process in Argentina. Specific crops, collaborators, stages of development, and target markets for our WUE and Drought Tolerance technologies are shown in the following table.



Phase: D-Discovery; 1=Proof of Concept; 2=Greenhouse / Early Field Trials; 3=Additional Field Trials / Product Development; 4=Regulatory / Pre-Commercial; 5=Commercialized * Non GM

Greenhouse and field trials of our WUE traits have been completed in agronomic crops such as rice, cotton, peanuts and alfalfa. We are currently working with collaborators in additional crops, including wheat, sorghum, sugar beets, sugarcane, and multiple tree species. Recent collaborator results in rice show significant yield improvement under water-limited conditions. Our Drought Tolerance technology is most advanced in soybeans under our Verdeca joint venture. Multiple seasons of field trials under reduced yield conditions that represent the average yield of soybean production in North and South America have shown yield improvements relative to controls of up to 14%, with no decrease in yield under optimal conditions, as illustrated in the following chart.




Salinity Tolerance

Our Salinity Tolerance trait allows plants to produce increased yields under conditions of elevated salinity and is applicable to a wide range of crops, including wheat, rice, soybean, cotton, and vegetables. Our salt-tolerant plants have also been demonstrated to bind excess salt from the soil into the plant, potentially providing the benefit of rehabilitating salinized land over time.

The global cost of lost crop productivity to salt-induced land degradation is estimated to be \$27.3 billion according to the United Nations Natural Resources Forum. Of the current 230.0 million hectares of irrigated land, 45.0 million hectares, or about 20%, are salt-affected. Crops grown under salt-affected conditions may be inhibited in two ways. First, the presence of salt in the soil reduces the ability of the plant to take up water, leading to reductions in growth rate. Second, if excessive amounts of salt enter the plant, there can be injury to the cells, which may cause further reductions in growth. Modern agriculture is highly water intensive and the ability to manage crops in saline environments will reduce agricultural demand on critical fresh water supplies.

Our most advanced Salinity Tolerance trait technology is being developed based on basic research conducted at the University of Toronto, the University of California, Davis, and the National Institute of Agrobiological Sciences (Japan), all of which have granted us exclusive licenses for all crops. We are conducting early stage research on additional salinity tolerance genes under a research funded agreement with the United States Agency for International Development, or USAID.

Target markets for the Salinity Tolerance trait are those areas where water or soil salinity decrease crop yield. Such areas occur globally where irrigation is prevalent, where ground water supplies are salinized due to seawater intrusion, and where soils are salinized due to mineral deposits. Such areas are common in North America, India, China, additional countries in Asia, Australia, and other major crop production countries. Our Salinity Tolerance trait has been licensed to partners for use in rice, wheat, corn, cotton, canola, sorghum, sugarcane, and vegetable crops. Specific crops, collaborators, stages of development, and target markets for our Salinity Tolerance technologies are shown in the following table.



Phase: D=Discovery; 1=Proof of Concept; 2=Greenhouse / Early Field Trials; 3=Additional Field Trials / Product Development; 4=Regulatory / Pre-Commercial; 5=Commercialized * Non GM

Development in rice and wheat is the most advanced of these crops, and our collaborators have reported successful trials showing yield increases over control varieties of more than 46% in rice, and up to 36% in wheat, under conditions of salinity stress, as shown in the following charts.

Salinity Tolerant Rice Line	Yield increase over control under salinity stress (%)
Α	20%
В	15%
С	16%
D	25%
E	46%
F	10%
Mean	22%

Commercial partner field trial in 2012

Salinity Tolerant Wheat Line	Yield increase over control under salinity stress (%)
A	33%
В	17%
С	36%
Mean	29%

Commercial partner greenhouse test in 2013 - 2014 growing season

Heat Tolerance

Our Heat Tolerance technology program is carrying out discovery research funded by USAID in collaboration with the International Maize and Wheat Improvement Center, or CIMMYT, and the Indian National Bureau of Plant Genetic Resources, or NBPGR. Our work targets metabolic approaches to reduce the heat sensitivity of starch synthesis in wheat and increase membrane thermostability. We are pyramiding the CIMMYT-identified natural genetic diversity that affects membrane thermostability and induced genetic diversity in starch synthesis, developed by us, in order to improve wheat heat adaptation in a fundamental way.

Among major staple crops, global wheat yields may be the most impacted by climate change, according to a number of climate change models. And while wheat is the most drought-adapted of major crops, improving heat adaptation would make wheat a climate resilient staple. Developing countries are both significant producers and importers of wheat. According to CIMMYT, an estimated 1.2 billion poor people depend on wheat and 81% of wheat in the developing world is produced and consumed in the same country. At the same time, wheat accounts for 43% of food imports in developing countries, underscoring the importance of global wheat trade to food security. CIMMYT estimates that demand for wheat will increase by 60% by 2050 in developing countries. As we saw with the global food price crisis in 2008, poor yields in major wheat exporting countries such as Australia can have a significant impact on global prices.

Wheat has been shown to lose three to four percent of yield per degree Celsius above the optimum daytime temperature of 15° C. Since the 1980s, global wheat productivity is estimated to have been reduced by as much as five percent due to increasing temperature, and wheat yields in South Asia could decline about 50% by 2050. Recent research in India suggests that most crop models have underestimated the impact of extreme heat on yield losses by as much as 50%.

This technology is being developed in collaboration with CIMMYT and NBPGR, under funding provided by USAID and is currently in the discovery stage. The initial target crop for this technology is wheat, where the impacts from heat stress are among the most severe of all major crops. Target

commercial geographies are global. It is expected that discoveries under this program are likely to lead to improvements in heat stability of major crops other than wheat as well.

Program	Crop	Collaborator(s)	D	1	Pha 2	ase 3	4	5	Key Markets	
Heat Tolerance	Wheat	USAID, CIMMYT							Global	

Phase: D=Discovery; 1=Proof of Concept; 2=Greenhouse / Early Field Trials; 3=Additional Field Trials / Product Development; 4=Regulatory / Pre-Commercial; 5=Commercialized * Non GM

Herbicide Tolerance

Our Herbicide Tolerance program is currently focused on wheat and we have developed a non-GM source of tolerance to glyphosate, a widely used non-selective herbicide. We believe that the discoveries under this program are likely to result in similar opportunities in other major crops.

According to ISAAA, from 1996 to 2013, herbicide tolerant crops consistently occupied the largest planting area of biotech crops. In 2013 alone, herbicide tolerant crops occupied 99.4 million hectares, or 57%, of the 175.2 million hectares of biotech crops planted globally. For the first 17 years of commercialization (1996 to 2012), benefits from herbicide tolerant crops were valued at \$47.7 billion, which accounted for 41% of global biotech crop value. For 2012 alone, herbicide tolerant crops were valued at \$6.6 billion or 35% of global biotech crop value.

Our Herbicide Tolerance technology is in Phase 3 of development and was developed using our proprietary non-GM research platform, TILLING, which enabled us to find and further develop valuable rare genes within our wheat genetic diversity collection. This work is fully funded by a collaborator who has the option to obtain a non-exclusive commercial license to this trait in certain countries. We retain the right to further license this technology to additional collaborators in global wheat markets.

Testing results to date show clear tolerance in multiple wheat lines to levels of glyphosate herbicide, which may be sufficient to control many weed species in wheat production. Individual glyphosate tolerant wheat lines are being combined via plant breeding to combine sources of tolerance and create products with increasing levels of tolerance.



Phase: D=Discovery; 1=Proof of Concept; 2=Greenhouse / Early Field Trials; 3=Additional Field Trials / Product Development; 4=Regulatory / Pre-Commercial; 5=Commercialized * Non GM

Agronomic Trait Stacks

Trait stacks are combinations of multiple individual traits. Trait stacks can be made by using conventional plant breeding to cross plants with different traits, and can also be made by combining multiple traits in a molecular stack that is then inserted into a target crop. Our collaborators are generally allowed to combine multiple traits of ours either by breeding or molecular stacks. Deep portfolios of agronomic stress tolerance traits are rare in the industry, and the ability to pyramid multiples of such traits is even rarer. In order to validate the efficacy of particular trait stacks, we carry out our own research and field trials.

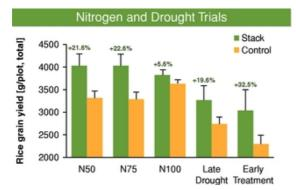
We have developed three molecular trait stacks, and have field-tested them in example crops, as shown in the table below. Efficacy of a trait stack in one crop suggests the probability that the stack

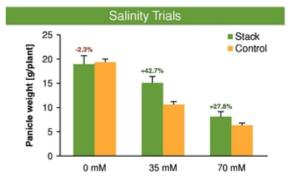
will also work in other key crops. Thus, we believe that our trait stacks have market opportunities well beyond the specific demonstration crops and geographies shown in the table.



Phase: D=Discovery; 1=Proof of Concept; 2=Greenhouse / Early Field Trials; 3=Additional Field Trials / Product Development; 4=Regulatory / Pre-Commercial; 5=Commercial; z=Commercial; 5=Commercial; z=Commercial; z

Our most advanced and tested trait stack—the combination of NUE, WUE, and Salinity Tolerance—has been field tested in rice over multiple seasons. We have tested this trait stack under varying levels of nitrogen, water availability, and salinity. Rice plants with this stack out-yielded control plants by five to 22% under different levels of nitrogen fertilizer, by 19 to 32% under different types of water stress, and by 27 to 42% under high salinity conditions. The table below summarizes the results from a field trial conducted by us in 2012, with similar results obtained in a field trial conducted in 2013.





Agricultural Product Quality Traits

Gamma Linolenic Acid (GLA) Oil

Under the license agreement we have with Abbott, we developed a new source of vegetable oil with very high levels of the fatty acid gamma linolenic acid (GLA). Our GLA safflower oil product has the highest concentration of GLA available in any plant oil at 65%; conventional plant oils range from 10 to 22% GLA. We sell the oil to manufacturers of nutritional supplements, medical foods, and other products.

GLA has multiple clinically-demonstrated nutritional and medical benefits, including anti-inflammation, improved skin condition, and healthy weight management. Multiple parties had expressed commercial interest in incorporating an enhanced GLA oil into their food and medical products, where conventional sources of GLA are not sufficiently concentrated to deliver amounts that are cost and performance effective.

Against a commercial target of 40% GLA concentration, we developed, deregulated, and commercialized GLA safflower oil containing up to 65% GLA concentration in less than six years. This is significantly less than the 13 years it takes, on average, to commercialize a seed using advanced breeding or biotechnology, according to Phillips McDougall.

We produce GLA safflower oil by contracting with farmers in Idaho and process the seed under contract with a manufacturer in California to make refined oil. We sell GLA safflower oil under the brand name Sonova with multiple concentrations and formulations. Our markets are nutritional supplements, medical foods, and pet foods. Our key customers include significant participants in those markets, such as GNC, Lindora Nutrition, and others.



Phase: D=Discovery; 1=Proof of Concept; 2=Greenhouse / Early Field Trials; 3=Additional Field Trials / Product Development; 4=Regulatory / Pre-Commercial; 5=Commercialized * Non GM

Arachidonic Acid (ARA) Oil

Our Arachidonic Acid (ARA) Oil has high levels of the fatty acid ARA, which is a key ingredient in infant nutrition products, where it provides benefits such as fostering infant eye and brain development. We estimate the global market for ARA at \$160 million and believe that our ARA product will cost significantly less than currently available sources of ARA.

Our ARA Oil is being developed under agreements with Abbott and DuPont Pioneer, each of which licensed intellectual property to us for this program. In exchange for licenses to intellectual property, these agreements provide product access rights to Abbott and DuPont Pioneer, as well as certain royalty payments on product sales to third parties.

Our ARA Oil is in Phase 3 of development. We have multiple safflower lines with oil compositions that offers the opportunity of being a direct replacement for current sources of ARA in infant nutrition products.



Phase: D=Discovery; 1=Proof of Concept; 2=Greenhouse / Early Field Trials; 3=Additional Field Trials / Product Development; 4=Regulatory / Pre-Commercial; 5=Commercialized * Non GM

Enhanced Quality Grains

We have multiple programs aimed at developing wheat and other small grains with improved nutritional qualities. One such program generated bread and pasta wheat lines with high levels of resistant starch. Resistant starch increases the fiber content of wheat and reduces glycemic index, which are both desirable nutritional qualities. A second program increases specific quality targets in wheat, and is funded by Ardent Mills, which combines the operations of ConAgra Mills and Horizon Milling, a Cargill-CHS joint venture. A third program, funded by the National Institutes of Health, or NIH, is aimed at reducing gluten in wheat and other grains. All three of these programs utilize our proprietary TILLING platform, and resulting products are non-GM.

Our resistant starch wheat provides a source of wheat with inherently high levels of resistant starch, increasing the fiber content of the food product without the need for additives from other sources such as corn, potato and cassava. Resistant starch is a key product in two market segments: dietary fiber additives and modified starch additives. According to MarketsandMarkets, the fiber additives market was estimated to be \$2.2 billion in 2013 and the modified starch market was estimated to be \$12.8 billion in 2012. Major growth in these markets is being driven by the convenience health food sector and functional foods. Flour from the resistant starch wheat lines has been tested in bread and pasta applications with favorable ratings and is being tested in additional bakery products with

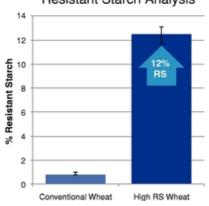
industrial partners. We have a range of potential products that are being evaluated for the optimal product quality and agronomic characteristics.

The gluten-free market was estimated to be \$486.5 million in 2013 by Euromonitor. This figure only includes products that have been formulated to replace wheat flour and does not include products that are naturally gluten free or have undergone minor formulation changes. Consumers in this market are composed of people with celiac disease (approximately 1% of the population), people with non-celiac gluten intolerance (approximately 6% of the population) and people who choose to eat less gluten because they are in households with individuals with a gluten-free diet or choose to eat gluten-free food. Our wheat with reduced gluten will provide options for wheat products in the low gluten product category and additional options for blending wheat flour to meet the U.S. Food and Drug Administration, or FDA, standard for gluten-free products.

Program	Crop	Collaborator(s)			Ph	Key Markets			
Fiogram	Сюр	D	1	2	3	4	5	Rey markets	
Resistant Starch*	Wheat								Global
Grain Quality*	Wheat	Ardent Mills							Global
Low Gluten*	Wheat								Global

Phase: D=Discovery; 1=Proof of Concept; 2=Greenhouse / Early Field Trials; 3=Additional Field Trials / Product Development; 4=Regulatory / Pre-Commercial; 5=Commercialized * Non GM

Our Resistant Starch Wheat program has achieved significant increases in the resistant starch content of both bread and pasta wheat types. Results for bread wheat are shown in the following graph.



Resistant Starch Analysis

Postharvest Quality

Our postharvest quality program for tomatoes has resulted in tomato lines with significantly increased postharvest storage life. These tomato lines were developed using our proprietary TILLING platform and are non-GM. Our early research program was funded by the U.S. Department of Defense, due to their interest in being able to procure quantities of fresh fruit with extended storage life for deployment on board ships and submarines and overseas. The global market for fresh tomatoes is estimated by the FAO at \$84.5 billion per year. Our initial collaborator for this product is Bioseed, a

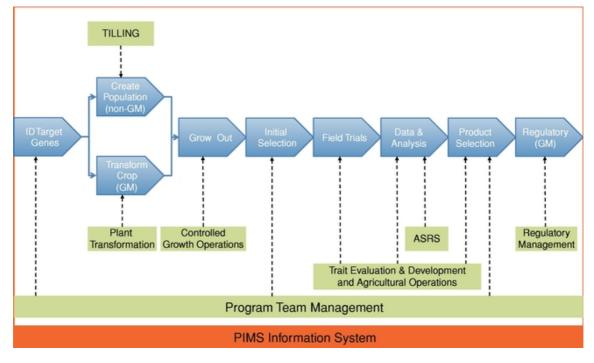
vegetable seed company based in India, and the product is in Phase 4 of development. Additional collaborations in North America are in development.



Phase: D=Discovery; 1=Proof of Concept; 2=Greenhouse / Early Field Trials; 3=Additional Field Trials / Product Development; 4=Regulatory / Pre-Commercial; 5=Commercial; development; 4=Regulatory / Pre-Commercial; 5=Commercial; development; 4=Regulatory / Pre-Commercial; development; develop

Our Product Development Capabilities

The diagram below illustrates the key steps in our technology identification and product development process.



Identification of New Technology Programs

Because our business model is based on leveraging upstream investment in basic research to expand our product development pipeline, we actively seek out and participate in collaborative programs with external partners for the early-stage exploration and identification of promising plant technologies, particularly those related to abiotic stress tolerance in plants. The results of these collaborations directly feed innovation and often drive the progress of our ongoing programs. Some of these key early-stage collaborations include programs with the Center of Excellence in Plant Cell Walls (Australia), the University of Adelaide (Australia), CIMMYT (Mexico), the University of California, Davis (United States), Tulane University (United States), the University of California, Berkeley (United States), the International Center for Research in Semi-Arid Tropics (Columbia), the Bangladesh Rice Research Institute (Bangladesh), and ICABIOGRAD (Indonesia). Many of these collaborative programs are funded by U.S. government grants that we have secured either ourselves or in connection with our collaboration partners, including grants by the USAID, the NIH, the National Science Foundation, and the USDA.

Other early-stage technologies are introduced to us by commercial entities engaged in basic research who may be seeking to partner with us to advance their discoveries to further validation and product development. In some cases, such commercial entities are technology start-ups, and in other cases they include some of the largest companies involved in agricultural and food technology research.

We have a formal team and process for evaluating new technology opportunities. This team has multi-disciplinary membership, and reviews promising new technologies with regard to mission fit, scientific feasibility, intellectual property, business opportunity, and other considerations. Generally, we accept less than 10% of the potential opportunities we evaluate. Once a promising new trait technology has been accepted, we negotiate an agreement with the technology provider that, at a minimum, enables us to further evaluate the technology for a suitable period of time, or, in some cases, secures rights that enable full research and commercial exploitation of the technology.

Technology Evaluation

Our technology program teams include multiple Ph.D.-level scientists who are leaders in their respective fields. These teams contribute to the initial evaluation of new technologies and are responsible for development of technologies brought onboard. Each of our technology programs involves multiple gene, trait, and crop targets, and our process focuses on rapid development of the most promising combinations. In the development of any particular technology, we carry out a series of steps including the direct evaluation of target gene function, and the specific evaluation of results in key representative crop species. While common core scientific services are provided by specialized groups, the technology program team manages overall progress and remains directly involved throughout the development cycle, including by providing scientific and development support to our collaborators.

GM and Non-GM Product Development Platforms

Transformation—GM Traits. For projects involving GM traits, the genetic construct for insertion into plants is designed and built by the relevant program team, and then the gene transfer step is accomplished by our plant transformation functional group. This group consists of six members with more than 100 years of combined experience in plant transformation. The group has developed a complete physical and methodological infrastructure at our laboratory facility in Davis, California, to efficiently transfer genetic materials into key crop species. Our plant transformation team has demonstrated transformation capabilities in all primary and some secondary agricultural crops, including rice (japonica, indica, and NERICA types), wheat, corn, canola, cotton, soybean, safflower, barley, sorghum, alfalfa, tomato, and grapes.

Targeting Induced Local Lesions in Genomes (TILLING)—Non-GM Traits. Our proprietary TILLING platform enables us to develop value-added crops without the use of GM methods. The TILLING platform is primarily managed by a dedicated team of scientists at our laboratory in Seattle, Washington. TILLING technology was originally invented by a member of our science team and utilizes specialized laboratory equipment to carry out high-throughput allele screening of DNA samples from genetic diversity populations created in major crops. Our populations include wheat, rice, soybean, canola, tomato, and lettuce. These populations include numerous native and induced gene function alterations, which can be discovered and exploited rapidly at low cost and with minimal regulatory requirements. While the TILLING approach is also practiced elsewhere, we believe that the combination of our specialized background in the technology, highly refined skills in developing and screening genetic diversity plant populations, and proprietary TILLING software makes us the leader in commercial applications of TILLING.

Controlled Growth Operation. Our controlled growth operations group manages our growth chamber facility, where plants transitioning out of the plant transformation group are grown under

precisely controlled conditions, and our greenhouse facility, consisting of 25,928 square feet of high quality greenhouse space, both at our headquarters in Davis, California. The controlled growth operations group uses these facilities to manage plant experiments and grow-outs under rigorously controlled conditions. They also carry out the initial seed increases and first stages of plant breeding for some projects. For certain projects, such as those relating to oil quality and resistant starch wheat, this group also manages crop breeding programs to develop plant varieties for the production of commercial products.

Field Trials and Commercial Production. Our trait evaluation and development group has extensive field and specialized statistical analytical capabilities, and is based in our Davis, California facility and has remote field operations in American Falls, Idaho and Brawley, California. The group also conducts field trials throughout the United States with specialized contractors, and elsewhere globally with our collaborators. This group also works actively with our commercial and joint venture partners to support their field trial execution and data analysis.

Our agricultural operations group manages late-stage and regulatory field trials and, in the case of GLA safflower, commercial crop production. Late-stage field trials are intended to develop extensive data on a limited number of potential commercial plant varieties. These trials may be used to test new varieties developed by our collaborators containing our traits, and to test our own commercial varieties for oil quality and grain quality programs. Similarly, regulatory trials develop data for use in submissions for regulatory review and may involve plant varieties developed by our collaborators or our own oil quality and grain quality programs.

Regulatory Data Generation. Our Analytical Services and Regulatory Science, or ASRS, group, located at our Davis, California facility, develops data for use in product selection and validation, certification of Sonova product specifications, and regulatory submissions. These data are generated from specialized analyses performed internally and externally under contract. The resulting data support regulatory submissions and provide core trait data to our collaborators for use in their crop-specific regulatory applications. The instrument-intensive work of the ASRS group provides automated DNA preparations, genomic blot analyses, lipid profiling, metabolomics, and protein purification services for us and our collaborators.

Biological Materials Inventory and Tracking. Our proprietary Pedigree and Inventory Management System, or PIMS, tracks the genetic, phenotypic, and location information for all of our plant materials. PIMS encompasses genetic elements such as genes and promoters, GM seeds, and plant material received by us, as well as seeds and plants developed by us and used in trait development. The performance of our plant materials is recorded through a variety of laboratory and field observations, and the data are stored within PIMS. The location of all plant materials is tracked throughout the plant life cycle. This includes specific seeds planted within a specific plot of a specific field trial, harvest, seed storage location, and use by, or distribution of plant material to, our collaborators or elsewhere. PIMS interfaces with our Biotechnology Quality Management System, or BQMS, to manage all movement and release of regulated GM plant materials. This ensures that all of our plant materials are accounted for, tracked, and inventoried, which enables us to maintain control over and documentation of all plant materials.

Regulatory Matters

Our regulatory management group provides regulatory services for all of our product development programs, as well as for joint ventures and selected collaborations. These services include establishing protocols, completing regulatory permits as necessary, and monitoring regulatory and stewardship compliance for all products at all stages.

Our regulatory group includes key employees who are directly responsible for leading all regulatory agency interactions and providing tactical and strategic regulatory direction. Our group collectively has more than 70 years of regulatory experience, with nearly 60 years of direct involvement in the development and approvals of GM crops. Members of our regulatory group were responsible for completing the first FDA and USDA deregulation of a GM whole food. The interactions and processes associated with these first USDA and FDA processes established benchmarks for the regulation of GM products that remain applicable today.

In addition to our core regulatory management group, we employ a group of scientists, our ASRS group, dedicated to data generation in support of regulatory filings. Our regulatory management and compliance activities encompass three broad categories: stewardship, authorization, and deregulation. In the United States, these activities are regulated by various government agencies, including the USDA, the FDA, and the U.S. Environmental Protection Agency, or EPA.

Stewardship

Stewardship, or the careful and responsible management of assets, forms the foundation of our regulatory compliance programs associated with GM plants. Our stewardship framework for GM plants is defined by government regulations and related internal policies. The USDA requirements and internal procedures for regulatory stewardship are embodied in our Biotechnology Quality Management System, or BQMS, which was developed by us and approved by the USDA Animal and Plant Health Inspection Service, Biotechnology Regulatory Service.

Our BQMS program was developed to address all conditions required under USDA authority to ensure containment of regulated plant material. The BQMS includes standard operating procedures, or SOPs, recording and reporting forms, instructions for managing all compliance related activities, and training requirements for all individuals handling GM plant materials. SOPs are highly detailed and consider all elements of each relevant activity or process. Each field trial site is accompanied by a field compliance guide and record containing multiple SOPs and associated forms for each activity. For example, a GM wheat trial requires 19 SOPs and associated verification forms.

Our BQMS is audited annually both internally and independently by an auditor trained and supervised by the USDA. Since our BQMS program was first recognized by the USDA in 2011, each annual independent audit has confirmed that our program is functioning as intended. Our BQMS manager has attended BQMS training programs at the request of the USDA to assist in training personnel at other companies, to share our experience and the SOPs that form the basis of our program.

Compliance with the specific parameters of regulatory requirements is only one element of stewardship. Additional activities within each functional group throughout the company are integral to the overall stewardship program. Each of our employees is trained on, and must comply with, relevant stewardship guidelines as defined and described in our BQMS.

Authorization

The USDA Biotechnology Regulatory Service, or BRS, has legal and regulatory authority over the movement and release of GM plants and seeds. "Movement" includes movement of regulated GM plant material between states and the importation of regulated GM plant material from outside the United States. "Release" includes field trials of any size and any other use of regulated GM plant material outside of contained greenhouses.

We have obtained over 180 authorizations from the BRS for the movement, importation or release of GM plants under development. General and specific conditions to maintain containment during all



activities associated with the movement or release are a requirement of each authorization. These conditions are defined and applied in the context of the BQMS.

Deregulation

Our business is subject to regulations related to agriculture, food and the environment. Plant products produced using GM technology are subject to laws and regulations in countries where the plants are grown and in countries where the GM plant-derived food and feed are consumed by humans or animals. Commodity products utilizing our GM traits may require approvals in multiple countries prior to commercialization, whereas our identity-preserved GM products (for example, GLA safflower and resulting Sonova products) may require approvals only in the limited geographies where the products are marketed and sold. Such products must be appropriately channeled in the food and feed markets to ensure that the products are not exported to geographies where necessary approvals have not been obtained.

U.S. Regulatory Agencies

U.S. Department of Agriculture. We must obtain USDA authorizations and permits in order to conduct the field releases of regulated materials that are necessary to advance the development of GM crops. Obtaining such authorizations and permits is generally routine and delays impacting the planned movement or release of GM material are uncommon. The USDA provides detailed regulations and guidance for obtaining a so-called "*Determination of Deregulated Status*," which authorizes the commercial and uncontained growing of GM plants. For regulated GM plants, the USDA requires that a company petition the agency to demonstrate that the product is unlikely to pose a risk. Based on the information provided, the USDA prepares an Environmental Assessment, or EA, and/or an Environmental Impact Statement, or EIS, in order to make its determination. These procedures afford the public an opportunity to submit written comments on the draft EA or EIS for consideration by the USDA before the final version of the EA or EIS is published. For any GM plant product, there may be delays or requests for additional information based on the USDA's review or the public comments. Submissions received by the USDA from all applicants in August 2011 and thereafter averaged 27 months to completion; however, the USDA has announced proposed rules intended to significantly shorten this time period.

U.S. Food and Drug Administration. The FDA is responsible for food safety under the Federal Food, Drug and Cosmetic Act. The FDA recommended in its 1992 *Statement of Policy: Foods Derived from New Plant Varieties* that developers of GM plant products consult with the agency about the safety of GM products under development. In 1996, the FDA provided additional guidance to the industry on procedures for these consultations. These procedures require a developer intending to commercialize a food or feed product derived from a GM plant to first meet with the agency to identify and discuss relevant safety, nutritional, and other regulatory issues regarding the product. Subsequently, the developer must submit to the FDA a scientific and regulatory assessment supporting proposed product safety. The FDA evaluates the submission and engages with the developer to resolve any questions, requests for additional data, or other informational requirements. Once the FDA has determined that all requirements have been satisfied, the FDA concludes the consultation process by issuing a letter to the developer acknowledging completion of the consultation process with the addition of the product to the list of completed consultations on the FDA website. The completed consultation acknowledges product safety for use as food and feed. To date, over 150 GM products have completed this process. This process may have delays if the FDA requires additional data and information for its consultation and to resolve any questions the Agency may have. The FDA completed nine consultations in 2013 and 2014, with consultation time periods ranging from 13 to 40 months and averaging 21 months from first submission to conclusion.

Environmental Protection Agency. Certain products may also be regulated by the EPA, including plants that contain a plant-incorporated protectant, such as a pesticides or herbicide, or plants engineered to be treated with industrial chemicals.

International Regulation

Commercialization of GM crops in the United States requires approvals in those jurisdictions into which resulting products will be imported. The laws and regulations for GM plant products are well defined in many commercially significant jurisdictions, including Australia, South America, India and the European Union, and are evolving in others, such as Africa and China. Typically, our collaborators are responsible for obtaining all regulatory permits and approvals relevant to product development and commercialization in their licensed countries and for generating crop and transformation event-specific data required by jurisdictions of interest. We provide basic safety data on trait expression products in accordance with generally accepted standards and may serve as a regulatory consultant and participate in the design regulatory data generation protocols and development of regulatory submissions beyond the basic safety data package. In certain countries, we may develop strategic business relationships or employ independent consultants with geography-specific knowledge and expertise to support and obtain required approvals.

Intellectual Property

We rely on patents and other proprietary right protections, including trade secrets and contractual protection of our proprietary know-how and confidential information, to preserve our competitive position.

As of September 30, 2014, we owned or exclusively controlled 115 issued patents and 44 pending patent applications worldwide. As of this date, we owned 6 and exclusively in-licensed 19 U.S. patents and we owned seven and exclusively in-licensed one pending non-provisional U.S. patent applications relating to our trait technologies and business methods. Also, as of this date, we owned 11 and exclusively in-licensed 79 foreign patents and owned 16 and exclusively in-licensed 20 pending foreign patent applications. With respect to all of the foregoing patent assets, our exclusive licenses afford us control over the prosecution and maintenance of the licensed patents and patent applications. These numbers do not include in-licensed patents for which we either do not have exclusive rights (such as certain enabling technology licenses), or for which we have exclusive rights only in a limited field of use and do not control prosecution and maintenance of the licensed patents.

As of September 30, 2014, we had nine registered trademarks in the United States. As of this date, we also had eight registered trademarks and had one trademark application pending in various other countries.

We also have entered into in-license agreements enabling the use and commercialization of our traits, including NUE, WUE, and Salinity Tolerance, and certain products that we have commercialized or are under development, including GLA safflower oil and ARA safflower oil. Under these licensing arrangements, we are obligated to pay royalty fees on sublicense revenue and net product sales ranging between low single digit percentages and percentages in the mid-teens, subject in certain cases to aggregate dollar caps. The exclusivity and royalty provisions of these agreements are generally tied to the expiration of underlying patents. After the termination of these provisions, we and our collaborators may continue to produce and sell products utilizing the technology under the expired patents. While third parties thereafter may develop products using the technology under the expired patents, in many cases, we have incremental patent rights covering our most important technologies, which we believe mitigate the impact of the expiration of these patents, or the related exclusivity provisions, on our business.

We also have numerous in-licenses relating to enabling technologies utilized in our development programs, such as transformation methods (e.g., Japan Tobacco, DuPont Pioneer), promoters (e.g., Dow, Louisiana State University) and selectable marker technologies (e.g., Bayer). These in-licenses are non-exclusive and include some combination of upfront and annual license fees, milestone fees, and commercial royalty obligations consisting of low single-digit percentages, or in one instance, a low single-digit dollars per acre fee.

Below is a summary of those in-license agreements that we believe are most significant for our product development programs.

University of Alberta. We hold an exclusive license from University of Alberta to the patent portfolio that formed the basis of our NUE program, which began in 2002. In exchange for an upfront license fee, royalties on sublicense revenues and net product sales (which are capped at an aggregate amount in the mid-seven figures), and subject to the University's right to perform academic research using the technology, we exclusively control all research, development, commercialization and sublicensing of the patented technology globally for all crops.

Blue Horse Labs. In conjunction with a sponsored research and development agreement entered into in 2003, we obtained an exclusive license from Blue Horse Labs, an affiliate entity of our majority stockholder, Moral Compass Corporation, for technology related to several of our development programs. Under the sponsored research and development agreement, Blue Horse Labs has an ownership right in patents covering technology that was developed using Blue Horse Labs funds, including certain NUE and GLA safflower patents. In the corresponding license agreement, in exchange for a single-digit royalty on net revenues and management of all aspects of the patent portfolio, we exclusively control all research, development, commercialization and sublicensing of the patented technology globally for all crops.

University of California. Our WUE technology was developed under an exclusive option agreement with the University of California, pursuant to which we exercised our right to secure an exclusive license in 2010. In exchange for an upfront license fee, license maintenance fees, and royalties on sublicense revenues and net product sales, we exclusively control all for-profit research, development, commercialization and sublicensing of the patented technology globally for all crops.

University of Toronto. We hold an exclusive license from University of Toronto to the patent portfolio that forms the basis of our salinity tolerance program. In exchange for an upfront license fee, a low single-digit royalty on revenues, and payment of all costs associated with the patent portfolio, and subject to the University's right to use the technology for research and teaching purposes, we exclusively control all for-profit research, development, commercialization and sublicensing of the patented technology globally for all crops.

Abbott. We entered into a license and development agreement with Abbott in 2003 under which we have been granted limited exclusive rights to Abbott's portfolio of U.S. and foreign patents relating to the development of plant-based sources of GLA, ARA, and essential fatty acids. Under this agreement, we provide Abbott with preferential access to commercial products from our GLA and ARA safflower programs, as well as the right to receive low single-digit royalty payments on product sales to third parties, in exchange for the licenses to Abbott's intellectual property rights.

Key Collaborations

Since our founding in 2002, we have established numerous trait collaborations and have developed deep relationships with industry-leading seed and consumer product companies. Our partnerships with global strategic seed and consumer product players enable us to further participate in the development and commercialization of innovative products that promise to play significant roles in improving global crop efficiency and enhancing human health. The results of these collaborations directly feed



innovation and drive the progress of our ongoing programs. Moreover, the expertise and opportunities created by the collaborations represent important assets to our business. While our collaboration-focused business model has resulted in numerous strategically significant relationships, below is a summary of selected collaborative partnerships that we view as key to the achievement of our near-term and mid-term business objectives.

Mahyco

We have multiple collaborative agreements with Mahyco covering more than 15 programs, using our most advanced traits in multiple major crops crops and have been working with Mahyco as a key partner since 2008. Our collaborations in NUE rice and salt tolerant rice are in advanced stages of development.

Under our various agreements relating to our NUE, WUE, and Salinity Tolerance traits, Mahyco has exclusive research and commercial rights in all licensed geographies and must timely meet certain diligence milestones in order to maintain their exclusivity. Each of our collaboration agreements with Mahyco includes an upfront technology access fee, technical and regulatory milestone fees, and once products utilizing our traits are commercialized, we are entitled to receive a portion of the commercial value of seeds sold by Mahyco incorporating our traits. Mahyco is entitled to offset some of these fees against outstanding convertible promissory notes issued by us. Rights to new intellectual property developed under a collaboration agreement are owned by the inventing party or parties.

Vilmorin & Cie (Limagrain)

We selected Limagrain as our strategic partner and collaborator in wheat—the world's largest crop by area grown and the third most valuable at \$186.4 billion annual value—due to their position as the leading global breeder and marketer of wheat seeds. In 2009, we executed an agreement with Limagrain under which we partnered to develop and commercialize NUE wheat in all countries of the world except Australia, India, Pakistan, Bangladesh and Sri Lanka. Under our agreement, Limagrain has exclusive research and commercial rights in all licensed geographies except North America and South America, in which we retained co-exclusive rights, and Limagrain must timely meet diligence milestones to maintain exclusivity. Our agreement with Limagrain includes an upfront technology access fee, annual maintenance fees, and technical and regulatory milestone fees, and once an NUE wheat product is commercialized, we are entitled to receive a portion of the commercial value of the trait in the marketplace. Limagrain owns rights to new intellectual property it develops that is based on our NUE technology, but Limagrain has agreed not to assert its rights in any way that limits our ability or our other collaborators' ability to use our NUE technology in crops other than wheat. We and Limagrain have since coordinated with collaborators in Australia to align development efforts in NUE wheat on a global basis.

In 2010, we further expanded our relationship with Limagrain from collaborator to stockholder and joint venture partner. Contemporaneously with Limagrain's \$25 million equity investment in our company, we formed Limagrain Cereal Seeds LLC, a joint venture company focused on the development and commercialization of improved wheat seed in North America, of which a U.S. wholly-owned subsidiary of Limagrain owns 65% and we own 35%. This joint venture strengthens a close strategic relationship between us and Limagrain, and increases the share of net trait value that we will recognize on traits commercialized in wheat.

As a key strategic partner, Limagrain has a right of first offer to license—on an arm's-length basis—new technologies that we develop or acquire that are applicable to wheat or barley. This right of first offer extends to Limagrain Cereal Seeds for the United States and Canada. Pursuant to the right of first offer, we formed a global collaboration with Limagrain and Limagrain Cereal Seeds in 2011 to develop and commercialize WUE wheat. Our agreement with Limagrain and Limagrain Cereal Seeds

includes an upfront technology access fee and technical and regulatory milestone fees, and once a product is commercialized, we are entitled to receive a portion of the commercial value of the WUE trait in the marketplace.

Bioceres

In 2012, we partnered with Bioceres, an Argentina-based technology company, to form Verdeca LLC, a U.S.-based joint venture company engaged in the development and deregulation of soybean traits, of which we own 50%. We selected Bioceres as our partner in soybeans—the world's fourth largest crop by area grown and the fourth most valuable at \$119 billion annual value—due to their desirable trait portfolio, their presence in key South American markets and the significant presence of large soybean growers in their ownership structure.

Our joint venture agreement provides for each of the joint venture partners to license its trait technologies to Verdeca for use in soybeans, with product development and regulatory efforts equitably divided and managed by us and Bioceres under standalone service agreements that are executed annually. The first product in the Verdeca pipeline is a drought and abiotic stress tolerance trait that has already completed extensive validation trials and is now in the regulatory phase of development. This trait has been demonstrated to confer a seven to 16% yield advantage over conventional soybeans grown under the same suboptimal conditions. Verdeca's pipeline also includes our NUE and WUE technologies, which are combined in a two-trait stack that will be further stacked with the initial drought and abiotic stress tolerance trait discussed above. Verdeca has successfully negotiated favorable market access in South America through established players and is working on adding market channel partners in the United States, India and China.

In addition to those agreements with Bioceres directly associated with Verdeca, we also have negotiated exclusive access to Bioceres' drought and abiotic stress tolerance trait for use globally, outside of South America, in wheat. Our agreement with Bioceres provides for sharing of trait value once a product is commercialized.

Scientific Advisory Board

We maintain a scientific advisory board consisting of the members identified below. Our scientific advisory board meets on a quarterly basis and is comprised of industry and academic experts that have extensive experience in the analysis, research and development, and commercialization of biotech plants, including experience relating to discovery, transformation, and field trials. We consult with our scientific advisory board on a variety of matters pertaining to our current and future pipeline of products in development, including, for example, trait selection and development, transformation and TILLING methodologies, field trials, regulatory matters and intellectual property evaluation.

We currently have scientific advisory board that consists of six members as follows:

Eduardo Blumwald, Ph.D. is a professor at the University of California, Davis. Dr. Blumwald's research program is multidisciplinary in nature, combining physiology, biochemistry, molecular biology, genomics, and proteomics. The general objectives of his work are: (i) the cellular and molecular mechanisms that regulate ion homeostasis in plants; (ii) the cellular and molecular mechanisms mediating the responses of plants to abiotic stress (e.g., salt, drought, and heat); (iii) the biochemical and molecular basis of sugar and acid accumulation in fruits; and (iv) the development of genomic and proteomic resources for the improvement of fruit quality. Dr. Blumwald has worked closely with our scientists from the time of his former position with the University of Toronto.

Vicki Chandler, Ph.D. is Chief Program Officer, Science, at the Gordon and Betty Moore Foundation. She studied biochemistry for her undergraduate and doctoral degrees at the University of California, Berkeley, and the University of California, San Francisco, respectively. She then pursued

postdoctoral research at Stanford University and was on the faculty at the University of Oregon and the University of Arizona. Dr. Chandler's research on paramutation, an epigenetic process, has implications not only for corn, which she used for the majority of her research, but also for animal and human genetics and genetic diseases. Dr. Chandler is president of the Genetics Society of America, a member of the National Academy of Sciences, and a member of the National Science Board. Her many honors include the Presidential Young Investigator Award, Searle Scholar Award, and American Association for the Advancement of Science Fellow. She has served on advisory boards and panels for the National Research Council, National Science Foundation, Department of Energy, and National Institutes of Health. Dr. Chandler has chaired numerous conferences and served on the editorial boards of several journals, including Genetics, Plant Physiology, PNAS, and Science.

Luca Comai, Ph.D. is a professor at the Genome Center in University of California, Davis. Dr. Comai's lab is involved in two areas pertinent to breeding. In the first, they study genome regulation, hybridization, and heterosis responses in chromosome copy number variants and interspecific hybridization. In the second, they develop and make available to the plant community a functional genomic discovery tool called TILLING that allows targeted inactivation of genes in crop plants. The research combines plant genetics and genomics with the use of next-generation sequencing and bioinformatics to identify genes responsible for traits of interest as well as to discover and use natural and induced variation. Dr. Comai is known for his pioneering work creating glyphosate tolerant crops, and as a founding scientist in Calgene Pacific, Targeted Growth, Inc., and Tilligen.

Georges Freyssinet, Ph.D. is recently retired after many years in the plant biotechnology industry in France. He is the former CEO of RhoBio, a joint venture between Rhône-Poulenc Agro and Biogemma, and served as the Scientific Advisor for Life Sciences for the RP Group. Dr. Freyssinet is the former director of plant genomics for Aventis, which was later acquired by BayerCropScience. He joined Biogemma in 2003 to lead their genomic and bioinformatics platform, and in 2006 he joined the Scientific Direction of Group Limagrain, serving as Scientific Director from 2008-2011. Dr. Freyssinet is the former CEO of LemnaGene, a biomanufacturing company, and the former CEO of Genective, a joint venture between Groups Limagrain and KWS. Retired since 2014, he continues his independent consulting activities in plant biotechnology.

Jim Petersen, Ph.D. is Vice President for Research at Limagrain Cereal Seeds, a U.S. joint venture between Groupe Limagrain and Arcadia Biosciences, where he currently oversees all U.S. breeding operations. Prior to joining Limagrain, Dr. Peterson spent 27 years in public sector wheat research, including 12 years as the Krondstadt Professor of Wheat Breeding and Genetics at Oregon State University. Dr. Peterson served as Chair of the National Wheat Improvement Committee and is a recipient of the Weatherford Award for Entrepreneurship and Innovation from the College of Business at Oregon State University. He is noted for his fundamental research on wheat end-use quality and GxE interactions impacting quality. Dr. Peterson received his B.S. in agronomy from Washington State University and his M.S. and Ph.D. in agronomy and plant breeding from the University of Nebraska.

Peter Quail, Ph.D is a professor of Plant and Microbial Biology at the University of California, Berkeley where he also serves as Research Director of the Plant Gene Expression Center (U.S. Department of Agriculture/Albany, California). Dr. Quail has been a pioneer in the study of phytochromes, photoreceptor proteins that play a major regulatory role in plant growth and development. Dr. Quail was elected to the National Academy of Sciences in 2004, as a Fellow of the American Association of Science in 2004, and was the recipient of the Stephen Hales Prize, American Society of Plant Biologists, 2008. He received a B.S. and Ph.D. from the University of Sydney, Australia.

Competition

The markets for seed traits and agricultural biotechnology products are highly competitive, and we face significant direct and indirect competition in several aspects of our business. Competition for improving plant genetics comes from conventional and advanced plant breeding techniques, as well as from the development of advanced biotechnology traits. Other potentially competitive sources of improvement in crop yields include improvements in crop protection chemicals, fertilizer formulations, farm mechanization, other biotechnology, and information management. Programs to improve genetics and chemistry are generally concentrated within a relatively small number of large companies, while non-genetic approaches are underway with broader set of large and small companies.

In general, we believe that our competitors generally fall into the following categories:

- Large Agricultural Biotechnology, Seed, and Chemical Companies: According to Phillips McDougall, the leading 11 seed and trait companies as a group invested \$4.1 billion in seed and trait research and development in 2013. This includes conventional and advanced plant breeding, as well as biotechnology trait development. According to Phillips McDougall, only a limited number of companies have been actively involved in new trait discovery, development, and commercialization: Monsanto, DuPont Pioneer, Syngenta, BASF, Bayer, Dow, KWS, and Genective (a joint venture between KWS and Limagrain). Many of these companies have substantially larger budgets for gene discovery, research, development, and product commercialization than we do. Some of these companies also have substantial resources and experience managing the regulatory process for new GM seed traits. Each of Monsanto, DuPont Pioneer, Syngenta, Dow, and Bayer, which accounted for 85% of the 2013 seed trait research and development spend noted above, also have significant chemical crop protection background and businesses. The trait pipelines of these companies are heavily weighted toward biotic stress traits, although they also have significant programs aimed at development of abiotic stress traits. While these companies have internal programs that may compete with our own, they also seek new traits externally and, as such, some of them either currently are, or may in the future be, our collaborators. In addition, some of these companies are currently among our sources for new trait technologies.
- *Smaller Trait Research and Development Companies:* There are a number of small companies that specialize in research and development of agricultural productivity and product quality traits, and we include these among our competitors. We believe that a dozen or more medium and small companies, including Evogene, Ceres, and Keygene, among others, are competitors in our field. We believe that these companies typically focus on a limited number of traits, and do not generally have the product development and regulatory infrastructure necessary to bring traits to market. Therefore, they typically license trait technologies to large industry players with in-house development and regulatory capabilities at a relatively early stage of development.
- Companies Focused on the Development and Commercialization of Microbial Crop Enhancements: The use of microbial products to enhance crop
 performance via application to soil, seed, or to crops directly is an area where increased research and development activity has been underway for the
 past decade or more. We believe that there are more than 20 companies working in this space, ranging from relatively small to relatively large size.
 There have been a number of acquisitions, including Becker Underwood by BASF, and joint collaborations in this space, but multiple independent
 companies remain, including Verdesian, Rizobacter, Biagro, and Bioconsortia. While these companies could be considered to compete with us as their
 products seek to improve crop yields, we believe that such products and our traits may be additive, or synergistic, to our future products in terms of
 increasing crop yields.
- *Companies Focused on Farming Data Management, or Precision Agriculture:* Within the past several years there has been a rapid increase in technologies and companies focused on



acquiring, analyzing, and acting upon data in ways that may improve farm economics via increased crop yield and more efficient management of crop production inputs. Technical approaches include weather prediction and monitoring, high-density field and crop imaging systems, precision field soil and yield mapping, and others. Companies operating in this space are generally small to medium sized, although some have been acquired by very large seed industry players, such as The Climate Corporation, which was acquired by Monsanto, and several have close collaborations with large seed industry players. Small to medium sized companies include Trimble, Planet Labs, Ceres Imaging, Blue River, and others. While these products are potentially competitive with us for increasing crop yields, we believe that such products could also be additive or synergistic with our traits.

Agricultural Research Universities and Institutions: Given the global importance of agriculture, numerous agricultural research universities and institutions around the world focus on basic and applied research aimed at increasing crop productivity. According to the Agricultural Science and Technology Indicators, global public spending on agricultural research and development in 2008 totaled \$31.7 billion, having increased by 22% during the years from 2000 to 2008. Spending in 2008 in high income countries accounted for approximately 51% of the total, while spending in low and middle income countries accounted for 49% of the total. The United States was the largest contributor of public agriculture funding in 2008 with a total investment of \$4.8 billion. Most of this publicly funded research is focused on basic research. Many public research programs aim to understand basic biological processes and do not necessarily engage in further development and commercialization of discovered traits. While these programs are potentially competitive with us, we view them primarily as sources of innovation that fit with our business model. We have an established track record of working closely and effectively with public research programs, including a number from the U.S., Canada, Japan, Australia, Spain, Ireland, and elsewhere.

We believe that we have competitive advantages in our industry. Unlike most medium to small sized companies in our space, we generally do not compete in the area of basic research. Our focus is on development and validation and, therefore, we provide a value-added link by which basic research can be brought to market. Public research institutions provide us with a source of innovative new technologies and traits and, while such basic research programs are competitive with in-house programs at the largest seed and technology companies, global public investment in basic research in 2008 at more than \$31 billion was more than seven times greater than industry spending in 2013. We believe that these public programs are valuable and sustainable sources of new technologies for us and we have earned a reputation in our industry as a trustworthy and effective partner based on our demonstrated ability to manage the development and regulatory processes for GM seeds and capture additional value for ourselves and our basic research collaborators. While internal programs at the largest seed and technology companies to some of these companies, and we have numerous collaborations with many of them. To remain competitive, we plan to pursue multiple strategies, including further building our pipeline of new technologies from basic research programs, increasing the scope and range of our field testing activities, and continuing to protect our intellectual property rights in key jurisdictions globally.

Research and Development

As of September 30, 2014, we had 46 full-time employees dedicated to research and development, nine of whom are development and field personnel focused on demonstration and research field trials. Our research and development team has technical expertise in molecular biology, biochemistry, genetics and genetic engineering, analytical chemistry, plant physiology, plant virology, molecular pathogenesis and soil and water science. Our research and development activities are conducted principally at our Davis, California and Seattle, Washington facilities, with ongoing field trials conducted in American

Falls, Idaho; Brawley, California; and numerous other locations throughout the United States and at locations managed by our collaborators worldwide. We have made, and will continue to make, substantial investments in research and development. Our research and development expenses were \$7.9 million, \$8.4 million, \$3.8 million and \$4.3 million in the years ended December 31, 2012 and 2013 and the six months ended June 30, 2013 and 2014, respectively.

Employees

As of September 30, 2014, we had 75 full-time employees, of whom 12 hold Ph.D. degrees. Approximately 46 employees are engaged in research and development activities, four in business development, three in regulatory management and 22 in management, operations, accounting/finance, legal, and administration. We consider our employee relations to be good. None of our employees are represented by a labor union or collective bargaining agreement.

Facilities

Our corporate headquarters are located in Davis, California, in a facility consisting of approximately 20,775 square feet of office, laboratory, and growth chamber space under a lease that expires on June 30, 2015, pursuant to which we have an option to renew the lease for an additional three-year term. This facility accommodates research and development, operations, analytical services, regulatory, and administrative activities. We also lease approximately 4,381 square feet of office and laboratory space in Seattle, Washington, where our team of scientists executes our TILLING technology platform, under a lease that expires on December 31, 2015, with an option to renew for an additional one-year term. Our administrative offices in Phoenix, Arizona consist of 1,913 square feet under a lease that expires on December 31, 2016 and accommodate finance, legal, and other administrative activities, as well as sales and marketing activities for our Sonova products. We also lease greenhouse space and farm land for agricultural use in Northern California as well as farmland in Idaho. We also lease grain bin and office space in Idaho under a lease that expires on March 3, 2019.

We believe that our leased facilities are adequate to meet our current needs and that, if needed, suitable additional or alternative space will be available to accommodate our operations.

Legal Proceedings

We currently are not a party to any material litigation or other material legal proceedings. From time to time, we may be subject to legal proceedings and claims in the ordinary course of business.

MANAGEMENT

The following table provides information regarding our executive officers and directors as of September 30, 2014:

Name	Age	Position
Eric J. Rey	58	President, Chief Executive Officer, and Director
Vic C. Knauf, Ph.D.	62	Chief Scientific Officer
Steven F. Brandwein	59	Vice President of Finance and Administration
Wendy S. Neal	40	Vice President and Chief Legal Officer
Don Emlay	72	Vice President of Regulatory Affairs and Compliance
Roger Salameh	50	Vice President of Business Development
Zhongjin Lu, Ph.D.	49	Vice President of Product Development
Darby E. Shupp(1)(3)	38	Chairman of the Board of Directors
Peter Gajdos(2)(3)	32	Director
Uday Garg(1)(2)(3)	35	Director
James R. Reis(1)	57	Director
Mark W. Wong(2)(3)	65	Director

- (1) Member of Audit Committee
- (2) Member of Compensation Committee
- (3) Member of Nominating and Governance Committee

Executive Officers

Eric J. Rey is one of our founders and has served as our President and Chief Executive Officer and a director of our company since August 2003. Mr. Rey has managed agricultural research, product development, and commercialization programs for more than 30 years, most of which have focused specifically on food, feed, and industrial products from agricultural biotechnology. Prior to founding our company, Mr. Rey worked as a partner with the Rockridge Group, a management consulting firm focused on the agricultural biotechnology industry. While at Rockridge, Mr. Rey managed the development of strategic partnerships for early-stage companies developing genomic, biopharmaceutical, nutraceutical, crop protection, animal nutrition and health, alternative crop, and industrial products. Prior to his work with Rockridge, Mr. Rey served as Vice President of Operations for the Calgene Oils Division of the Monsanto Company. During his 17 years at Calgene, he was responsible for the establishment and management of the company's operational, product development, and agricultural infrastructure. Mr. Rey holds a B.S. in Plant Science from the University of California, Davis. We believe that Mr. Rey is qualified to serve as a member of our board of directors because of his operational and historical expertise gained from serving as our President and Chief Executive Officer. As one of our founders and the longest serving member of our board of directors, we also value his deep understanding of our business as it has evolved over time.

Vic C. Knauf, Ph.D. has served as our Chief Scientific Officer since June 2005. Dr. Knauf has 30 years of experience in agricultural product and technology development. Prior to joining our company, Dr. Knauf founded Anawah, Inc., a food and agricultural research company focused on the development of value-added whole foods, which we acquired in 2005. Before Anawah, Dr. Knauf served as a Director of Monsanto Food and Nutrition Research and Vice President of Research at Calgene, Inc. Dr. Knauf holds a B.S. in Biology from the New Mexico Institute of Mining and Technology and a M.S. and Ph.D. in Microbiology and Immunology from the University of Washington.

Steven F. Brandwein has served as our Vice President of Finance and Administration since September 2002 and as our Treasurer since June 2014. He previously served as our Secretary from September 2002

until June 2014. Mr. Brandwein has more than 30 years of business, operations and international finance experience in agricultural biotechnology and a range of other industries. Prior to joining us, Mr. Brandwein served as CFO for Rulebase, Inc., an early-stage software company, where he led the finance, accounting, and human resources functions. Before joining Rulebase, Mr. Brandwein spent more than 10 years as an executive with Dial Corporation, including seven years based in London as the Controller for the company's European finance subsidiaries. Mr. Brandwein holds a B.A. in International Relations from the University of Minnesota and a Masters in International Management from Thunderbird School of Global Management.

Wendy S. Neal has served as our Vice President and Chief Legal Officer since October 2008, and has served as our Secretary since June 2014. Ms. Neal has more than 15 years of experience in intellectual property and business law. Prior to joining our company, Ms. Neal was a partner in the Intellectual Property & Technology group at the law firm of Snell & Wilmer L.L.P. and served as our outside counsel. Prior to joining Snell & Wilmer, Ms. Neal worked with the patent team at GE Aircraft Engines and has served in technical roles at companies such as BP Oil, BP Chemicals, and Henkel Corporation. Ms. Neal has also served as Risk Policy Consultant to the American Institute of Chemical Engineers government relations team. Ms. Neal holds a B.S. in Chemical Engineering and a J.D. from the University of Cincinnati.

Don Emlay has served as our Vice President of Regulatory Affairs and Compliance since June 2004. Mr. Emlay has nearly 40 years of regulatory experience with consumer, industrial, and transgenic plant products. Prior to joining our company, Mr. Emlay was an independent consultant and provided counsel in the areas of research, product development, production, and regulatory procedures. Before his work as a consultant, Mr. Emlay served as Vice President of Regulatory Affairs with Calgene Inc. for 13 years. Prior to Calgene, Mr. Emlay worked with Zoecon where he worked exclusively with the EPA in obtaining approvals for the first insect growth regulators to be registered for homeowner and pest control applications. Mr. Emlay holds a B.S in Entomology from San Jose State University.

Roger Salameh has served as our Vice President of Business Development since November 2003. Mr. Salameh has more than 19 years of executive, managerial, and operations experience in agricultural, biotechnology, and food ingredients businesses. Prior to joining our company, Mr. Salameh was a consultant with Rockridge. Before joining Rockridge, Mr. Salameh served as director of business development at Monsanto. Prior to Monsanto, Mr. Salameh served as product manager for Calgene, Inc.'s genetically modified oils business. Mr. Salameh attended New York University where he studied Economics and Political Science.

Zhongjin Lu, Ph.D. has served as our Vice President of Product Development since May 2000. Dr. Lu has 30 years of experience in agronomy, crop genetics and breeding, plant physiology, and agricultural biotechnology. Prior to joining our company, Dr. Lu was the Director of Plant Breeding and Senior Scientist at Seaphire International, Inc., a seawater-based agricultural company in Arizona. Before his work with Seaphire, Dr. Lu worked for Monsanto Company where he was responsible for the project of salicornia genetic improvement for saline agriculture. Prior to Monsanto Company, Dr. Lu was associated with the Jiangsu Academy of Agricultural Sciences. Dr. Lu holds an M.S. in Plant Genetics and Breeding from Nanjing Agricultural University, China, and a Ph.D. in Plant Physiology from Technion—Israel Institute of Technology.

Each executive officer serves at the discretion of our board of directors and holds office until his or her successor is duly elected and qualified or until his or her earlier resignation or removal. There are no family relationships among any of our directors or executive officers.

Non-Employee Directors

Darby E. Shupp has served as chairman of our board of directors since June 2014 and as a director of our company since February 2010, and served as our treasurer from February 2010 until June 2014.

Since January 2010, Ms. Shupp has served as Chief Financial Officer of Moral Compass Corporation, an investment company formed by Dr. John Sperling, the founder of Apollo Education Group, Inc. and one of our founders. Since February 2005, Ms. Shupp has been employed by various entities affiliated with Moral Compass Corporation. She previously worked for Deloitte LLP as an Audit Manager serving clients in the business services, manufacturing, and real estate industries. Ms. Shupp has served as a director of Apollo Education Group since March 2011. Ms. Shupp holds a B.S. in Accountancy from Arizona State University and is a Certified Public Accountant. We believe that Ms. Shupp is qualified to serve on our board of directors due to her management, accounting, and operational experience as an executive and director for public and private companies.

Peter Gajdos has served as a director of our company since May 2014. Since July 2013, Mr. Gajdos has served as a managing director and portfolio manager at CMEA Capital, a venture capital investment firm. He co-founded AgoraSol LLC, a solar development company, in March 2013 and had an active role at the company from March 2013 until June 2013. From September 2012 to December 2012, Mr. Gajdos was a consultant at Silver Lake Kraftwerk, a technology investment firm. From June 2012 to August 2012, he was an intern at Warburg Pincus, a private equity investment firm. From April 2007 to July 2011, Mr. Gajdos worked as an associate at the Virgin Green Fund, a private equity investment firm. He has served as a director of CNano Technology Limited since August 2013. Mr. Gajdos served on the board of Reel Solar Inc. from September 2013 until its acquisition in April 2014. He holds a B.A. in International Business and Finance from the Kenan-Flagler Business School at the University of North Carolina-Chapel Hill and an M.B.A. from the Wharton School of Business at the University of Pennsylvania. We believe that Mr. Gajdos is qualified to serve as a member of our board of directors because of his extensive experience in the venture capital industry and his knowledge of technology companies.

Uday Garg has served as a director of our company since June 2014. Mr. Garg founded Mandala Capital, a private equity fund, in 2008 and has served as managing director and a director since its inception. As part of his duties at Mandala, Mr. Garg serves on the boards of various Mandala portfolio companies and affiliated investment vehicles. Previously, Mr. Garg was a portfolio manager at Duet Group, Altima Partners, and Amaranth Advisors. He began his career as an investment banker in the corporate finance and mergers and acquisitions department of Deutsche Bank. He holds a B.S. in Economics with a concentration in Finance from the Wharton School of Business at the University of Pennsylvania. Mr. Garg has considerable experience in the private equity industry and extensive knowledge of the seed business in India, which provides our board of directors a useful perspective on our business strategy in India.

James R. Reis has served as a director of our company since August 2005. He also served as a director of Apollo Group, Inc. from March 2007 to January 2010. Since 2006, Mr. Reis has been employed by and served as Vice Chairman of Gainsco, Inc., an insurance company. Mr. Reis holds a B.S. in Accounting from St. John Fisher College in Rochester, New York and is a Certified Public Accountant (inactive). We believe that Mr. Reis is qualified to serve as a member of our board of directors due to his financial, accounting, and operational expertise from prior experience as an executive and director for public and private technology companies.

Mark W. Wong has served as a director of our company since May 2006. Mr. Wong was the Chief Executive Officer of Renewable Agricultural Energy Corporation, a private ethanol production company, from 2006 to 2007. From 1999 to 2005, Mr. Wong was the founder and Chief Executive Officer of Emergent Genetics, an international seed company sold to Monsanto Company in 2005. Prior to that time, Mr. Wong founded and managed a series of agricultural and biotechnology companies including Big Stone Partners, Agracetus Corporation, and Agrigenetics Corporation. Mr. Wong also worked as an engineer for FMC Corporation and Chemical Construction Corporation. Mr. Wong served as a director of BioFuel Energy Corp., a publicly traded ethanol company, from January 2008 until October 2014, and Chair from March 2010 to October 2014, when it was renamed

Green Brick Partners following an acquisition and recapitalization transaction. Mr. Wong holds a B.S. in Chemical Engineering from Lehigh University and a M.B.A. from the Wharton School of Business at the University of Pennsylvania. Mr. Wong brings to our board of directors over 35 years' experience in the biotechnology and seed industries as a founder and manager. His service on a number of private and public company boards also provides an important perspective on corporate governance matters.

Code of Business Conduct and Ethics

Our board of directors has adopted a code of business conduct and ethics that applies to all of our employees, including our Chief Executive Officer, Chief Financial Officer, and other executive and senior financial officers. Our board of directors also has adopted a code of conduct and ethics that applies to all directors. The full text of our code of business conduct and ethics for employees and our code of conduct and ethics for directors will be posted on the investor relations page on our website. We intend to disclose any amendments to these documents, or waivers of their requirements, on our website or in filings under the Securities Exchange Act of 1934, or the Exchange Act, as required by the applicable rules and exchange requirements.

Board of Directors

Our business and affairs are managed under the direction of our board of directors. The number of directors will be fixed by our board of directors, subject to the terms of our amended and restated certificate of incorporation and amended and restated by laws that will become effective upon the completion of this offering. Our board of directors will consist of directors, of whom will qualify as "independent" under the listing standards of the .

In accordance with our amended and restated certificate of incorporation and our amended and restated bylaws, upon the completion of this offering our board of directors will be divided into three classes with staggered three-year terms. Only one class of directors will be elected at each annual meeting of our stockholders, with the other classes continuing for the remainder of their respective three-year terms. Our directors will be divided among the three classes as follows:

•	the Class I directors will be	and	, and their terms will expire at the annual meeting of stockholders to be held in 2015;
•	the Class II directors will be	and	, and their terms will expire at the annual meeting of stockholders to be held in 2016; and

• the Class III directors will be , , and , and their terms will expire at the annual meeting of stockholders to be held in 2017.

Any increase or decrease in the number of directors will be distributed among the three classes so that, as nearly as possible, each class will consist of one-third of the directors.

This classification of our board of directors may have the effect of delaying or preventing changes in control of our company.

Currently, Ms. Shupp serves on our board of directors as designee of entities affiliated with Moral Compass Corporation, Mr. Garg serves on our board of directors as designee of Mandala Capital, and Mr. Gajdos serves on our board of directors as designee of certain of our preferred stockholders, in each case pursuant to the provisions of a voting agreement among us and certain of our stockholders. The voting agreement will terminate upon completion of this offering. For additional information, see "Certain Relationships and Related Party Transactions—Voting Agreement."

Director Independence

In connection with this offering, we intend to list our common stock on the . Under the rules of , independent directors must comprise a majority of a listed company's board of directors within a specified period of time after completion of such company's initial public offering. In addition, the rules of require that, subject to specified exceptions, each member of a listed company's audit, compensation, and nominating and governance committees be independent. Under the rules of , a director will only qualify as an "independent" director if, in the determination of that company's board of directors, that director does not have a relationship that would interfere with the exercise of independent judgment in carrying out the responsibilities of a director.

Audit committee members must also satisfy the independence criteria set forth in Rule 10A-3 under the Securities Exchange Act of 1934, as amended, or the Exchange Act. In order to be considered independent for purposes of Rule 10A-3, each member of the audit committee of a listed company may not, other than in his or her capacity as a member of such committee, the board of directors, or any other board committee: (i) accept, directly or indirectly, any consulting, advisory, or other compensatory fees from the listed company or any of its subsidiaries; or (ii) be an affiliated person of the listed company or any of its subsidiaries.

Our board of directors has undertaken a review of its composition, the composition of its committees, and the independence of each director and considered whether any director has a material relationship with us that could compromise his or her ability to exercise independent judgment in carrying out his or her responsibilities. Based on information provided by each director concerning his or her background, employment, and affiliations, including family relationships, our board of directors has determined that do not have a relationship that would interfere with the exercise of independent judgment in carrying out the responsibilities of a director and that each of these directors is "independent" as that term is defined under the applicable rules and regulations of the SEC, and the listing standards of the . In making these determinations, our board of directors deemed relevant in determining their independence, including the beneficial ownership of our capital stock by each non-employee director, and the transactions involving them described in the section titled "Certain Relationships and Related Party Transactions."

Committees of the Board of Directors

Our board of directors has established an audit committee, a compensation committee, and a nominating and governance committee. The composition and responsibilities of each of the committees of our board of directors is described below. Members will serve on these committees until their resignation or until as otherwise determined by our board of directors.

Audit Committee

Effective on the date of this offering, our audit committee will consist of , with serving as audit committee chair. Our board of directors has determined that each of the members of our audit committee satisfies the requirements for independence and financial literacy under the current listing standards of the and SEC rules and regulations, including Rule 10A-3. Our board of directors has also determined that and are each an audit committee financial expert within the meaning of Item 407(d) of Regulation S-K under the Securities Act of 1933, as amended, or the Securities Act. Our audit committee will be responsible for, among other things:

selecting a qualified firm to serve as the independent registered public accounting firm to audit our financial statements;

- helping to ensure the independence and performance of the independent registered public accounting firm;
- discussing the scope and results of the audit with the independent registered public accounting firm, and reviewing, with management and the independent registered public accounting firm, our interim and year-end operating results;
- developing procedures for employees to submit concerns anonymously about questionable accounting or audit matters;
- reviewing our policies on risk assessment and risk management;
- reviewing related party transactions; and
- approving all audit and all permissible non-audit services, other than de minimis non-audit services, to be performed by the independent registered public accounting firm.

Our audit committee will operate under a written charter, to be effective on the date of this offering, that satisfies the applicable rules of the SEC and the listing standards of the and that will be available on our website upon completion of this offering. In accordance with and pursuant to Section 10A(i)(3) of the Exchange Act, our board of directors has delegated to the authority to pre-approve any auditing and permissible non-auditing services to be performed by our registered independent public accounting firm, provided that all such decisions to pre-approve an activity are presented to the full audit committee at its first meeting following any such decision.

Compensation Committee

Effective on the date of this offering, our compensation committee will consist of serving as compensation committee chair. Our board of directors has determined that each member of the compensation committee meets the and SEC rules and regulations, is a non-employee director, as defined pursuant to Rule 16b-3 promulgated under the Exchange Act, and is an outside director, as defined pursuant to Section 162(m) of the Internal Revenue Code of 1986, or the Code. The purpose of our compensation committee is to discharge the responsibilities of our board of directors relating to compensation of our executive officers. Our compensation committee will be responsible for, among other things:

- reviewing, approving and determining, or making recommendations to our board of directors regarding, the compensation of our executive officers;
- administering our stock and equity incentive plans;
- reviewing and approving or making recommendations to our board of directors regarding incentive compensation and equity plans; and
- establishing and reviewing general policies relating to compensation and benefits of our employees.

Our compensation committee will operate under a written charter, to be effective on the date of this offering, that satisfies the applicable rules of the SEC and the listing standards of the and that will be available on our website upon completion of this offering.

Nominating and Governance Committee

Effective on the date of this offering, our nominating and governance committee will consist of , each of whom is a non-employee member of our board of directors, with serving as nominating and governance committee chair. Our board of directors has determined that each of the

members of our nominating and governance committee meets the requirements for independence under the listing standards of the regulations. Our nominating and governance committee will be responsible for, among other things:

- identifying, evaluating and selecting, or making recommendations to our board of directors regarding, nominees for election to our board of directors and its committees;
- considering and making recommendations to our board of directors regarding the composition of our board of directors and its committees;
- reviewing and assessing the adequacy of our corporate governance guidelines and recommending any proposed changes to our board of directors; and
- evaluating the performance of our board of directors and of individual directors.

The nominating and governance committee will operate under a written charter, to be effective on the date of this offering, that satisfies the applicable listing and that will be available on our website upon completion of this offering.

Compensation Committee Interlocks and Insider Participation

None of our executive officers currently serves, or in the past year has served, as a member of the board of directors or compensation committee, or other board committee performing equivalent functions, of any entity that has one or more executive officers serving on our board of directors or compensation committee.

Director Compensation

We currently provide cash compensation to two of our non-employee directors, Mr. Reis and Mr. Wong, which includes an annual retainer of \$12,000, \$1,200 per meeting for each in-person meeting attended, and \$750 per meeting for each telephonic meeting attended. We also have a policy of reimbursing our directors for their reasonable out-of-pocket expenses in connection with their attendance at board and committee meetings. From time to time, we have granted stock options to certain of our non-employee directors as compensation for their services. Mr. Rey, who is also an employee, is compensated for his service as an employee and does not receive any additional compensation for his service on our board of directors.

The following table sets forth information regarding the compensation received by Mr. Reis and Mr. Wong during the fiscal year ended December 31, 2013.

Name	or	s Earned Paid in sh (\$)(1)	Stock Awards (\$)	Option Awards (\$)	Non-Equity Incentive Plan Compensation (\$)	Nonqualified Deferred Compensation Earnings (\$)	All Other Compensation (\$)	Total (\$)
James R. Reis	\$	18,300						\$ 18,300
Mark W. Wong		18,300	—	—	—	—	—	18,300

(1) Represents the cash annual retainer and the meeting attendance fees earned by the non-employee directors.

Additionally, Mr. Reis and Mr. Wong have received option grants, as reflected in the table below. No options have been granted to any of our non-employee directors since 2010.

Director Name Date Granted(1) Share (\$)(2) Date		Option Grant	Number of Options				
	tor Name	Date	Granted(1)	Share (\$)(2)	Date		
James R. Reis 5/2/2006 30,000 \$ 0.11 12/31/2	es R. Reis	5/2/2006	30,000	\$ 0.11	12/31/2015		
7/1/2008 40,000 0.27 6/30/2		7/1/2008	40,000	0.27	6/30/2018		
11/1/2009 20,000 0.56 10/31/2		11/1/2009	20,000	0.56	10/31/2019		
1/1/2010 120,000 0.56 12/31/2		1/1/2010	120,000	0.56	12/31/2019		
Mark W. Wong 5/2/2006 20,000 0.11 12/31/2	k W. Wong	5/2/2006	20,000	0.11	12/31/2015		
7/1/2008 40,000 0.27 6/30/2		7/1/2008	40,000	0.27	6/30/2018		
11/1/2009 20,000 0.56 10/31/2		11/1/2009	20,000	0.56	10/31/2019		
1/1/2010 120,000 0.56 12/31/2		1/1/2010	120,000	0.56	12/31/2019		

⁽¹⁾ All of the options held by Mr. Reis and Mr. Wong vest in 16 equal quarterly installments from the date of grant. As of December 31, 2013, all of the options were fully vested and immediately exercisable.

We expect to review and consider future proposals regarding board compensation.

⁽²⁾ The exercise price per share of the stock options reflects the fair market value per share of our common stock on the date of grant.

EXECUTIVE COMPENSATION

Overview

The following discussion contains forward-looking statements that are based on our current plans, considerations, expectations, and determinations regarding future compensation programs. The actual amount and form of compensation and the compensation policies and practices that we adopt in the future may differ materially from currently planned programs as summarized below.

As an emerging growth company, we have opted to comply with the executive compensation disclosure rules applicable to "smaller reporting companies," as such term is defined in the rules promulgated under the Securities Act. The compensation provided to our named executive officers for 2013 is detailed in the 2013 Summary Compensation Table and accompanying footnotes and narrative that follows this section.

Our named executive officers in 2013 were:

- Eric J. Rey, our President and Chief Executive Officer;
- Vic C. Knauf, Ph.D., our Chief Scientific Officer; and
- Wendy S. Neal, our Vice President and Chief Legal Officer.

Summary Compensation Table

The following table provides information regarding the total compensation awarded to, earned by, and paid to each of our named executive officers for the fiscal year ended December 31, 2013:

Name and <u>Principal Position</u> Eric J. Rey, <i>President and Chief Executive</i> <i>Officer</i>	<u>Year</u> 2013	Salary (\$) \$ 333,250	Bonus (\$)(1)	Stock Awards (\$)(2) —	Option Awards (\$)(2) 	Non-Equity Incentive Plan Compensation (\$)(1) —	All Other Compensation (\$)	Total (\$) \$ 333,250
Vic C. Knauf, Chief Scientific Officer	2013	235,000	—	_	—	—	_	235,000
Wendy S. Neal, Vice President and Chief Legal Officer	2013	378,216		—	—	_	_	378,216

(1) No bonuses were paid to the named executive officers with respect to the fiscal year ended December 31, 2013.

(2) No stock awards or options awards were granted to the named executive officers during the fiscal year ended December 31, 2013.

Outstanding Equity Awards at Fiscal Year-End

The following table provides information regarding each unexercised stock option held by each of our named executive officers as of December 31, 2013:

Option Awards				
Number of Securities Underlying Unexercised Options Exercisable	Number of Securities Underlying Unexercised Options Unexercisable	Option Exercise Price (\$)(1)	Option Expiration Date	
850,000		\$ 0.11	12/31/2015	
2,500,000	—	0.27	6/30/2018	
550,000	—	0.56	10/31/2019	
750,000	—	0.56	12/31/2019	
375,000	125,000(2)	3.39	13/31/2020	
50,000	50,000(3)	3.39	13/31/2022	
190,000	—	0.11	12/31/2015	
1,010,000	—	0.27	6/30/2018	
212,000	—	0.56	10/31/2019	
300,000	—	0.56	12/31/2019	
56,250	18,750(2)	3.39	12/31/2020	
50,000	50,000(3)	3.39	12/31/2022	
200,000	_	0.27	6/30/2018	
125,000		0.56	10/31/2019	
200,000	—	0.56	12/31/2019	
56,250	18,750(2)	3.39	12/31/2020	
50,000	50,000(3)	3.39	12/31/2022	
	Securities Underlying Options Exercisable 850,000 2,500,000 550,000 750,000 375,000 1,010,000 2,12,000 300,000 56,250 50,000 212,000 200,000 200,000 200,000 56,250	Number of Securities Number of Securities Underlying Unexercised Underlying Unexercised Underlying B50,000 2,500,000 550,000 750,000 375,000 125,000(2) 50,000 375,000 125,000(2) 50,000 375,000 125,000(2) 50,000 300,000 300,000 56,250 18,750(2) 50,000 50,000(3) 200,000 200,000 200,000 56,250 18,750(2) 56,250 18,750(2)	Number of Securities Number of Securities Option Underlying Unexercised Unexercised Option Doptions Options Price (\$)(1) 850,000 \$ 0.11 2,500,000 0.27 550,000 0.56 750,000 0.56 375,000 125,000(2) 3.39 50,000 0.11 1,010,000 0.56 300,000 0.56 300,000 0.56 300,000 0.56 300,000 0.56 300,000 0.56 56,250 18,750(2) 3.39 50,000 50,000(3) 3.39 50,000 50,000(3) 3.39 50,000 50,000(3) 3.39 200,000 0.27 125,000 0.56 200,000 0.56 200,000	

(1) The exercise price per share of the stock options reflects the fair market value per share of our common stock on the date of grant.

- (2) Each of these options was granted with a vesting commencement date of January 1, 2011 and vests in 16 equal quarterly installments following the vesting commencement date such that the award will be fully vested on December 31, 2014. Vesting on these options will accelerate in full upon the completion of this offering.
- (3) Each of these options was granted with a vesting commencement date of January 1, 2013 and vests in 12 equal quarterly installments following the vesting commencement date such that the award will be fully vested on December 31, 2015. Vesting on these options will accelerate in full upon the completion of this offering.

Agreements with Current Named Executive Officers

Currently, all of our named executive officers are "at-will" employees and none of them have entered into a written employment agreement with us. Additionally, none of our named executive officers are currently entitled to severance upon a termination of employment, whether or not such termination is in connection with our change in control. However, in connection with the completion of this offering, we anticipate entering into an agreement with each of our named executive officers that may provide for severance or change in control protections, in which case we will disclose the terms of such agreements once finalized.

Pension Benefits

None of our named executive officers participate in or have account balances in qualified or non-qualified defined benefit plans sponsored by us.

Nonqualified Deferred Compensation

We did not maintain any nonqualified defined contribution or deferred compensation plans or arrangements for our named executive officers.

Employee Benefit and Stock Plans

2015 Omnibus Equity Incentive Plan

On , our board of directors approved our 2015 Omnibus Equity Incentive Plan, or the 2015 Plan. The 2015 Plan will become effective immediately prior to the effectiveness of this prospectus, subject to the approval of our stockholders. Our 2015 Plan provides for the grant of incentive stock options, within the meaning of Section 422 of the Code, to our employees and the employees of our subsidiaries, and for the grant of nonstatutory stock options, stock appreciation rights, restricted stock, restricted stock units, performance units and performance shares to our employees, directors and consultants and the employees and consultants of our subsidiaries.

The following summary of terms of the 2015 Plan is based on the terms of the 2015 Plan as approved by the board of directors, but the terms are not final until approved by our stockholders.

Authorized Shares. The maximum aggregate number of shares that may be issued under the 2015 Plan is shares of our common stock plus (i) any shares that as of the completion of this offering, have been reserved but not issued pursuant to any awards granted under our 2006 Plan and are not subject to any awards granted thereunder, and (ii) any shares subject to awards under the 2006 Plan that otherwise would have been returned to the 2006 Plan on account of the expiration, cancellation or forfeiture of such awards, with the maximum number of shares to be added to the 2015 Plan pursuant to clauses (i) and (ii) above equal to shares as of . In addition, the number of shares available for issuance under the 2015 Plan will be annually increased on the first day of each of our fiscal years beginning with the 2016 fiscal year, by an amount equal to the least of:

- shares of our common stock;
- % of the outstanding shares of our common stock as of the last day of our immediately preceding fiscal year; or
- such other amount as our board of directors may determine.

Shares issued pursuant to awards under the 2015 Plan that we repurchase or that are otherwise forfeited, will become available for future grant under the 2015 Plan on the same basis as the award initially counted against the share reserve. In addition, to the extent that an award is paid out in cash rather than shares, such cash payment will not reduce the number of shares available for issuance under the 2015 Plan.

Award Limitations. The following limits apply to any awards granted under the 2015 Plan:

- Options and stock appreciation rights—No employee may be granted within any fiscal year one or more options or stock appreciation rights, which in the aggregate cover more than shares; provided, however, that in connection with an employee's initial service as an employee, an employee's aggregate limit may be increased by shares;
- Restricted stock and restricted stock units—No employee may be granted within any fiscal year one or more awards of restricted stock or restricted stock units, which in the aggregate cover



- more than shares; provided, however, that in connection with an employee's initial service as an employee, an employee's aggregate limit may be shares; and
- Performance units and performance shares—No employee may receive performance units or performance shares having a grant date value (assuming maximum payout) greater than dollars or covering more than shares, whichever is greater; provided, however, that in connection with an employee's initial service as an employee, an employee may receive performance units or performance shares having a grant date value (assuming maximum payout) of up to an additional amount equal dollars or covering up to shares, whichever is greater. No individual may be granted more than one award of performance units or performance shares for a performance period.

Plan Administration. The 2015 Plan will be administered by our board of directors, which, at its discretion or as legally required, may delegate such administration to our compensation committee and/or one or more additional committees. In the case of awards intended to qualify as "performance-based compensation" within the meaning of Code Section 162(m), the compensation committee will consist of two or more "outside directors" within the meaning of Code Section 162(m).

Subject to the provisions of our 2015 Plan, the administrator has the power to determine the terms of awards, including the recipients, the exercise price, if any, the number of shares subject to each award, the fair market value of a share of our common stock, the vesting schedule applicable to the awards, together with any vesting acceleration, and the form of consideration, if any, payable upon exercise of the award and the terms of the award agreement for use under the 2015 Plan. The administrator also has the authority, subject to the terms of the 2015 Plan, to amend existing awards, to prescribe rules and to construe and interpret the 2015 Plan and awards granted thereunder.

Stock Options. The administrator may grant incentive and/or nonstatutory stock options under our 2015 Plan; provided that incentive stock options are only granted to employees. The exercise price of such options must equal at least the fair market value of our common stock on the date of grant. The term of an option may not exceed ten years; provided, however, that an incentive stock option held by a participant who owns more than 10% of the total combined voting power of all classes of our stock, or of certain of our subsidiary corporations, may not have a term in excess of five years and must have an exercise price of at least 110% of the fair market value of our common stock on the grant date. The administrator will determine the methods of payment of the exercise price of an option, which may include cash, shares or other property acceptable to the administrator. Subject to the provisions of our 2015 Plan, the administrator determines the vesting terms of options granted under the 2015 Plan. After the termination of service of an employee, director or consultant, the participant may exercise his or her option, to the extent vested as of such date of termination, for the period of time stated in his or her option agreement. Generally, if termination is due to death or disability, the option will remain exercisable for twelve months. In all other cases, the option will generally remain exercisable for three months following the termination of service. However, in no event may an option be exercised later than the expiration of its term.

Stock Appreciation Rights. Stock appreciation rights may be granted under our 2015 Plan. Stock appreciation rights allow the recipient to receive the appreciation in the fair market value of our common stock between the exercise date and the date of grant. Subject to the provisions of our 2015 Plan, the administrator determines the terms of stock appreciation rights, including when such rights vest and become exercisable and whether to settle such awards in cash or with shares of our common stock, or a combination thereof, except that the per share exercise price for the shares to be issued pursuant to the exercise of a stock appreciation right will be no less than 100% of the fair market value per share on the date of grant.

Restricted Stock. Restricted stock may be granted under our 2015 Plan. Restricted stock awards are grants of shares of our common stock that are subject to various restrictions, including restrictions on transferability and forfeiture provisions. Shares of restricted stock will vest and the restrictions on such shares will lapse, in accordance with terms and conditions established by the administrator. Such terms may include, among other things, vesting upon the achievement of specific performance goals determined by the administrator and/or continued service. The administrator, in its sole discretion, may accelerate the time at which any restrictions will lapse or be removed. Recipients of restricted stock awards generally will have voting and cash dividend rights with respect to such shares upon grant without regard to vesting, unless the administrator provides otherwise. Shares of restricted stock that do not vest for any reason will be forfeited by the recipient and will revert to us.

Restricted Stock Units. Restricted stock units may be granted under our 2015 Plan, which may include the right to dividend equivalents, as determined in the discretion of the administrator. Each restricted stock unit granted is a bookkeeping entry representing an amount equal to the fair market value of one share of our common stock. The administrator determines the terms and conditions of restricted stock units including the vesting criteria, which may include achievement of specified performance criteria or continued service, and the form and timing of payment. The administrator, in its sole discretion, may accelerate the time at which any restrictions will lapse or be removed. The administrator determines in its sole discretion whether an award will be settled in stock, cash or a combination of both.

Performance Units and Performance Shares. Performance units and performance shares may be granted under our 2015 Plan. Performance units and performance shares are awards that will result in a payment to a participant only if performance goals established by the administrator are achieved and any other applicable vesting provisions are satisfied. The administrator will establish organizational or individual performance goals in its discretion, which, depending on the extent to which they are met, will determine the number and/or the value of performance units and performance shares to be paid out to participants. For purposes of such awards, the performance goals may be one or more of the following, as determined by the administrator: (i) sales or non-sales revenue; (ii) return on revenues; (iii) operating income; (iv) income or earnings including operating income; (v) income or earnings before or after taxes, interest, depreciation and/or amortization; (vi) income or earnings from continuing operations; (vii) net income; (vii) pre-tax income or after-tax income; (viii) net income excluding amortization of intangible assets, depreciation and impairment of goodwill and intangible assets and/or excluding charges attributable to the adoption of new accounting pronouncements; (ix) raising of financing or fundraising; (x) project financing; (xi) revenue backlog; (xii) power purchase agreement backlog; (xiii) gross margin; (xiv) operating margin or profit margin; (xv) capital expenditures, cost targets, reductions and savings and expense management; (xvi) return on assets (gross or net), return on investment, return on capital, or return on stockholder equity; (xvii) cash flow, free cash flow, cash flow return on investment (discounted or otherwise), net cash provided by operations, or cash flow in excess of cost of capital; (xviii) performance warranty and/or guarantee claims; (xix) stock price or total stockholder return; (xx) earnings or book value per share (basic or diluted); (xxi) economic value created; (xxii) pre-tax profit or after-tax profit; (xxiii) strategic business criteria, consisting of one or more objectives based on meeting specified market penetration or market share, geographic business expansion, objective customer satisfaction or information technology goals; (xxiv) objective goals relating to divestitures, joint ventures, mergers, acquisitions and similar transactions; (xxv) construction projects consisting of one or more objectives based upon meeting project completion timing milestones, project budget, site acquisition, site development, or site equipment functionality; (xxvi) objective goals relating to staff management, results from staff attitude and/or opinion surveys, staff satisfaction scores, staff safety, staff accident and/or injury rates, headcount, performance management, completion of critical staff training initiatives; (xxvii) objective goals relating to projects, including project completion timing milestones, project budget; (xxviii) key regulatory objectives; and (xxix) enterprise resource planning. After the grant of a performance unit or

performance share, the administrator, in its sole discretion, may reduce or waive any performance objectives or other vesting provisions for such performance units or performance shares. Performance units shall have an initial dollar value established by the administrator prior to the grant date. Performance shares shall have an initial value equal to the fair market value of our common stock on the grant date. The administrator, in its sole discretion, may pay earned performance units or performance shares in the form of cash, in shares or in some combination thereof.

Transferability of Awards. Unless the administrator provides otherwise, our 2015 Plan generally does not allow for the transfer of awards and only the recipient of an option or stock appreciation right may exercise such an award during his or her lifetime.

Certain Adjustments. In the event of certain corporate events or changes in our capitalization, to prevent diminution or enlargement of the benefits or potential benefits available under the 2015 Plan, the administrator will make adjustments to one or more of the number and class of shares that may be delivered under the 2015 Plan and/or the number, class and price of shares covered by each outstanding award and the numerical share limits contained in the 2015 Plan.

Dissolution or Liquidation. In the event of our proposed winding up, liquidation or dissolution, the administrator will notify participants as soon as practicable and all awards will terminate immediately prior to the consummation of such proposed transaction.

Merger or Change in Control. Our 2015 Plan provides that in the event of a merger or change in control (other than a winding up, dissolution or liquidation), as defined under the 2015 Plan, each outstanding award will be treated as the administrator determines (including assumed, substituted or cancelled), except that if a successor corporation or its parent or subsidiary does not assume or substitute an equivalent award for any outstanding award, then such award will fully vest, all restrictions on such award will lapse, all performance goals or other vesting criteria applicable to such award will be deemed achieved at 100% of target levels and such award will become fully exercisable, if applicable, for a specified period prior to the transaction. The award will then terminate upon the expiration of the specified period of time.

Plan Amendment, Termination. Our board of directors has the authority to amend, suspend or terminate the 2015 Plan provided such action does not impair the existing rights of any participant. Our 2015 Plan will automatically terminate on the tenth anniversary of the effective date of the 2015 Plan, unless we terminate it sooner.

Lock-Up Provision. For a period of 180 days following the effective date of the registration statement of which this prospectus is a part, the participants may not offer, pledge, sell, contract to sell, make any short sale of, loan, grant any option for the purchase of, or otherwise dispose of any of our securities however and whenever acquired (other than those included in the registration) without the prior written consent of the Company. In addition, the participants agree to be bound by similar restrictions, and to sign a similar agreement, in connection with no more than one additional registration statement filed within 12 months after the effective date of the registration statement, provided that the duration of the lock-up period with respect to such additional registration shall not exceed 90 days from the effective date of such additional registration statement. Notwithstanding the foregoing, if during the last 17 days of the restricted period, the Company announces that it will release earnings results during the 16-day period beginning on the last day of the restricted period, then, upon the request of the managing underwriter, to the extent required by any FINRA rules, the restrictions shall continue to apply until the end of the third trading day following the expiration of the 15-day period beginning on the issuance of the earnings release or the occurrence of the material news or material event. In no event will the restricted period extend beyond 216 days after the effective date of the registration statement. In order

to enforce the restriction set forth above, the Company may impose stop-transfer instructions with respect to the shares acquired under the 2015 Plan until the end of the applicable stand-off period.

2006 Stock Plan

Our board of directors adopted, and our stockholders approved, our 2006 Stock Plan, or the 2006 Plan, on February 1, 2006. The 2006 Plan was last amended and restated on May 4, 2012. Our 2006 Plan provides for the grant of incentive stock options to our employees and the employees of our affiliates, and for the grant of nonstatutory stock options and stock purchase rights to our employees, directors and consultants and the employees, directors and consultants of our affiliates. No new awards will be granted under our 2006 Plan following this offering, but previously granted awards will continue to be subject to the terms and conditions of the 2006 Plan and the stock award agreements pursuant to which such awards were granted.

Authorized Shares. The maximum aggregate number of shares that may be issued under the 2006 Plan is 18,000,000 shares of our common stock. The maximum aggregate number of shares that may be issued pursuant to incentive stock options under the 2006 Plan is 18,000,000 shares of our common stock. As of December 31, 2013, options to purchase 14,731,270 shares of our common stock were outstanding and 2,418,046 shares were available for future grants.

Plan Administration. Our board of directors, or a committee appointed by the board of directors, administers the 2006 Plan and any stock awards granted under the 2006 Plan. The administrator has the power and authority to determine the terms of the awards, including eligibility, the form of agreements for use under the 2006 Plan, the exercise price, the number of shares covered by each such award, the vesting schedule and exercisability of awards and the form of consideration payable upon exercise. The administrator also has the power and authority to construe and interpret the terms of the 2006 Plan and awards granted pursuant to the 2006 Plan and to allow participants to satisfy their tax withholding obligations by electing to have us withhold shares to be issued upon exercise of an option or pursuant to a stock purchase right. In addition, the administrator has the authority to reduce the exercise price of options if the fair market value of such options has declined since the date such options were granted and initiate an option exchange program, whereby outstanding options are exchanged for options with a lower exercise price.

Stock Options. With respect to all stock options granted under the 2006 Plan, the exercise price of such options must equal at least the fair market value of our common stock on the date of grant. The term of an option may not exceed ten years; provided, however, that an incentive stock option held by a participant who owns more than 10% of the total combined voting power of all classes of our stock, or of certain of our subsidiary corporations, may not have a term in excess of five years and must have an exercise price of at least 110% of the fair market value of our common stock on the grant date. The administrator will determine the methods of payment of the exercise price of an option, which may include cash or other methods of payment acceptable to the administrator. Subject to the provisions of the 2006 Plan, the administrator determines the vesting terms of options granted under the 2006 Plan). After the termination of service of an employee, director or consultant, the participant may exercise his or her option, to the extent vested as of such date of termination, for the period of time stated in his or her option agreement. Unless the terms of the participant's option agreement provide otherwise, in the case of nonstatutory stock options, if the participant's service relationship with us, or any of our affiliates, ceases for any reason other than disability, death, retirement or cause, the participant may generally exercise any vested options for a period of at least 30 days following the cessation of service and if a participant's service relationship with us or any of our affiliates ceases due to disability or death, or a participant retires, the participant or legal representative may generally exercise any vested options at any time prior to the expiration of such options. Unless the terms of the participant's option agreement provide otherwise, in the case of incentive stock options, if the

participant's service relationship with us, or any of our affiliates, ceases for any reason other than disability, death, retirement or cause, the participant may generally exercise any vested options for a period of three months following the cessation of service and if a participant's service relationship with us or any of our affiliates ceases due to disability or death, or a participant retires, the participant or legal representative may generally exercise any vested options for a period of 12 months in the event of disability or death and 3 months in the event of retirement. In no event may an option be exercised beyond the expiration of its term.

Stock Purchase Rights. Stock purchase rights are rights to purchase shares of our common stock that are either fully vested at grant or will vest in accordance with terms and conditions established by the administrator, in its sole discretion. The administrator will determine the number of shares that the participant may purchase, the price to be paid and the time in which the participant must accept the offer. The offer must be accepted by execution of a restricted stock purchase agreement in the form determined by the administrator. The purchase price of stock purchased by a participant must not be less than 100% of the fair market value per share on the date of grant. Once a stock purchase right is exercised, the participant has all the rights of a stockholder.

Transferability of Awards. Unless otherwise determined by the administrator, the 2006 Plan generally does not allow for the sale or transfer of awards under the 2006 Plan other than by will or the laws of descent and distribution, and may be exercised during the lifetime of the participant only by such participant. Subject to compliance with all applicable laws, the administrator may in its discretion grant transferable nonstatutory stock options and stock purchase rights in accordance in accordance with the terms set forth in the applicable award agreement.

Certain Adjustments. In the event of certain changes made in our common stock, appropriate adjustments will be made in the number and class of shares that may be delivered under the 2006 Plan and/or the number, class and price of shares covered by each outstanding award and the numerical share limits contained in the 2006 Plan.

Dissolution or Liquidation. In the event of our proposed winding up, liquidation or dissolution, the administrator will notify participants as soon as practicable and all awards will terminate immediately prior to the consummation of such proposed transaction. The administrator in its discretion may provide for the participant to exercise his or her options 15 days prior to such transaction, including shares that would not otherwise be exercisable and provide for the lapsing of any repurchase rights with respect to shares purchased upon exercise of an option or stock purchase right.

Merger or Change in Control. In the event of a merger, consolidation or the sale of substantially all of our assets, the 2006 Plan provides that the outstanding options and stock rights will be treated as set forth in the agreement of merger, consolidation or asset sale, which shall provide for any of the following: (i) the assumption of the awards by the surviving corporation or its parent; (ii) the continuation of the awards by the company if the company is the surviving corporation; (iii) a cash settlement equal in the case of options to the difference between the amount paid for one share and the exercise price multiplied by the number of shares, vested or unvested, or both, subject to the option, and in the case of stock purchase rights, the amount to be paid for one share multiplied by the number of vested or unvested shares determined by the company; or (iv) subject to the consummation of the transaction, the acceleration of the vesting of outstanding stock awards prior to the consummation of the transaction, with notification to the holders of options that such options shall be exercisable for 15 days from the date of such notice and termination of awards after such period.

Our board of directors may at any time amend, alter, suspend or terminate the 2006 Plan, provided such action does not impair the existing rights of any participant. Our 2006 Plan will terminate in connection with, and contingent upon, the effectiveness of this offering; provided that the 2006 Plan will continue to govern the terms and conditions of awards originally granted under the 2006

Plan. Following the consummation of our initial public offering, we expect to make future awards under our 2015 Plan.

2015 *Employee Stock Purchase Plan* On , our board of directors approved our 2015 Employee Stock Purchase Plan, or the ESPP. The ESPP will become effective immediately prior to the effectiveness of this prospectus, subject to the approval of our stockholders. Our executive officers and all of our other employees will be allowed to participate in our ESPP. In general, we intend to make offerings under the ESPP that qualify under Section 423 of the Code, but may make offerings that are not intended to qualify under Section 423 of the Code to the extent deemed advisable for designated subsidiaries outside the United States. Additionally, we may make separate offerings under the ESPP, each of which may have different terms, but each separate offering will be intended to comply with the requirements of Section 423 of the Code.

The following summary of terms of the ESPP is based on the terms of the ESPP as approved by the board of directors, but the terms are not final until approved by the stockholders.

A total of shares of our common stock will be made available for sale under our ESPP. In addition, our ESPP provides for annual increases in the number of shares available for issuance under the ESPP on the first day of each fiscal year beginning with the 2016 fiscal year, equal to the least of:

- shares of our common stock;
- % of the outstanding shares of our common stock on the first day of such fiscal year; or
- such other amount as our board of directors may determine.

Our board of directors or a committee that has been duly authorized by our board of directors has full and exclusive authority to interpret the terms of the ESPP and determine eligibility.

All of our employees are eligible to participate if they are customarily employed by us or any participating subsidiary for more than 20 hours per week and more than five months in any calendar year. However, an employee may not be granted rights to purchase stock under our ESPP if such employee:

- immediately after the grant would own stock possessing 5% or more of the total combined voting power or value of all classes of our capital stock; or
- holds rights to purchase stock under all of our employee stock purchase plans that would accrue at a rate that exceeds \$25,000 worth of our stock for each calendar year.

Our ESPP is intended to qualify under Section 423 of the Code, and provides for consecutive, non-overlapping --month offering periods. The offering periods generally start on the first trading day on or after and of each year, except for the first such offering period which will commence on the first trading day on or after the effective date of the registration statement of which this prospectus is a part and will end on . The administrator may, in its discretion, modify the terms of future offering periods.

Our ESPP permits participants to purchase common stock through payroll deductions of up to % of their eligible compensation, which includes a participant's regular and recurring straight time gross earnings, payments for overtime and shift premium, exclusive of payments for incentive compensation, bonuses and other similar compensation. A participant may purchase up to a maximum of shares of common stock during each -month offering period.

Amounts deducted and accumulated by the participant are used to purchase shares of our common stock at the end of each --month offering period. The purchase price of the shares will be % of the lower of the fair market value of our common stock on the first trading day of the offering period or on the last day of the offering period. Participants may end their participation at any time

during an offering period, and will be paid their accrued payroll deductions that have not yet been used to purchase shares of common stock. Participation ends automatically upon termination of employment with us.

A participant may not transfer rights granted under the ESPP other than by will, the laws of descent and distribution or as otherwise provided under the ESPP.

In the event of our merger or change of control, as defined under the ESPP, a successor corporation may assume or substitute each outstanding purchase right. If the successor corporation refuses to assume or substitute for the outstanding purchase rights, the offering period then in progress will be shortened, and a new exercise date will be set. The plan administrator will notify each participant in writing that the exercise date has been changed and that the participant's option will be exercised automatically on the new exercise date unless the participant has already withdrawn from the offering period.

Our ESPP will automatically terminate on the tenth anniversary of the effective date of the ESPP, unless we terminate it sooner. In addition, our board of directors has the authority to amend, suspend or terminate our ESPP, except that, subject to certain exceptions described in the ESPP, no such action may adversely affect any outstanding rights to purchase stock under our ESPP.

Executive Incentive Bonus Plan

On , our board of directors approved the Executive Incentive Bonus Plan, or the Bonus Plan. The Bonus Plan will become effective immediately prior to the effectiveness of the registration statement of which this prospectus is a part. The purpose of the Bonus Plan is to motivate and reward eligible officers and employees for their contributions toward the achievement of certain performance goals, with the intention that the incentives paid thereunder to certain of our executive officers be deductible during the applicable reliance period under Section 162(m) of the Code and the regulations and interpretations promulgated thereunder. The Short-Term Incentive Plan will be administered by the compensation committee, which shall have the discretionary authority to interpret the provisions of the Short-Term Incentive Plan, including all decisions on eligibility to participate, the establishment of performance goals, the amount of awards payable under the plan and the payment of awards.

Commencing with our 2015 fiscal year, we expect the compensation committee to establish cash bonus targets and corporate performance metrics for a specific performance period (not to exceed months) or fiscal year pursuant to the Bonus Plan. Corporate performance goals may be based on one or more of the following criteria, as determined by our compensation committee: (i) sales or non-sales revenue; (ii) return on revenues; (iii) operating income; (iv) income or earnings before or after taxes, interest, depreciation and/or amortization; (vi) income or earnings from continuing operations; (vii) net income; (viii) pre-tax income or after-tax income; (ix) net income excluding amortization of intangible assets, depreciation and impairment of goodwill and intangible assets and/or excluding charges attributable to the adoption of new accounting pronouncements; (x) raising of financing or fundraising; (xi) project financing; (xii) revenue backlog; (xiii) power purchase agreement backlog; (xiv) gross margin; (xv) operating margin or profit margin; (xvi) capital expenditures, cost targets, reductions and savings and expense management; (xvii) return on assets (gross or net), return on investment, return on capital, or return on stockholder equity; (xvii) cash flow, free cash flow, cash flow return on investment (discounted or otherwise), net cash provided by operations, or cash flow in excess of cost of capital; (xix) performance warranty and/or guarantee claims; (xx) stock price or total stockholder return; (xxi) earnings or book value per share (basic or diluted); (xxii) economic value created; (xxiii) pre-tax profit or after-tax profit; (xxiv) strategic business criteria, consisting of one or more objectives based on meeting specified market penetration or market share, geographic business expansion, objective customer satisfaction or

information technology goals; (xxv) objective goals relating to divestitures, joint ventures, mergers, acquisitions and similar transactions; (xxvi) construction projects consisting of one or more objectives based upon meeting project completion timing milestones, project budget, site acquisition, site development, or site equipment functionality; (xxvii) objective goals relating to staff management, results from staff attitude and/or opinion surveys, staff satisfaction scores, staff safety, staff accident and/or injury rates, headcount, performance management, completion of critical staff training initiatives; (xxvii) objective goals relating to projects, including project completion timing milestones, project budget; (xix) key regulatory objectives; and (xxx) enterprise resource planning. Awards issued to participants who are not subject to the limitations of Code Section 162(m) or awards to participants that are not intended to comply with the requirements of Code Section 162(m) may, in either case, take into account other factors (including subjective factors). Performance goals may differ from participant to participant, performance period to performance period and from award to award. Any criteria used may be measured, as applicable, (i) in absolute terms, (ii) in relative terms (including, but not limited to, any increase (or decrease) over the passage of time and/or any measurement against other companies or financial or business or stock index metrics particular to the Company), (iii) on a per share and/or share per capita basis, (iv) against the performance of the Company as a whole or against any affiliate(s), or a particular segment(s), a business unit(s) or a product(s) of the Company or individual project company, (v) on a pre-tax or after-tax basis, and/or (vi) using an actual foreign exchange neutral basis. It is the intent that, starting in 2015, the compensation committee will establish corporate performance metrics that are both aggressive and obtainable and that the executive officers' perfo

Under the Bonus Plan, the maximum award that can be paid to a participant during any performance period is \$. The total awards under the Short-Term Incentive Plan may not exceed \$ during any calendar year or \$ during the applicable reliance period (within the meaning of Section 162(m)).

401(k) Plan

We maintain a tax-qualified retirement plan that provides eligible U.S. employees with an opportunity to save for retirement on a tax-advantaged basis. Plan participants are able to defer eligible compensation subject to applicable annual Code limits. Each participant's pre-tax contributions are allocated to his or her individual account and are then invested in selected investment alternatives according to the participant's directions. We have the ability to make discretionary contributions to the 401(k) plan but have not done so to date. The 401(k) plan is intended to be qualified under Section 401(a) of the Code with the 401(k) plan's related trust intended to be tax exempt under Section 501(a) of the Code. As a tax-qualified retirement plan, contributions to the 401(k) plan and earnings on those contributions are not taxable to the employees until distributed from the 401(k) plan.

Rule 10b5-1 Sales Plans

Our directors and executive officers may adopt written plans, known as Rule 10b5-1 plans, in which they will contract with a broker to buy or sell shares of our common stock on a periodic basis. Under a Rule 10b5-1 plan, a broker executes trades pursuant to parameters established by the director or executive officer when entering into the plan, without further direction from them. The director or executive officer may amend or terminate the plan in some circumstances. Our directors and executive officers may also buy or sell additional shares outside of a Rule 10b5-1 plan when they are not in possession of material, nonpublic information.

Limitation of Liability and Indemnification of Officers and Directors

Our amended and restated certificate of incorporation, to be effective upon the completion of this offering, will provide that we will indemnify our directors and officers, and may indemnify our employees and other agents, to the fullest extent permitted by the Delaware General Corporation Law, which prohibits our amended and restated certificate of incorporation from limiting the liability of our directors for the following:

- any breach of their duty of loyalty to our company or our stockholders;
- any act or omission not in good faith or that involves intentional misconduct or a knowing violation of law;
- unlawful payments of dividends or unlawful stock repurchases or redemptions as provided in Section 174 of the Delaware General Corporation Law; or
- any transaction from which they derived an improper personal benefit.

Any amendment to, or repeal of, these provisions will not eliminate or reduce the effect of these provisions in respect of any act, omission or claim that occurred or arose prior to that amendment or repeal. If the Delaware General Corporation Law is amended to provide for further limitations on the personal liability of directors of corporations, then the personal liability of our directors will be further limited to the greatest extent permitted by the Delaware General Corporation Law.

Our amended and restated bylaws, to be effective upon the completion of this offering which will provide that we will indemnify, to the fullest extent permitted by law, any person who is or was a party or is threatened to be made a party to any action, suit or proceeding by reason of the fact that he or she is or was one of our directors or officers or is or was serving at our request as a director or officer of another corporation, partnership, joint venture, trust, or other enterprise. Our amended and restated bylaws are expected to provide that we may indemnify to the fullest extent permitted by law any person who is or was a party or is threatened to be made a party to any action, suit, or proceeding by reason of the fact that he or she is or was one of our employees or agents or is or was serving at our request as an employee or agent of another corporation, partnership, joint venture, trust, or other enterprise. Our amended and restated bylaws will also provide that we must advance expenses incurred by or on behalf of a director or officer in advance of the final disposition of any action or proceeding, subject to very limited exceptions.

Further, prior to the closing of this offering, we expect to enter into indemnification agreements with each of our directors and executive officers that may be broader than the specific indemnification provisions contained in the Delaware General Corporation Law. These indemnification agreements will require us, among other things, to indemnify our directors and executive officers against liabilities that may arise by reason of their status or service. These indemnification agreements will also require us to advance all expenses incurred by the directors and executive officers in investigating or defending any such action, suit, or proceeding. We believe that these agreements are necessary to attract and retain qualified individuals to serve as directors and executive officers.

The limitation of liability and indemnification provisions that are expected to be included in our amended and restated certificate of incorporation, amended restated bylaws, and in indemnification agreements that we enter into with our directors and executive officers may discourage stockholders from bringing a lawsuit against our directors and executive officers for breach of their fiduciary duties. They may also reduce the likelihood of derivative litigation against our directors and executive officers, even though an action, if successful, might benefit us and other stockholders. Further, a stockholder's investment may be harmed to the extent that we pay the costs of settlement and damage awards against directors and executive officers as required by these indemnification provisions. At present, we are not aware of any pending litigation or proceeding involving any person who is or was one of our

directors, officers, employees or other agents or is or was serving at our request as a director, officer, employee or agent of another corporation, partnership, joint venture, trust or other enterprise, for which indemnification is sought, and we are not aware of any threatened litigation that may result in claims for indemnification.

We have obtained insurance policies under which, subject to the limitations of the policies, coverage is provided to our directors and executive officers against loss arising from claims made by reason of breach of fiduciary duty or other wrongful acts as a director or executive officer, including claims relating to public securities matters, and to us with respect to payments that may be made by us to these directors and executive officers pursuant to our indemnification obligations or otherwise as a matter of law.

Certain of our non-employee directors may, through their relationships with their employers or affiliated entities, be insured or indemnified against certain liabilities incurred in their capacity as members of our board of directors. In our indemnification agreements with these non-employee directors, we have agreed that our indemnification obligations will be primary to any such other indemnification arrangements.

The underwriting agreement provides for indemnification by the underwriters of us and our officers, directors and employees for certain liabilities arising under the Securities Act, or otherwise.

Insofar as indemnification for liabilities arising under the Securities Act may be permitted to directors, officers or persons controlling our company pursuant to the foregoing provisions, we have been informed that, in the opinion of the SEC, such indemnification is against public policy as expressed in the Securities Act and is therefore unenforceable.

CERTAIN RELATIONSHIPS AND RELATED PARTY TRANSACTIONS

In addition to the compensation arrangements, including employment, termination of employment and change in control arrangements, and indemnification arrangements, discussed, when required, in the sections titled "Management" and "Executive Compensation" and the registration rights described in the section titled "Description of Capital Stock—Registration Rights," the following is a description of each transaction since January 1, 2011 and each currently proposed transaction in which:

- we have been or will be a participant;
- the amount involved exceeded or exceeds \$120,000; and
- any of our directors, executive officers, or holders of more than 5% of our capital stock, or any immediate family member of, or person sharing the household with, any of these individuals, had or will have a direct or indirect material interest.

Series D Preferred Stock Financing

Between March and May 2014, we sold an aggregate of 9,822,283 shares of our Series D preferred stock at a purchase price of \$3.36 per share for an aggregate purchase price of approximately \$33.0 million.

In this transaction, Mandala Capital and its affiliates purchased 8,918,750 shares of our Series D redeemable convertible preferred stock at an aggregate purchase price of \$30.0 million and were issued warrants to purchase 4,459,375 shares of our common stock. Following this sale, Mandala Capital and its affiliates beneficially owned more than 5% of our outstanding capital stock. Uday Garg, a member of our board of directors, is managing director and a member of the board of directors of Mandala Capital and was designated by Mandala Capital to serve on our board of directors as their representative.

Vic C. Knauf, Ph.D., our Chief Scientific Officer, also participated in the Series D Preferred Stock Financing and purchased 3,268 shares of our Series D redeemable convertible preferred stock at an aggregate purchase price of \$10,980 and was issued a warrant to purchase 1,634 shares of our common stock.

CMEA Capital and its affiliates also participated in the Series D Preferred Stock Financing and purchased 462,802 shares of our Series D redeemable convertible preferred stock at an aggregate purchase price of \$1.6 million and were issued warrants to purchase 231,402 shares of our common stock. Peter Gajdos, a member of our board of directors, is a managing director and portfolio manager at CMEA Capital.

All purchasers of our Series D redeemable convertible preferred stock are entitled to specified registration rights. For more information regarding these registration rights, see "Description of Capital Stock—Registration Rights."

Moral Compass Corporation

In July 2012, we executed a term note in the principal amount of \$8.0 million with Moral Compass Corporation, which holds more than 5% of our capital stock. Darby E. Shupp, the chairman of our board of directors, is the Chief Financial Officer of Moral Compass Corporation and has beneficial ownership of the shares held by Moral Compass Corporation. As of June 30, 2014, the principal balance outstanding under this term note was \$8.0 million. We have paid \$780,000 in aggregate interest under this note through June 30, 2014, with such interest accruing at an annual rate equal to prime plus two percent. In November 2014, we amended this note to change the maturity date to the first to occur of (i) April 1, 2016, (ii) the date of an event of default, or (iii) a date designated by Moral Compass Corporation no earlier than the 20th day following our completion of an equity financing with

gross proceeds to us of at least \$50.0 million. In addition, the interest rate on the term loan remains at prime plus 2% through December 31, 2014, after which the rate will increase to 11% per annum until maturity.

We executed an additional term note with Moral Compass Corporation in July 2013 in the principal amount of \$500,000. The principal balance of \$500,000 and accrued interest of \$19,000 was repaid in December 2013.

We have a license agreement with Blue Horse Labs, Inc., or BHL, an affiliate of Moral Compass Corporation. Ms. Shupp, the chairman of our board of directors, is the Treasurer of BHL. Royalty fees due to BHL were \$121,000, \$161,000, and \$11,000 as of December 31, 2012 and 2013 and June 30, 2014, respectively.

Investors' Rights Agreements

We have entered into Investors' Rights Agreements with certain holders of our preferred stock, including entities affiliated with Moral Compass Corporation, Mandala Capital, and Vilmorin & Cie which each hold more than 5% of our capital stock and of which certain of our directors are affiliated. Pursuant to these agreements, these holders are entitled to rights with respect to the registration of their shares following this offering under the Securities Act. For a more detailed description of these registration rights, see "Description of Capital Stock—Registration Rights."

Co-Sale Agreement

In March 2014, we entered into a Co-Sale Agreement with certain holders of our preferred stock, including entities with which certain of our directors are affiliated and entities affiliated with Mandala Capital. This co-sale agreement grants certain of our investors the right of co-sale with respect to proposed transfers of our securities by certain stockholders. Such rights will terminate upon the completion of this offering.

Voting Agreement

In March 2014, we entered into a voting agreement under which certain holders of our capital stock, including entities with which certain of our directors are affiliated and entities affiliated with Mandala Capital, have agreed to vote their shares on certain matters, including with respect to the election of directors. The voting agreement will terminate upon the completion of this offering and thereafter none of our stockholders will have any special rights regarding the election or designation of members of our board of directors or the voting of our capital stock.

Collaboration Agreements

We have several agreements with Vilmorin & Cie (Limagrain), which held more than 5% of our capital stock prior to this offering. We have a research and development agreement with Limagrain in wheat for our NUE trait that we entered into in 2009 and a second one in wheat for our WUE trait entered into in 2011. We have received \$700,000 from Limagrain under these agreements from January 1, 2011 through June 30, 2014. We further expanded our relationship with Limagrain in 2010, when they made a \$25.0 million equity investment in us and we entered into a joint venture focused on the development and commercialization of improved wheat seed in North America, of which a U.S. wholly owned subsidiary of Limagrain owns 65% and we own 35%. See "Business—Key Collaborations" and Note 4 of the notes to our consolidated financial statements for additional information about these arrangements.

Other Transactions

We have granted stock options and other equity awards to our executive officers and certain of our directors. For a description of these options and equity awards, see "Executive Compensation—Outstanding Equity Awards at Fiscal Year-End" and "Management—Director Compensation."

We have not entered into arrangements with any of our executive officers that provide for severance and change in control benefits. However, in connection with the completion of this offering, we anticipate entering into an agreement with each of our named executive officers that may provide for severance or change in control protections, in which case we will disclose the terms of such agreements once finalized.

Indemnification Agreements

We expect to enter into indemnification agreements with each of our current directors, executive officers, and certain key employees upon our reincorporation as a Delaware corporation prior to the completion of this offering. The indemnification agreements and our amended and rested certificate of incorporation and amended and restated bylaws will require us to indemnify our directors and officers to the fullest extent permitted by Delaware law. See "Executive Compensation—Limitation of Liability and Indemnification of Officers and Directors."

Policies and Procedures for Related Party Transactions

Our audit committee charter will be effective upon the completion of this offering. The charter states that our audit committee is responsible for reviewing and approving in advance any related party transaction. All of our directors, officers and employees are required to report to the audit committee prior to entering into any transaction, arrangement or relationship, or any series of similar transactions, arrangements or relationships in which we are to be a participant, the amount involved exceeds \$120,000, and a related person had or will have a direct or indirect material interest, including purchases of goods or services by or from the related person or entities in which the related person has a material interest, indebtedness, guarantees of indebtedness and employment by us of a related person. Prior to the creation of our audit committee, our full board of directors reviewed related party transactions, with any directors abstaining from matters in which the director had an interest.

We believe that we have executed all of the transactions set forth under the section entitled "Certain Relationships and Related Party Transactions" on terms no less favorable to us than we could have obtained from unaffiliated third parties. It is our intention to ensure that all future transactions between us and our officers, directors and principal stockholders and their affiliates are approved by the audit committee of our board of directors and are on terms no less favorable to us than those that we could obtain from unaffiliated third parties.

PRINCIPAL STOCKHOLDERS

The following table sets forth information known to us regarding the beneficial ownership of our common stock as of June 30, 2014, as adjusted to reflect the shares of common stock to be issued and sold by us in this offering, assuming no exercise of the underwriters' option to purchase additional shares, for:

- each person, or group of affiliated persons, known to us to beneficially own more than 5% of our common stock;
- each of our directors;
- each of our named executive officers; and
- all of our directors and executive officers as a group.

Beneficial ownership of shares is determined under the rules of the SEC and generally includes any shares over which a person exercises sole or shared voting or investment power. Except as indicated by footnote, and subject to applicable community property laws, we believe each person identified in the table has sole voting and investment power with respect to all shares of common stock beneficially owned by them. The information does not necessarily indicate beneficial ownership for any other purpose, including for purposes of Section 13(d) and 13(g) of the Securities Act.

Applicable percentage ownership is based on 111,588,682 shares of our common stock outstanding as of June 30, 2014, assuming the automatic conversion of all outstanding shares of our preferred stock into an aggregate of 103,362,446 shares of common stock effective upon the closing of this offering, including the conversion of each share of our existing preferred stock (other than our Series D preferred stock) into one share of common stock and the conversion of all shares of our Series D preferred stock into 9,822,283 shares of common stock (or one share of common stock for each share of Series D preferred stock issued), as if this conversion had occurred as of June 30, 2014. We have based our calculation of the percentage of beneficial ownership after this offering on shares of our common stock subject to stock options or warrants that are currently exercisable or exercisable within 60 days of June 30, 2014 are deemed to be outstanding and to be beneficially owned by the person holding the stock option or warrant for the purpose of computing the number and percentage ownership of outstanding shares of that person. We did not deem these shares outstanding, however, for the purposes of computing the percentage ownership of any other person. Consequently, the denominator for calculating beneficial ownership percentages may be different for each beneficial owner.

Unless otherwise indicated, the address of each beneficial owner listed in the table below is c/o Arcadia Biosciences, Inc., 202 Cousteau Place, Suite 200, Davis, CA 95618.

	Number of Shares	Percentage of Shares Beneficially Owned	
Name of Beneficial Owner	Beneficially Owned	Before the Offering	After the Offering
Named Executive Officers and Directors:			
Eric J. Rey(1)	5,150,000	4.4%	
Vic C. Knauf(2)	1,876,277	1.7	
Wendy S. Neal(3)	653,125	*	
Darby E. Shupp(4)	86,061,462	77.1	
Peter Gajdos		—	
Uday Garg(5)	13,378,125	11.5	
James R. Reis(6)	210,000	*	
Mark W. Wong(7)	200,000	*	
All directors and executive officers as a group (12 persons)(8)	110,405,239	98.2	
5% Stockholders:			
Moral Compass Corporation(4)	86,061,462	77.1	
Entity affiliated with Mandala Capital(5)	13,378,125	11.5	
Vilmorin & Cie(9)	7,375,552	6.6	

* Represents beneficial ownership of less than 1% of the outstanding shares of our common stock.

(1) Consists of 5,150,000 shares issuable pursuant to stock options exercisable within 60 days after June 30, 2014.

- (2) Consists of (i) 31,250 shares of common stock issuable upon conversion of shares of Series A preferred stock, (ii) 3,268 shares of common stock issuable upon conversion of shares of Series D preferred stock, (iii) 1,634 shares issuable upon exercise of a warrant to purchase common stock, and (iv) 1,840,125 shares issuable pursuant to stock to options exercisable within 60 days after June 30, 2014.
- (3) Consists of 653,125 shares issuable pursuant to stock options exercisable within 60 days after June 30, 2014.
- (4) Consists of (i) an aggregate of 85,418,605 shares of common stock issuable upon conversion of Series A, Series B, and Series C preferred stock held by Moral Compass Corporation and (ii) 642,857 shares of common stock held by Moral Compass Corporation. Ms. Shupp is a member of our board of directors and is the CFO of Moral Compass Corporation. Moral Compass Corporation is owned by the John G. Sperling 2012 Irrevocable Trusts No. 1, 2, and 3, or the Sperling Trusts. Terri Bishop, Darby Shupp, and Peter Sperling together serve as trustees of the Sperling Trusts and have shared voting and investment power over the shares held by Moral Compass Corporation. The address of the beneficial owner is 4835 E. Exeter Blvd., Phoenix, AZ 85018.
- (5) Consists of (i) 8,918,750 shares of common stock issuable upon conversion of Series D preferred stock held by Mandala Agribusiness Co-Investments I Limited and (ii) 4,459,375 shares subject to warrants held by Mandala Agribusiness Co-Investments I Limited. Mr. Garg is a member of our board of directors, managing director and a member of the board of directors of Mandala Capital, and a member of the board of directors of Mandala Agribusiness Fund. Mr. Garg, Dominic Redfern, Tej Gujadur, and Sheokumar Gujadur are members of the board of directors of Mandala Agribusiness Fund and exercise shared voting and investment power over the shares owned by

Mandala Agribusiness Co-Investments I Limited. The address of the beneficial owner is C/O GFin Corporate Services Ltd., 9th Floor, Orange Tower, Cybercity, Ebene, Mauritius.

- (6) Consists of 210,000 shares issuable pursuant to stock options exercisable within 60 days after June 30, 2014.
- (7) Consists of 200,000 shares issuable pursuant to stock options exercisable within 60 days after June 30, 2014.
- (8) Consists of (i) 95,059,730 shares beneficially owned by our current directors and executive officers, (ii) 10,884,500 shares subject to options exercisable within 60 days of June 30, 2014, and (iii) 4,461,009 shares subject to a warrant.
- (9) Consists of 7,375,552 shares of common stock held by Vilmorin & Cie. Emmanuel Rougier exercises sole voting and investment power over the shares owned by Vilmorin & Cie. The address of the beneficial owner is 4, quai de la Megisserie, 75001 Paris, France.

DESCRIPTION OF CAPITAL STOCK

General

The following description summarizes certain terms of our capital stock, as they are expected to be in effect upon the completion of this offering. We expect to adopt an amended and restated certificate of incorporation and amended and restated bylaws in connection with this offering, and this description summarizes the provisions that are expected to be included in such documents. Because it is only a summary, it does not contain all the information that may be important to you. For a complete description of the matters set forth in this "Description of Capital Stock," you should refer to our amended and restated certificate of incorporation and amended and restated bylaws and investors' rights agreement, which are or will be included as exhibits to the registration statement of which this prospectus forms a part, and to the applicable provisions of Delaware law.

Upon the completion of this offering, our authorized capital stock will consist of and shares of undesignated preferred stock, \$0.001 par value per share.

shares of common stock, \$0.001 par value per share,

As of June 30, 2014, and assuming the automatic conversion of all outstanding shares of our preferred stock into common stock upon the closing of this offering, there were outstanding:

- 111,588,682 shares of our common stock held by approximately stockholders;
- options to purchase 14,684,182 shares of our common stock; and
- warrants to purchase 5,347,591 shares of our common stock.

Common Stock

Dividend Rights

Subject to preferences that may be applicable to our outstanding preferred stock, holders of common stock are entitled to receive ratably such dividends as may be declared by the board of directors out of funds legally available for that purpose. See "Dividend Policy."

Voting Rights

The holders of our common stock are entitled to one vote for each share held of record on all matters submitted to a vote of the stockholders.

No Preemptive or Similar Rights

The common stock has no preemptive or conversion rights or other subscription rights. The outstanding shares of common stock are, and the shares of common stock to be issued upon completion of this offering will be, fully paid and non-assessable.

Liquidation Rights

In the event of liquidation, dissolution or winding up of the company, the holders of common stock are entitled to share ratably in all assets remaining after payment of liabilities, subject to the prior distribution rights of any outstanding preferred stock.

Preferred Stock

After the completion of this offering, no shares of preferred stock will be outstanding.



Undesignated Preferred Stock

After the closing of this offering, the board of directors will have the authority, without further action by the stockholders, to issue up to shares of preferred stock, \$0.001 par value per share, in one or more series. The board of directors will also have the authority to designate the rights, preferences, privileges and restrictions of each such series, including dividend rights, dividend rates, conversion rights, voting rights, terms of redemption, redemption prices, liquidation preferences, and the number of shares constituting any series.

The issuance of preferred stock may have the effect of delaying, deferring or preventing a change in control of the company without further action by the stockholders. The issuance of preferred stock with voting and conversion rights may also adversely affect the voting power of the holders of common stock. In certain circumstances, an issuance of preferred stock could have the effect of decreasing the market price of the common stock. As of the closing of the offering, no shares of preferred stock will be outstanding. We currently have no plans to issue any shares of preferred stock.

Options

As of June 30, 2014, we had outstanding options to purchase an aggregate of 14,684,182 shares of common stock, with a weighted-average exercise price of \$0.72, pursuant to our 2006 Stock Plan.

Convertible Notes

In September 2013 and December 2013, we issued convertible notes to Mahyco for an aggregate principal amount of \$5.0 million pursuant to a note and warrant purchase agreement, or 2013 Note Agreement. At any time during the five-year term of the notes, Mahyco may convert all or part of the outstanding balance of the note (including principal and accrued but unpaid interest) into our common stock at \$4.13 per share. Mahyco has the right to place another \$5.0 million of convertible debt with us during the five-year term. If Mahyco places such additional convertible debt with us, Mahyco may convert all or part of such additional outstanding balance of the note (including principal and accrued but unpaid interest) into our common stock at \$4.13 per share if such conversion takes place within the first three years of the term. If such conversion takes place in the last two years of the term, Mahyco may convert all or part of the outstanding balance of the note (including principal and accrued but unpaid interest) into our common stock at a price per share equal to 90% of the common stock purchase price in our most recent qualifying financing.

Warrants

As of June 30, 2014, we had warrants outstanding to purchase 5,347,591 shares of common stock.

In connection with the 2013 Note Agreement described above, we issued warrants to Mahyco International Pte Ltd. to purchase 302,665 shares of our common stock at an exercise price of \$4.13 per share. These warrants are expected to remain outstanding upon completion of this offering. These warrants will expire on December 11, 2018.

In connection with our Series D preferred stock financing, we issued warrants to the Series D preferred stock purchasers to purchase an aggregate of 4,911,145 shares of our common stock at an exercise price of \$4.54 per share. These warrants are expected to remain outstanding upon completion of this offering. These warrants will expire on the later of the fifth anniversary of the warrants' issuance dates, which were March 28, 2014, April 8, 2014, May 5, 2014, May 12, 2014, and May 28, 2014, or the second anniversary of the completion of this offering.

In connection with our Series D preferred stock financing, we issued warrants to Piper Jaffray, a placement agent for our Series D preferred stock financing, to purchase 133,781 shares of our common stock at an exercise price of \$3.36 per share. These warrants are expected to remain outstanding upon

completion of this offering. These warrants will expire on the later of April 8, 2019, May 5, 2019, and May 12, 2019, respectively, or the second anniversary of the completion of this offering.

Registration Rights

Following the completion of this offering, the holders of an aggregate of shares of our common stock and certain holders of warrants exercisable for shares of our common stock, or their permitted transferees, are entitled to rights with respect to the registration of these shares under the Securities Act. These rights are provided under the terms of two investors' rights agreements between us and the holders of these shares, and include demand registration rights, short-form registration rights and piggyback registration rights.

The registration rights terminate with respect to the registration rights of an individual holder on the earliest to occur of five years following the completion of this offering or such time as all registrable securities held by such holder can be sold in any 90-day period without registration in compliance with Rule 144 of the Act.

Demand Registration Rights

At any time after 180 days from the date of this prospectus, or after one year from the date of this prospectus, the holders of a majority of the Series D preferred stock and the holders of a majority of all other series of preferred stock, respectively, may request that we effect a registration under the Securities Act covering the public offering and sale of all or part of such registrable securities held by such stockholders. Upon any such demand we must provide notice of such request to all other holders of registrable securities, and then effect the registration of such registrable securities that the initiating holders have requested to register together with all other registrable securities that any other holders of registrable securities have requested to register. Holders of registrable securities may only demand up to a maximum of two registrations per any 12-month period, and are subject to additional limitations described in the investors' rights agreements.

Piggyback Registration Rights

In connection with this offering, holders of registrable securities were entitled to, and the necessary percentage of holders waived, their rights to notice of this offering and to include their registrable securities in this offering. If we register any of our securities for public sale in another offering, including pursuant to any stockholder initiated demand registration, holders of such registrable securities will have the right to include their shares in the registration statement, subject to certain exceptions. The underwriters of any underwritten offering will have the right to limit the number registrable securities to be included in the registration statement, subject to certain restrictions.

Short Form Registration Rights

Following this offering, we may be obligated under our investors' rights agreement to effect a registration on Form S-3 under the Securities Act. At any time after we are qualified to file a registration statement on Form S-3, the holders of such registrable securities may request in writing that we effect a registration on Form S-3 if the proposed aggregate offering price of the shares to be registered by the holders requesting registration is at least \$3.0 million, subject to certain exceptions.

Expenses of Registration

We are obligated to pay certain registration expenses related to any demand, company or Form S-3 registration, other than underwriting discounts, selling commissions and transfer taxes (if any), which will be borne by the holders of such registrable securities.



Anti-Takeover Effects of Provisions of the Amended and Restated Certificate of Incorporation and Amended and Restated Bylaws

Our amended and restated certificate of incorporation and our amended and restated bylaws, which will be in effect upon the completion of this offering, will contain certain provisions that could have the effect of delaying, deterring or preventing another party from acquiring control of us. These provisions and certain provisions of Delaware law, which are summarized below, are expected to discourage coercive takeover practices and inadequate takeover bids. These provisions are also designed, in part, to encourage persons seeking to acquire control of us to negotiate first with our board of directors. We believe that the benefits of increased protection of our potential ability to negotiate more favorable terms with an unfriendly or unsolicited acquirer outweigh the disadvantages of discouraging a proposal to acquire us.

Undesignated Preferred Stock

As discussed above, our board of directors will have the ability to issue preferred stock with voting or other rights or preferences that could impede the success of any attempt to change control of us. These and other provisions may have the effect of deterring hostile takeovers or delaying changes in control or management of our company.

Limits on Ability of Stockholders to Act by Written Consent or Call a Special Meeting

Our amended and restated certificate of incorporation will provide that our stockholders may not act by written consent, which may lengthen the amount of time required to take stockholder actions. As a result, a holder controlling a majority of our capital stock would not be able to amend our bylaws or remove directors without holding a meeting of our stockholders called in accordance with our bylaws.

In addition, our amended and restated bylaws will provide that special meetings of the stockholders may be called only by the chairperson of the board, the Chief Executive Officer or our board of directors. Stockholders may not call a special meeting, which may delay the ability of our stockholders to force consideration of a proposal or for holders controlling a majority of our capital stock to take any action, including the removal of directors.

Requirements for Advance Notification of Stockholder Nominations and Proposals

Our amended and restated bylaws will establish advance notice procedures with respect to stockholder proposals and the nomination of candidates for election as directors, other than nominations made by or at the direction of our board of directors or a committee of our board of directors. These provisions may have the effect of precluding the conduct of certain business at a meeting if the proper procedures are not followed. These provisions may also discourage or deter a potential acquirer from conducting a solicitation of proxies to elect the acquirer's own slate of directors or otherwise attempting to obtain control of our company.

Board Classification

Upon the closing of the offering, our board of directors will be divided into three classes, one class of which is elected each year by our stockholders. The directors in each class will serve three-year terms. For more information on the classified board, see "Management—Board of Directors." A third party may be discouraged from making a tender offer or otherwise attempting to obtain control of us as it is more difficult and time consuming for stockholders to replace a majority of the directors on a classified board.

No Cumulative Voting

Our amended and restated certificate of incorporation and amended and restated bylaws will not permit cumulative voting in the election of directors. Cumulative voting allows a stockholder to vote a portion or all of its shares for one or more candidates for seats on the board of directors. Without cumulative voting, a minority stockholder may not be able to gain as many seats on our board of directors as the stockholder would be able to gain if cumulative voting were permitted. The absence of cumulative voting makes it more difficult for a minority stockholder to gain a seat on our board of directors to influence our board's decision regarding a takeover.

Amendment of Charter and Bylaws Provisions

The amendment of the above provisions of our amended and restated certificate of incorporation will require approval by holders of at least two thirds of our outstanding capital stock entitled to vote generally in the election of directors. The amendment of our bylaws will require approval by the holders of at least two-thirds of our outstanding capital stock entitled to vote generally in the election of directors.

Delaware Anti-Takeover Statute

We will be subject to the provisions of Section 203 of the DGCL regulating corporate takeovers upon our reincorporation as a Delaware corporation prior to the completion of this offering. In general, Section 203 prohibits a publicly held Delaware corporation from engaging, under certain circumstances, in a business combination with an interested stockholder for a period of three years following the date the person became an interested stockholder unless:

- prior to the date of the transaction, our board of directors approved either the business combination or the transaction which resulted in the stockholder becoming an interested stockholder;
- upon completion of the transaction that resulted in the stockholder becoming an interested stockholder, the interested stockholder owned at least 85% of the voting stock of the corporation outstanding at the time the transaction commenced, calculated as provided under Section 203; or
- at or subsequent to the date of the transaction, the business combination is approved by our board of directors and authorized at an annual or special meeting of stockholders, and not by written consent, by the affirmative vote of at least two-thirds of the outstanding voting stock which is not owned by the interested stockholder.

Generally, a business combination includes a merger, asset or stock sale, or other transaction resulting in a financial benefit to the interested stockholder. An interested stockholder is a person who, together with affiliates and associates, owns or, within three years prior to the determination of interested stockholder status, did own 15% or more of a corporation's outstanding voting stock. We expect the existence of this provision to have an anti-takeover effect with respect to transactions our board of directors does not approve in advance. We anticipate that Section 203 may also discourage attempts that might result in a premium over the market price for the shares of common stock held by stockholders.

The provisions of Delaware law and the provisions of our amended and restated certificate of incorporation and amended and restated bylaws, as amended upon the completion of this offering, could have the effect of discouraging others from attempting hostile takeovers and, as a consequence, they might also inhibit temporary fluctuations in the market price of our common stock that often result from actual or rumored hostile takeover attempts. These provisions might also have the effect of

preventing changes in our management. It is possible that these provisions could make it more difficult to accomplish transactions that stockholders might otherwise deem to be in their best interests.

Transfer Agent and Registrar

Upon the completion of this offering, the transfer agent and registrar for our common stock will be . The transfer agent and registrar's address is

Listing

We have applied to have our common stock listed on the

under the trading symbol "RKDA."

SHARES ELIGIBLE FOR FUTURE SALE

Prior to this offering, there has not been a public market for shares of our common stock. Future sales of substantial amounts of shares of our common stock, including shares issued upon the exercise or settlement of outstanding options and warrants, in the public market after this offering, or the possibility of these sales occurring, could cause the prevailing market price for our common stock to fall or impair our ability to raise equity capital in the future. As described below, only a limited number of shares of our common stock will be available for sale shortly after this offering due to contractual and legal restrictions on resale. Nevertheless, sales of our common stock in the public market after such restrictions lapse, or the perception that those sales may occur, could adversely affect the prevailing market price at such time and our ability to raise equity capital in the future.

Upon the completion of this offering, based on the number of shares of our capital stock outstanding as of June 30, 2014, and assuming no exercise or settlement of outstanding options or warrants, we will have outstanding an aggregate of approximately shares of common stock. Of these outstanding shares, all shares of common stock to be sold in this offering, plus up to an additional shares if the underwriters exercise in full their option to purchase additional shares, will be freely tradable in the public market without restriction or further registration under the Securities Act, except for any shares that are held by any of our "affiliates," as that term is defined in Rule 144 of the Securities Act.

The remaining shares of our common stock outstanding after this offering are "restricted securities," as such term is defined in Rule 144 under the Securities Act. These were issued and sold by us in private transactions and are eligible for public sale only if registered under the Securities Act or sold in accordance with Rule 144 or Rule 701 under the Securities Act, each of which is discussed below. Holders of substantially all of our equity securities have entered into lock-up agreements with the underwriters under which they have agreed, subject to specific exceptions, not to sell any of our stock for a period of time following the date of this prospectus, as described below. As a result of these agreements, subject to the provisions of Rule 144 or Rule 701, shares will be available for sale in the public market as follows:

- beginning on the date of this prospectus, all shares of our common stock sold in this offering will be immediately available for sale in the public market; and
- beginning 181 days after the date of this prospectus, the remainder of the shares of our common stock will be eligible for sale in the public market from time to time thereafter, subject in some cases to the volume and other restrictions of Rule 144, as described below.

Lock-up Agreements and Market Stand-Off Agreements

We, all of our directors, officers and substantially all of our securityholders have entered into lock-up agreements that generally provide that these holders will not offer, pledge, sell, agree to sell, directly or indirectly, or otherwise dispose of any shares of common stock or any securities convertible into or exchangeable for shares of common stock without the prior written consent of Credit Suisse Securities (USA) LLC and J.P. Morgan Securities LLC for a period of 180 days from the date of this prospectus, subject to certain exceptions. Credit Suisse Securities (USA) LLC and J.P. Morgan Securities LLC may, in their discretion, release any of the securities subject to these lock-up agreements at any time.

In addition to the restrictions contained in the lock-up agreements described above, we have entered into agreements with stockholders, including our investors' rights agreements and our standard form of stock option agreement, that contain certain market stand-off provisions imposing restrictions on the ability of such stockholders to offer, sell, or transfer our equity securities for a period of 180 days following the date of this prospectus.

Rule 144

In general, under Rule 144 as currently in effect, once we have been subject to public company reporting requirements for at least 90 days, a person who is not deemed to have been one of our affiliates for purposes of the Securities Act at any time during the 90 days preceding a sale and who has beneficially owned the shares proposed to be sold for at least six months, including the holding period of any prior owner other than our affiliates, is entitled to sell such shares without complying with the manner of sale, volume limitation or notice provisions of Rule 144, subject to compliance with the public information requirements of Rule 144. If such a person has beneficially owned the shares proposed to be sold for at least one year, including the holding period of any prior owner other than our affiliates, then such person is entitled to sell such shares without complying with any of the requirements of Rule 144.

In general, under Rule 144, as currently in effect, our affiliates or persons selling shares on behalf of our affiliates are entitled to sell upon expiration of the lockup agreements described above, within any three-month period beginning 90 days after the date of this prospectus, a number of shares that does not exceed the greater of:

- 1% of the number of shares of common stock then outstanding, which will equal approximately shares immediately after this offering; or
- the average weekly trading volume of the common stock during the four calendar weeks preceding the filing of a notice on Form 144 with respect to such sale.

Sales under Rule 144 by our affiliates or persons selling shares on behalf of our affiliates are also subject to certain manner of sale provisions and notice requirements and to the availability of current public information about us.

Rule 701

Rule 701 generally allows a stockholder who purchased shares of our common stock pursuant to a written compensatory plan or contract and who is not deemed to have been an affiliate of our company during the immediately preceding 90 days to sell these shares in reliance upon Rule 144, but without being required to comply with the public information, holding period, volume limitation, or notice provisions of Rule 144. Rule 701 also permits affiliates of our company to sell their Rule 701 shares under Rule 144 without complying with the holding period requirements of Rule 144. All holders of Rule 701 shares, however, are required to wait until 90 days after the date of this prospectus before selling such shares pursuant to Rule 701.

Registration Rights

When this offering is complete, the holders of an aggregate of shares of our common stock, or their transferees, will be entitled to rights with respect to the registration of their shares under the Securities Act. Registration of these shares under the Securities Act would result in these shares becoming freely tradable without restriction under the Securities Act immediately upon the effectiveness of such registration. For a further description of these rights, see "Description of Capital Stock—Registration Rights."

Registration Statement on Form S-8

We intend to file registration statements on Form S-8 under the Securities Act promptly after the completion of this offering to register all of the shares of our common stock issued or reserved for issuance under our 2006 Stock Plan, our 2015 Plan and our ESPP. The registration statements on Form S-8 are expected to become effective immediately upon filing, and shares of our common stock covered by these registration statements will be eligible for sale in the public market, subject to the Rule 144 limitations applicable to affiliates, vesting restrictions and any applicable lock-up agreements and market standoff agreements. For a description of our equity compensation plans, see "Executive Compensation—Employee Benefit and Stock Plans."

MATERIAL U.S. FEDERAL TAX CONSEQUENCES TO NON-U.S. HOLDERS

This section summarizes certain material U.S. federal income tax considerations relating to the ownership and disposition of our common stock sold pursuant to this offering to a "non-U.S. holder" (as defined below). This summary does not provide a complete analysis of all potential tax considerations. The information provided below is based upon provisions of the Code, Treasury regulations promulgated thereunder, administrative rulings and judicial decisions currently in effect. These authorities may change at any time, possibly on a retroactive basis, or the IRS might interpret the existing authorities differently. In either case, the U.S. federal income tax considerations of owning or disposing of our common stock could differ from those described below. As a result, we cannot assure you that the U.S. federal income tax considerations described in this discussion will not be challenged by the IRS or will be sustained by a court if challenged by the IRS.

This summary does not address the tax considerations arising under the alternative minimum tax, the net investment income tax, the laws of any state, local or non-U.S. jurisdiction, or under U.S. federal gift and estate tax laws. In addition, this discussion does not address tax considerations applicable to an investor's particular circumstances or to investors that may be subject to special tax rules, including, without limitation:

- banks, insurance companies, or other financial institutions;
- partnerships or entities or arrangements treated as partnerships or other pass-through entities for U.S. federal income tax purposes (or investors in such entities);
- corporations that accumulate earnings to avoid U.S. federal income tax;
- tax-exempt or governmental organizations or tax-qualified retirement plans;
- real estate investment trusts or regulated investment companies;
- controlled foreign corporations or passive foreign investment companies;
- persons who acquired our common stock pursuant to the exercise of an employee stock option or otherwise as compensation for services;
- dealers in securities or currencies;
- traders in securities that elect to use a mark-to-market method of accounting for their securities holdings;
- persons that own, or are deemed to own, more than 5% of our capital stock (except to the extent specifically set forth below);
- certain former citizens or long-term residents of the United States;
- persons who hold our common stock as a position in a hedging transaction, "straddle," "conversion transaction" or other risk reduction transaction;
- persons who do not hold our common stock as a capital asset within the meaning of Section 1221 of the Code (generally, for investment purposes); or
- persons deemed to sell our common stock under the constructive sale provisions of the Code.

In addition, if a partnership or entity classified as a partnership for U.S. federal income tax purposes is a beneficial owner of our common stock, the tax treatment of a partner in the partnership or an owner of the entity will depend upon the status of the partner or other owner and the activities of the partnership or other entity. Accordingly, this summary does not address U.S. federal income tax considerations applicable to partnerships that hold our common stock, and partners in such partnerships should consult their tax advisors.

INVESTORS CONSIDERING THE PURCHASE OF OUR COMMON STOCK SHOULD CONSULT THEIR OWN TAX ADVISORS REGARDING THE APPLICATION OF THE U.S. FEDERAL INCOME, GIFT AND ESTATE TAX LAWS TO THEIR PARTICULAR SITUATIONS AND THE CONSEQUENCES OF FOREIGN, STATE OR LOCAL LAWS, AND TAX TREATIES.

Non-U.S. Holder Defined

For purposes of this summary, a "non-U.S. holder" is any holder of our common stock, other than an entity taxable as a partnership for U.S. federal income tax purposes that is not:

- an individual who is a citizen or resident of the United States;
- a corporation, or other entity taxable as a corporation for U.S. federal income tax purposes, created or organized under the laws of the United States, any state therein or the District of Columbia or otherwise treated as such for U.S. federal income tax purposes;
- a trust that (1) is subject to the primary supervision of a U.S. court and one or more U.S. persons have authority to control all substantial decisions of the trust or (2) has a valid election in effect under applicable Treasury regulations to be treated as a U.S. person; or
- an estate whose income is subject to U.S. federal income tax regardless of source.

If you are a non-U.S. citizen who is an individual, you may, in many cases, be deemed to be a resident alien, as opposed to a nonresident alien, by virtue of being present in the United States for at least 31 days in the calendar year and for an aggregate of at least 183 days during a three-year period ending in the current calendar year. For these purposes, all the days present in the current year, one-third of the days present in the immediately preceding year, and one-sixth of the days present in the second preceding year are counted. Resident aliens are subject to U.S. federal income tax as if they were U.S. citizens. Such an individual is urged to consult his or her own tax advisor regarding the U.S. federal income tax consequences of the ownership, sale, exchange or other disposition of our common stock.

Distributions

We do not expect to declare or make any distributions on our common stock in the foreseeable future. If we do make any distributions on shares of our common stock, however, such distributions will constitute dividends for U.S. federal income tax purposes to the extent paid from our current or accumulated earnings and profits, as determined under U.S. federal income tax principles. Distributions in excess of our current and accumulated earnings and profits will constitute a return of capital that is applied against and reduces, but not below zero, a non-U.S. holder's adjusted tax basis in shares of our common stock. Any remaining excess will be treated as gain realized on the sale or other disposition of our common stock. See "—Sale of Common Stock."

Subject to the discussion below regarding the Foreign Account Tax Compliance Act, or FATCA, and backup withholding, any distribution made to a non-U.S. holder on our common stock that is not effectively connected with a non-U.S. holder's conduct of a trade or business in the United States will generally be subject to U.S. withholding tax at a 30% rate. The withholding tax might not apply, however, or might apply at a reduced rate, under the terms of an applicable income tax treaty between the United States and the non-U.S. holder's country of residence. You should consult your tax advisors regarding your entitlement to benefits under a relevant income tax treaty. Generally, in order for us or our paying agent to withhold tax at a lower treaty rate, a non-U.S. holder must certify its entitlement to treaty benefits. A non-U.S. holder generally can meet this certification requirement by providing an IRS Form W-8BEN, W-8BEN-E, any successor form to the IRS Form W-8BEN or W-8BEN-E, or appropriate substitute form to us or our paying agent. If the non-U.S. holder holds the stock through a financial institution or other agent acting on the holder's behalf, the holder will be required to provide appropriate documentation to the agent. The holder's agent will then be required to provide

certification to us or our paying agent, either directly or through other intermediaries. If you are eligible for a reduced rate of U.S. federal withholding tax under an income tax treaty, you may obtain a refund or credit from the IRS of any excess amounts withheld by filing an appropriate claim for a refund with the IRS in a timely manner.

Distributions received by a non-U.S. holder that are effectively connected with a U.S. trade or business conducted by the non-U.S. holder, and, if required by an applicable income tax treaty between the United States and the non-U.S. holder's country of residence, are attributable to a permanent establishment maintained by the non-U.S. holder in the United States, are not subject to such withholding tax. To obtain this exemption, a non-U.S. holder must provide us with an IRS Form W-8ECI properly certifying such exemption. Such effectively connected distributions, although not subject to U.S. withholding tax, are generally taxed at the same graduated rates applicable to U.S. persons, net of certain deductions and credits. In addition to the graduated tax described above, distributions received by corporate non-U.S. holders that are effectively connected with a U.S. trade or business of the corporate non-U.S. holder may also be subject to a branch profits tax equal to 30% of its effectively connected earnings and profits for the taxable year, as adjusted for certain items, although an applicable income tax treaty between the United States and the non-U.S. holder's country of residence might provide for a lower rate.

Sale of Common Stock

Subject to the discussion below regarding FATCA and backup withholding, non-U.S. holders will generally not be subject to U.S. federal income tax on any gains realized on the sale, exchange or other disposition of common stock unless:

- the gain (1) is effectively connected with the conduct by the non-U.S. holder of a U.S. trade or business and (2) if required by an applicable income tax treaty between the United States and the non-U.S. holder's country of residence, is attributable to a permanent establishment (or, in the case of an individual, a fixed base) maintained by the non-U.S. holder in the United States (in which case the special rules described below apply);
- the non-U.S. holder is an individual who is present in the United States for 183 days or more in the taxable year of the sale, exchange or other disposition of our common stock, and certain other requirements are met (in which case the gain would be subject to a flat 30% tax, or such reduced rate as may be specified by an applicable income tax treaty, which may be offset by U.S.-source capital losses, even though the individual is not considered a resident of the United States); or
- the rules of the Foreign Investment in Real Property Tax Act, or FIRPTA, treat the gain as effectively connected with a U.S. trade or business.

The FIRPTA rules may apply to a sale, exchange or other disposition of our common stock if we are at the time of the disposition, or were within the shorter of the five-year period preceding the disposition and the non-U.S. holder's holding period, a "U.S. real property holding corporation," or USRPHC. In general, we would be a USRPHC if interests in U.S. real property comprised at least half of the value of our business assets. If we are or become a USRPHC, as long as our common stock is regularly traded on an established securities market, such common stock will be treated as U.S. real property interests subject to the FIRPTA rules only if a non-U.S. holder actually owns or constructively holds more than 5% of our outstanding common stock.

If any gain from the sale, exchange or other disposition of common stock, (1) is effectively connected with a U.S. trade or business conducted by a non-U.S. holder and (2) if required by an applicable income tax treaty between the United States and the non-U.S. holder's country of residence, is attributable to a permanent establishment (or, in the case of an individual, a fixed base) maintained by such non-U.S. holder in the United States, then the gain generally will be subject to U.S. federal



income tax at the same graduated rates applicable to U.S. persons, net of certain deductions and credits. If the non-U.S. holder is a corporation, under certain circumstances, that portion of its earnings and profits that is effectively connected with its U.S. trade or business, subject to certain adjustments, generally would be subject to a "branch profits tax." The branch profits tax rate is equal to 30% of its effectively connected earnings and profits for the taxable year, as adjusted for certain items, although an applicable income tax treaty between the United States and the non-U.S. holder's country of residence might provide for a lower rate.

Backup Withholding and Information Reporting

The Code and the Treasury regulations require those who make specified payments to report the payments to the IRS. Among the specified payments are dividends and proceeds paid by brokers to their customers. The required information returns enable the IRS to determine whether the recipient properly included the payments in income. This reporting regime is reinforced by "backup withholding" rules. These rules require the payors to withhold tax from payments subject to information reporting if the recipient fails to cooperate with the reporting regime by failing to provide his taxpayer identification number to the payor, furnishing an incorrect identification number, failing to report interest or dividends on his U.S. tax returns, or failing to otherwise establish an exemption to these rules. The backup withholding rules do not apply to payments to corporations, whether domestic or foreign, provided that they establish such exemption.

Payments to non-U.S. holders of dividends on common stock generally will not be subject to backup withholding, and payments of proceeds made to non-U.S. holders by a broker upon a sale of common stock will not be subject to information reporting or backup withholding, in each case so long as the non-U.S. holder certifies its nonresident status (and we or our paying agent do not have actual knowledge or reason to know the holder is a U.S. person or that the conditions of any other exemption are not, in fact, satisfied) or otherwise establishes an exemption. The certification procedures to claim treaty benefits described under "Distributions" above will generally satisfy the certification requirements necessary to avoid the backup withholding tax. We must report annually to the IRS any dividends paid to each non-U.S. holder and the tax withheld, if any, with respect to these dividends. Copies of these reports may be made available to tax authorities in the country where the non-U.S. holder resides.

Backup withholding is not an additional tax. Any amounts withhold from a payment to a holder of common stock under the backup withholding rules can be credited against any U.S. federal income tax liability of the holder and may entitle the holder to a refund from the IRS, provided that the required information is furnished to the IRS in a timely manner.

Foreign Account Tax Compliance Act (FATCA)

FATCA imposes U.S. federal withholding tax of 30% on certain types of U.S. source "withholdable payments" (including dividends and the gross proceeds from the sale or other disposition of U.S. stock) to foreign financial institutions, which are broadly defined for this purpose, and other non-U.S. entities that fail to comply with certain certification and information reporting requirements regarding U.S. account holders or owners of such institutions or entities. The obligation to withhold under FATCA applies to any dividends on our common stock and is currently expected to apply to gross proceeds from the disposition of our common stock paid after December 31, 2016. An intergovernmental agreement between the United States and an applicable foreign country may modify the requirements described in this paragraph. Non-U.S. holders should consult their own tax advisors regarding the possible implications of FATCA on their investment in our common stock.

THE PRECEDING DISCUSSION OF U.S. FEDERAL INCOME TAX CONSIDERATIONS IS FOR GENERAL INFORMATION ONLY. IT IS NOT TAX ADVICE. EACH PROSPECTIVE INVESTOR SHOULD CONSULT ITS OWN TAX ADVISOR REGARDING THE PARTICULAR U.S. FEDERAL, STATE, LOCAL AND NON-U.S. TAX CONSEQUENCES OF PURCHASING, HOLDING AND DISPOSING OF OUR COMMON STOCK, INCLUDING THE CONSEQUENCES OF ANY PROPOSED CHANGE IN APPLICABLE LAWS.



UNDERWRITING

Under the terms and subject to the conditions contained in an underwriting agreement dated , we have agreed to sell to the underwriters named below, for whom Credit Suisse Securities (USA) LLC and J.P. Morgan Securities LLC are acting as representatives, the following respective numbers of shares of common stock:

<u>Underwriter</u>	Number of Shares
Credit Suisse Securities (USA) LLC	
J.P. Morgan Securities LLC	
Total	

The underwriting agreement provides that the underwriters are obligated to purchase all the shares of common stock in the offering if any are purchased, other than those shares covered by the option to purchase additional shares described below. The underwriting agreement also provides that if an underwriter defaults, the purchase commitments of non-defaulting underwriters may be increased or the offering may be terminated.

We have granted to the underwriters a 30-day option to purchase on a pro rata basis up to underwriting discounts and commissions. additional shares at the initial public offering price less the

The underwriters propose to offer the shares of common stock initially at the public offering price on the cover page of this prospectus and to selling group members at that price less a selling concession of \$ per share. After the initial public offering the underwriters may change the public offering price and selling concession to broker-dealers.

The following table summarizes the compensation we will pay:

	Per Share		To	tal
	Without	With	Without	With
	Option to	Option to	Option to	Option to
	Purchase	Purchase	Purchase	Purchase
	Additional	Additional	Additional	Additional
	Shares	Shares	Shares	Shares
Underwriting discounts and commissions paid by us	\$	\$	\$	\$

We estimate that our total expenses for this offering, excluding the underwriting discounts and commissions, will be approximately \$ to reimburse the underwriters for certain FINRA-related expenses incurred by them in connection with this offering in an amount up to \$

. We have also agreed

The underwriters have informed us that they do not expect sales to accounts over which the underwriters have discretionary authority to exceed 5% of the shares of common stock being offered.

We have agreed that we will not offer, sell, contract to sell, pledge or otherwise dispose of, directly or indirectly, or file with the Securities and Exchange Commission a registration statement under the Securities Act relating to, any shares of our common stock or securities convertible into or exchangeable or exercisable for any shares of our common stock, or publicly disclose the intention to make any offer, sale, pledge, disposition or filing, without the prior written consent of Credit Suisse Securities (USA) LLC and J.P. Morgan Securities LLC for a period of 180 days after the date of this prospectus, except issuances pursuant to the exercise of employee stock options outstanding on the date hereof.

Our officers, directors and substantially all of our existing securityholders have agreed that they will not offer, sell, contract to sell, pledge or otherwise dispose of, directly or indirectly, any shares of

our common stock or securities convertible into or exchangeable or exercisable for any shares of our common stock, enter into a transaction that would have the same effect, or enter into any swap, hedge or other arrangement that transfers, in whole or in part, any of the economic consequences of ownership of our common stock, whether any of these transactions are to be settled by delivery of our common stock or other securities, in cash or otherwise, or publicly disclose the intention to make any offer, sale, pledge or disposition, or to enter into any transaction, swap, hedge or other arrangement, without, in each case, the prior written consent of Credit Suisse Securities (USA) LLC and J.P. Morgan Securities LLC for a period of 180 days after the date of this prospectus, subject to limited exceptions.

We have agreed to indemnify the underwriters against liabilities under the Securities Act, or contribute to payments that the underwriters may be required to make in that respect.

We will apply to list the shares of common stock on the under the symbol "RKDA."

In connection with the listing of the common stock on the of beneficial owners. , the underwriters will undertake to sell round lots of 100 shares or more to a minimum

Prior to this offering, there has been no public market for our common stock. The initial public offering price will be determined by negotiations between us and the representatives of the underwriters. In determining the initial public offering price, we and the representatives of the underwriters expect to consider a number of factors including:

- the information set forth in this prospectus and otherwise available to the representatives;
- our prospects and the history and prospects for the industry in which we compete;
- an assessment of our management;
- our prospects for future earnings;
- the general condition of the securities markets at the time of this offering;
- the recent market prices of, and demand for, publicly traded common stock of generally comparable companies; and
- other factors deemed relevant by the underwriters and us.

Neither we nor the underwriters can assure investors that an active trading market will develop for our common shares, or that the shares will trade in the public market at or above the initial public offering price.

In connection with the offering the underwriters may engage in stabilizing transactions, over-allotment transactions, syndicate covering transactions, penalty bids and passive market making in accordance with Regulation M under the Exchange Act.

- Stabilizing transactions permit bids to purchase the underlying security so long as the stabilizing bids do not exceed a specified maximum.
- Over-allotment involves sales by the underwriters of shares in excess of the number of shares the underwriters are obligated to purchase, which creates a syndicate short position. The short position may be either a covered short position or a naked short position. In a covered short position, the number of shares over-allotted by the underwriters is not greater than the number of additional shares that they have the option to purchase. In a naked short position, the number of shares involved is greater than the number of additional shares that they have the option to purchase. The underwriters may close out any covered short position by either exercising their option to purchase additional shares and/or purchasing shares in the open market.
- Syndicate covering transactions involve purchases of the common stock in the open market after the distribution has been completed in order to cover syndicate short positions. In determining



the source of shares to close out the short position, the underwriters will consider, among other things, the price of shares available for purchase in the open market as compared to the price at which they may purchase additional shares through their option. If the underwriters sell more shares than could be covered by the option to purchase additional shares, a naked short position, the position can only be closed out by buying shares in the open market. A naked short position is more likely to be created if the underwriters are concerned that there could be downward pressure on the price of the shares in the open market after pricing that could adversely affect investors who purchase in the offering.

- Penalty bids permit the representatives to reclaim a selling concession from a syndicate member when the common stock originally sold by the syndicate member is purchased in a stabilizing or syndicate covering transaction to cover syndicate short positions.
- In passive market making, market makers in the common stock who are underwriters or prospective underwriters may, subject to limitations, make bids for or purchases of our common stock until the time, if any, at which a stabilizing bid is made.

These stabilizing transactions, syndicate covering transactions and penalty bids may have the effect of raising or maintaining the market price of our common stock or preventing or retarding a decline in the market price of the common stock. As a result the price of our common stock may be higher than the price that might otherwise exist in the open market. These transactions may be effected on the or otherwise and, if commenced, may be discontinued at any time.

A prospectus in electronic format may be made available on the web sites maintained by one or more of the underwriters, or selling group members, if any, participating in this offering and one or more of the underwriters participating in this offering may distribute prospectuses electronically. The representatives may agree to allocate a number of shares to underwriters and selling group members for sale to their online brokerage account holders. Internet distributions will be allocated by the underwriters and selling group members that will make internet distributions on the same basis as other allocations.

Certain of the underwriters and their affiliates have provided in the past to us and our affiliates and may provide from time to time in the future certain commercial banking, financial advisory, investment banking and other services for us and such affiliates in the ordinary course of their business, for which they have received and may continue to receive customary fees and commissions. In addition, from time to time, certain of the underwriters and their affiliates may effect transactions for their own account or the account of customers, and hold on behalf of themselves or their customers, long or short positions in our debt or equity securities or loans, and may do so in the future.

Selling Restrictions

General

Other than in the United States, no action has been taken by us or the underwriters that would permit a public offering of the securities offered by this prospectus in any jurisdiction where action for that purpose is required. The securities offered by this prospectus may not be offered or sold, directly or indirectly, nor may this prospectus or any other offering material or advertisements in connection with the offer and sale of any such securities be distributed or published in any jurisdiction, except under circumstances that will result in compliance with the applicable rules and regulations of that jurisdiction. Persons into whose possession this prospectus comes are advised to inform themselves about and to observe any restrictions relating to the offering and the distribution of this prospectus. This prospectus does not constitute an offer to sell or a solicitation of an offer to buy any securities offered by this prospectus in any jurisdiction in which such an offer or a solicitation is unlawful.

United Kingdom

This document is only being distributed to and is only directed at (i) persons who are outside the United Kingdom or (ii) to investment professionals falling within Article 19(5) of the Financial Services and Markets Act 2000 (Financial Promotion) Order 2005 (the "Order") or (iii) high net worth entities, and other persons to whom it may lawfully be communicated, falling within Article 49(2)(a) to (d) of the Order (all such persons together being referred to as "relevant persons"). The securities are only available to, and any invitation, offer or agreement to subscribe, purchase or otherwise acquire such securities will be engaged in only with, relevant persons. Any person who is not a relevant person should not act or rely on this document or any of its contents.

European Economic Area

In relation to each Member State of the European Economic Area which has implemented the Prospectus Directive (each, a "Relevant Member State"), from and including the date on which the European Union Prospectus Directive (the "EU Prospectus Directive") was implemented in that Relevant Member State (the "Relevant Implementation Date") an offer of securities described in this prospectus may not be made to the public in that Relevant Member State prior to the publication of a prospectus in relation to the shares which has been approved by the competent authority in that Relevant Member State or, where appropriate, approved in another Relevant Member State and notified to the competent authority in that Relevant Member State or, where appropriate, except that, with effect from and including the Relevant Implementation Date, an offer of securities described in this prospectus may be made to the public in that Relevant Member State at any time:

- to any legal entity which is a qualified investor as defined under the EU Prospectus Directive;
- to fewer than 100 or, if the Relevant Member State has implemented the relevant provision of the 2010 PD Amending Directive, 150 natural or legal persons (other than qualified investors as defined in the EU Prospectus Directive); or
- in any other circumstances falling within Article 3(2) of the EU Prospectus Directive, provided that no such offer of securities described in this prospectus shall result in a requirement for the publication by us of a prospectus pursuant to Article 3 of the EU Prospectus Directive.

For the purposes of this provision, the expression an "offer of securities to the public" in relation to any securities in any Relevant Member State means the communication in any form and by any means of sufficient information on the terms of the offer and the securities to be offered so as to enable an investor to decide to purchase or subscribe for the securities, as the same may be varied in that Member State by any measure implementing the EU Prospectus Directive in that Member State. The expression "EU Prospectus Directive" means Directive 2003/71/EC (and any amendments thereto, including the 2010 PD Amending Directive, to the extent implemented in the Relevant Member State) and includes any relevant implementing measure in each Relevant Member State, and the expression "2010 PD Amending Directive" means Directive 2010/73/EU.

Hong Kong

The shares may not be offered or sold by means of any document other than (i) in circumstances that do not constitute an offer to the public within the meaning of the Companies Ordinance (Cap.32, Laws of Hong Kong), or (ii) to "professional investors" within the meaning of the Securities and Futures Ordinance (Cap.571, Laws of Hong Kong) and any rules made thereunder, or (iii) in other circumstances that do not result in the document being a "prospectus" within the meaning of the Companies Ordinance (Cap.32, Laws of Hong Kong), and no advertisement, invitation or document relating to the shares may be issued or may be in the possession of any person for the purpose of issue (in each case whether in Hong Kong or elsewhere), that is directed at, or the contents of which are

likely to be accessed or read by, the public in Hong Kong (except if permitted under the laws of Hong Kong) other than with respect to shares that are or are intended to be disposed of only to persons outside Hong Kong or only to "professional investors" within the meaning of the Securities and Futures Ordinance (Cap.571, Laws of Hong Kong) and any rules made thereunder.

Singapore

This prospectus has not been registered as a prospectus with the Monetary Authority of Singapore. Accordingly, this prospectus and any other document or material in connection with the offer or sale, or invitation for subscription or purchase, of the shares may not be circulated or distributed, nor may the shares be offered or sold, or be made the subject of an invitation for subscription or purchase, whether directly or indirectly, to persons in Singapore other than (i) to an institutional investor under Section 274 of the Securities and Futures Act, Chapter 289 of Singapore, or the SFA, (ii) to a relevant person, or any person pursuant to Section 275(1A), and in accordance with the conditions, specified in Section 275 of the SFA or (iii) otherwise pursuant to, and in accordance with the conditions of, any other applicable provision of the SFA.

Where the shares are subscribed or purchased under Section 275 by a relevant person that is: (a) a corporation (which is not an accredited investor) the sole business of which is to hold investments and the entire share capital of which is owned by one or more individuals, each of whom is an accredited investor; or (b) a trust (where the trustee is not an accredited investor) whose sole purpose is to hold investments and where each beneficiary of which is an accredited investor, shares, debentures and units of shares and debentures of that corporation or the beneficiaries' rights and interest in that corporation or trust shall not be transferable for six months after that corporation or that trust has acquired the shares under Section 275 except: (1) to an institutional investor under Section 274 of the SFA or to a relevant person, or any person pursuant to Section 275(1A), and in accordance with the conditions, specified in Section 275 of the SFA; (2) where no consideration is given for the transfer; or (3) by operation of law.

Switzerland

This document, as well as any other material relating to the shares of our common stock, which are the subject of the offering contemplated by this prospectus, does not constitute an issue prospectus pursuant to Article 652a of the Swiss Code of Obligations. The shares will not be listed on the SIX Swiss Exchange and, therefore, the documents relating to the shares, including, but not limited to, this document, do not claim to comply with the disclosure standards of the listing rules of the SIX Swiss Exchange and corresponding prospectus schemes annexed to the listing rules of the SIX Swiss Exchange.

The shares are being offered in Switzerland by way of a private placement, i.e., to a small number of selected investors only, without any public offer and only to investors who do not purchase the shares with the intention to distribute them to the public. The investors will be individually approached by us from time to time.

Notice to Residents of Canada

The distribution of the shares in Canada is being made only in the provinces of Ontario and Quebec on a private placement basis such that the shares may be sold only to purchasers resident in those provinces purchasing as principal that are both "accredited investors" as defined in National Instrument 45-106 *Prospectus and Registration Exemptions* and "permitted clients" as defined in National Instrument 31-103 *Registration Requirements, Exemptions and Ongoing Registrant Obligations.* Any resale of the shares must be made in accordance with an exemption from the prospectus requirements and in compliance with the registration requirements of applicable securities laws.

LEGAL MATTERS

The validity of the shares of common stock offered hereby will be passed upon for us by Orrick, Herrington & Sutcliffe LLP, San Francisco, California. Certain legal matters in connection with this offering will be passed upon for the underwriters by Cooley LLP, San Francisco, California.

EXPERTS

The consolidated financial statements as of December 31, 2012 and 2013 and for each of the two years in the period ended December 31, 2013 included in this prospectus have been audited by Deloitte & Touche LLP, an independent registered public accounting firm, as stated in their report appearing herein. Such financial statements have been so included in reliance upon the report of such firm given upon their authority as experts in accounting and auditing.

ADDITIONAL INFORMATION

We have filed with the SEC a registration statement on Form S-1, including exhibits and schedules filed with the registration statement, of which this prospectus is a part, under the Securities Act with respect to the shares of common stock we propose to sell in this offering. This prospectus does not contain all of the information set forth in the registration statement and exhibits and schedules to the registration statement. For further information with respect to our company and the shares of common stock to be sold in this offering, reference is made to the registration statement, including the exhibits and schedules thereto. Statements contained in this prospectus as to the contents of any contract or other document referred to in this prospectus is qualified in all respects by the exhibit to which the reference relates. Copies of the registration statement, including the exhibits and schedules to the registration statement, may be examined without charge at the public reference room of the SEC, 100 F Street, N.E., Room 1580, Washington, DC 20549. Information about the operation of the public reference room may be obtained by calling the SEC at 1-800-SEC-0300. Copies of all or a portion of the registration statement can be obtained from the public reference room of the SEC upon payment of prescribed fees. Our SEC filings, including our registration statement, are also available to you, free of charge, on the SEC's website at http://www.sec.gov.

As a result of this offering, we will become subject to the information and reporting requirements of the Exchange Act and, in accordance with this law, will file periodic reports, proxy statements and other information with the SEC. These periodic reports, proxy statements and other SEC information will be available for inspection and copying at the SEC's public reference facilities and the website referred to above. We also maintain a website at http://www.arcadiabio.com. When this offering is complete, you may access our annual reports on Form 10-K, quarterly reports on Form 10-Q, current reports on Form 8-K and amendments to those reports filed or furnished pursuant to Section 13(a) or 15(d) of the Exchange Act with the SEC free of charge at our website as soon as reasonably practicable after such material is electronically filed with, or furnished to, the SEC. The information contained in, or that can be accessed through, our website is not part of this prospectus or the registration statement of which it forms a part.

140

ARCADIA BIOSCIENCES, INC. INDEX TO CONSOLIDATED FINANCIAL STATEMENTS

Consolidated Financial Statements:	
Consolidated Balance Sheets	<u>F-3</u>
Consolidated Statements of Operations	<u>F-4</u>
Consolidated Statements of Redeemable and Convertible Preferred Stock and Stockholders' Deficit	<u>F-5</u>
Consolidated Statements of Cash Flows	<u>F-6</u>
Notes to Consolidated Financial Statements	F-7

REPORT OF INDEPENDENT REGISTERED PUBLIC ACCOUNTING FIRM

The Board of Directors and Stockholders of Arcadia Biosciences, Inc. Davis, California

We have audited the accompanying consolidated balance sheets of Arcadia Biosciences, Inc. and its subsidiary (the "Company") as of December 31, 2013 and 2012, and the related consolidated statements of operations, redeemable and convertible preferred stock and stockholders' deficit, and cash flows for each of the two years in the period ended December 31, 2013. These financial statements are the responsibility of the Company's management. Our responsibility is to express an opinion on the financial statements based on our audits.

We conducted our audits in accordance with the standards of the Public Company Accounting Oversight Board (United States). Those standards require that we plan and perform the audit to obtain reasonable assurance about whether the financial statements are free of material misstatement. The Company is not required to have, nor were we engaged to perform, an audit of its internal control over financial reporting. Our audits included consideration of internal control over financial reporting as a basis for designing audit procedures that are appropriate in the circumstances, but not for the purpose of expressing an opinion on the effectiveness of the Company's internal control over financial statements, assessing the accounting principles used and significant estimates made by management, as well as evaluating the overall financial statement presentation. We believe that our audits provide a reasonable basis for our opinion.

In our opinion, such consolidated financial statements present fairly, in all material respects, the financial position of Arcadia Biosciences, Inc. and subsidiary at December 31, 2013 and 2012, and the results of their operations and their cash flows for each of the two years in the period ended December 31, 2013, in conformity with accounting principles generally accepted in the United States of America.

/s/ Deloitte & Touche LLP

Phoenix, Arizona November 12, 2014



Consolidated Balance Sheets

(In thousands, except share and per share amounts)

	As of I	Dece	mber 31,	As of June 30.	Pro Forma Stockholders' Equity As of June 30,
	2012		2013	2014 (unaudited	2014
ASSETS				(unauuncu) (unautricu)
Current assets:					
Cash and cash equivalents	\$ 5,35	50	\$ 2,835	\$ 25,6	75
Accounts receivable	65	6	649	2	52
Amounts due from related parties	10		100		_
Unbilled revenue	47		275		35
Inventories—current	89		450		09
Prepaid expenses and other current assets	39	8	258	2	14
Total current assets	7,88		4,567	27,6	85
Property and equipment, net	1,12	25	941	7	59
Inventories—noncurrent	1,56		2,536	2,9	04
Investment in equity method investee	2,77	2	932		_
Cost method investment	-	_	500	1,4	
Other noncurrent assets	1	.9	66		49
TOTAL ASSETS	\$ 13,35	59	\$ 9,542	\$ 32,8	47
LIABILITIES, REDEEMABLE AND CONVERTIBLE PREFERRED STOCK AND STOCKHOLDERS' DEFICIT					_
Current liabilities:					
Accounts payable and accrued expenses	\$ 2.03	35	\$ 2.513	\$ 2.7	59
Amounts due to related parties	15	57	197		46
Promissory notes—current	-	_	955	1,0	04
Convertible promissory notes	-	_	3,613	3,8	58
Unearned revenue—current	1,16	64	1,074	8	63
Derivative liabilities related to convertible promissory notes	-	_	1,192	9	94
Total current liabilities	3,35	6	9,544	9.5	24
Promissory notes—noncurrent		_	1,924	1,4	10
Note payable to related party	8,00	00	8,000	8,0	00
Unearned revenue—noncurrent	4,68	37	4,371	4,1	60
Other noncurrent liabilities	3,00	00	3,000	3,0	00
Total liabilities	19.04	13	26,839	26.0	
Commitments and contingencies (Note 8)		_			<u> </u>
Redeemable convertible preferred stock, no par value—10,553,770 (unaudited) authorized as of June 30, 2014; 9,822,283 (unaudited) issued and outstanding as of June 30, 2014; aggregate liquidation					
preferences of \$34,005 (unaudited) as of June 30, 2014	-	_	—	30,8	78
Convertible preferred stock, no par value—94,586,346 (unaudited) shares authorized as of June 30, 2014:					
93,540,163 (unaudited) issued and outstanding as of June 30, 2014; aggregate liquidation preferences of					
\$93,540 (unaudited) as of June 30, 2014	-	-	_	48,7	83
Stockholders' deficit:					
Convertible preferred stock, no par value—94,586,346 shares authorized as of December 31, 2012 and 2013: 93,540,163 issued and outstanding as of December 31, 2012 and 2013; aggregate liquidation preferences of \$93,540 as of December 31, 2012 and 2013					
Common stock, no par value—135,000,000 shares authorized as of December 31, 2012 and 2013 and 140,000,000 (unaudited) shares authorized as of June 30, 2014, 8,187,736, 8,226,236 and 8,226,236	-	-	_		
(unaudited) issued and outstanding as of December 31, 2012 and 2013 and June 30, 2014;	_	_	_		_
Additional paid-in capital	76,75	52	78,334	32,0	10
Accumulated deficit	(82,43		(95,631)	(104,9	
Total stockholders' deficit	(5,68		(17,297)	(72,9	
TOTAL LIABILITIES, REDEEMABLE AND CONVERTIBLE PREFERRED STOCK AND			<u> (=: ,=57</u>)		
STOCKHOLDERS' DEFICIT	\$ 13,35	59	\$ 9,542	\$ 32,8	47

See accompanying notes to consolidated financial statements.

Consolidated Statements of Operations

(In thousands, except share and per share amounts)

		Year Ended December 31,				Six Months Ended June 30,				
		2012	_	2013	_	2013	2014			
Revenues:						(unau	aite	a)		
Product	\$	1,317	\$	1,102	\$	847	\$	199		
License	•	2,526		1,625		311	•	371		
Contract research and government grants		3,167		3,751		1,496		2,112		
Total revenues (which includes \$206, \$144, \$22 and \$47 from					_					
related parties—Note 15)		7,010		6,478		2,654		2,682		
Operating expenses:										
Cost of product revenues		909		673		494		137		
Research and development		7,948		8,404		3,794		4,258		
Selling, general and administrative		8,283		7,967		4,020		5,867		
Total operating expenses	_	17,140		17,044		8,308		10,262		
Loss from operations		(10,130)	-	(10,566)		(5,654)		(7,580)		
Interest expense		(186)		(626)		(209)		(783)		
Other income, net		8		5		5		200		
Loss before income taxes and equity in loss of unconsolidated	_				_					
entity		(10,308)		(11,187)		(5,858)		(8,163)		
Income tax provision		(213)		(167)		(84)		(192)		
Equity in loss of unconsolidated entity		(1,849)		(1,841)		(658)		(932)		
Net loss		(12,370)		(13,195)		(6,600)		(9,287)		
Accretion of redeemable convertible preferred stock to redemption										
value		—		—				(518)		
Net loss attributable to common stockholders	\$	(12,370)	\$	(13,195)	\$	(6,600)	\$	(9,805)		
Net loss per share attributable to common stockholders, basic and	_		_		_					
diluted	\$	(1.51)	\$	(1.61)	\$	(0.80)	\$	(1.19)		
Weighted-average number of shares used in per share calculations,	_	<u> </u>	_		_	i				
basic and diluted		8,181,273		8,213,544		8,201,206		8,226,236		
Pro forma net loss per share attributable to common stockholders,	-	<u> </u>	-		-		-			
basic and diluted (unaudited)			\$	(0.13)			\$			
Weighted-average number of shares used in pro forma per share			-				÷			
calculations, basic and diluted (unaudited)				101,753,707						
careatations, subte and difated (anadatica)			_	101,700,707			_			

See accompanying notes to consolidated financial statements.

Arcadia Biosciences, Inc. Consolidated Statements of Redeemable and Convertible Preferred Stock and Stockholders' Deficit (In thousands, except share amounts)

	Redeema Convert Preferred	ible	Convert Preferred		Converti Preferred		Common	Stock	Additional Paid-in	Accumulated	Total Stockholders'
	Shares	Amount	Shares	Amount	Shares	Amount	Shares	Amount	Capital	Deficit	Deficit
Balance—											
January 1, 2012	—	\$ —	—	\$ —	93,540,163	\$ —	8,178,423	\$ —	\$ 75,499	\$ (70,066)	\$ 5,433
Exercise of stock											
options	_	_		_		_	9,313		4		4
Stock-based											
compensation		—					—		1,249	—	1,249
Net loss										(12,370)	(12,370)
Balance—											
December 31,											
2012	_				93,540,163		8,187,736		76,752	(82,436)	(5,684)
Exercise of stock											
options					—		38,500		17	—	17
Stock-based											
compensation						—	_		1,278		1,278
Issuance of											
common stock											
warrants						_	_		287		287
Net loss							_		_	(13,195)	(13,195)
Balance—											
December 31,											
2013		_			93,540,163	_	8,226,236		78,334	(95,631)	(17,297)
Preferred stock					55,510,205		0,220,200		/ 0,00 1	(00,001)	(1,,=0,)
reclassification			93 540 163	48 783	(93,540,163) —	_		(48,783)		(48,783)
Stock-based			55,510,105	10,700	(55,510,105)			(10,700)		(10,700)
compensation											
(unaudited)							_		399		399
Issuance of									555		555
preferred											
stock, net of											
issuance costs											
of \$194											
(unaudited)	9,822,283	22 04E									
Issuance of	9,022,203	52,045							_		
common stock											
warrants (unaudited)		(2,485)							2 5 7 9		2,578
Accretion of	_	(2,405)							2,578		2,576
redeemable											
convertible											
preferred stock											
to redemption											
value		-10							(54.0)		(54.0)
(unaudited)		518							(518)		(518)
Net loss										(0.005)	(0.000
(unaudited)										(9,287)	(9,287)
Balance—June 30,											
2014 (unaudited)	9,822,283	\$30,878	93,540,163	\$48,783		<u> </u>	8,226,236	\$	\$ 32,010	\$ (104,918)	\$ (72,908)

See accompanying notes to consolidated financial statements.

Consolidated Statements of Cash Flows

(In thousands)

		Ended nber 31,	Six M Ended J	
	2012	2013	2013	2014
			(unau	dited)
CASH FLOWS FROM OPERATING ACTIVITIES:			X	,
Net loss	\$ (12,370)) \$ (13,195)	\$ (6,600)	\$ (9,287)
Adjustments to reconcile net loss to net cash used in operating activities:				
Depreciation and amortization	378	391	183	183
Loss (gain) on disposal of equipment	2	(3)	(3)	(3)
Equity in loss of unconsolidated entity	1,849	1,841	658	932
Stock-based compensation	1,249	1,278	733	399
Common stock warrants issued for services	_	_	_	93
Change in fair value of derivative liabilities related to convertible				
promissory notes	_	_	—	(198)
Accretion of debt discount	_	90	_	308
Changes in operating assets and liabilities:				
Accounts receivable	538	7	359	398
Amounts due from related parties			100	100
Unbilled revenue	(376)) 203	165	(360)
Inventory	(336)) (525)	(115)	(828)
Prepaid expenses and other current assets	33	146	88	44
Other noncurrent assets	_	(32)	(6)	17
Accounts payable and other accrued expenses	197	421	289	351
Amounts due to related parties	111	40	33	(151)
Unearned revenue	(863)) (407)	(20)	(421)
Net cash used in operating activities	(9,588)) (9,745)	(4,136)	(8,423)
CASH FLOWS FROM INVESTING ACTIVITIES:	(0,000)	(0,1.10)	(1,200)	(0,100)
Cost method investment	_	(500)	(500)	(950)
Proceeds from sale of property and equipment	1	(500)	(500)	(330)
Purchases of property and equipment	(286)) (100)	(85)	(5)
Net cash used in investing activities	(285)		(585)	(948)
CASH FLOWS FROM FINANCING ACTIVITIES:	(205)) (000)	(303)	(940)
		(45)	_	(20)
Capital lease payments Proceeds from issuance of common stock	4	(45) 17	7	(39)
	4	1/	/	_
Proceeds from issuance of redeemable convertible preferred stock and common stock warrants, net of issuance		_		22.045
Costs	_		_	32,845
Payments on issuance fees on convertible notes	_	(22)	_	_
Proceeds from notes payable and common stock warrants		8,100	_	(505)
Payments on notes payable and convertible promissory notes		(220)	—	(595)
Proceeds from notes payable to related party	8,000	500	_	_
Payments on notes payable to related party		(500)		
Net cash provided by financing activities	8,004	7,830	7	32,211
NET (DECREASE) INCREASE IN CASH AND CASH EQUIVALENTS	(1,869)		(4,714)	22,840
CASH AND CASH EQUIVALENTS—Beginning of period	7,219	5,350	5,350	2,835
CASH AND CASH EQUIVALENTS—End of period	\$ 5,350	\$ 2,835	\$ 636	\$ 25,675
SUPPLEMENTAL DISCLOSURES OF CASH FLOW INFORMATION:				
Cash paid for interest	\$ 150	\$ 514	\$ 209	\$ 414
Cash paid for income taxes	\$ 244	\$ 85	\$	\$ 83
	φ <u>244</u>	4 00	а —	φ 03
NONCASH INVESTING AND FINANCING ACTIVITIES:				
Property and equipment included in accounts payable and accrued expenses.	\$ 12	<u>\$ </u>	<u>\$ </u>	<u>\$ </u>
Laboratory equipment acquired under a capital lease	\$ —	\$ 117	\$ —	\$ —
Accretion of redeemable convertible preferred stock			\$ _	\$ 518
Accretion of redeemable conventible preferred stock	\$	\$	<u>\$ </u>	ψ 310

See accompanying notes to consolidated financial statements.

Notes to Consolidated Financial Statements

1. Organization, Description of Business and Liquidity

Arcadia Biosciences, Inc. (the "Company"), is incorporated in the state of Arizona and maintains its headquarters in Davis, California, with additional facilities in Seattle, Washington; Phoenix, Arizona; and American Falls, Idaho.

The Company was incorporated in 2002 to pursue agriculture-based biotechnology business opportunities that improve the environment and human health. The Company is an independent agricultural biotechnology trait development company with an extensive and diversified portfolio of late-stage crop productivity and product quality traits addressing multiple crops that supply the global food and feed markets. Its traits are focused on high-value enhancements that increase crop yields by enabling plants to more efficiently manage environmental and nutrient stresses, and that enhance the quality and value of agricultural products.

In February 2012, the Company formed Verdeca LLC ("Verdeca", see Note 5), which is jointly owned with Bioceres, Inc. ("Bioceres USA"), a U.S. whollyowned subsidiary of Bioceres, S.A. ("Bioceres"), an Argentine corporation. Bioceres is an agricultural investment and development company owned by approximately 230 of South America's largest soybean growers. Verdeca was formed to develop and deregulate soybean varieties using both partners' agricultural technologies.

The Company has not yet achieved profitability. As of December 31, 2013 and June 30, 2014, the Company had an accumulated deficit of \$95.6 million and \$104.9 million (unaudited), respectively, and expects to incur losses for the next several years. Since its inception, the Company has funded its operations primarily with the net proceeds from private placements of convertible preferred stock and convertible notes, as well as proceeds from the sale of its products and payments under license agreements, contract research agreements and government grants. As a result, the Company will need to generate significant revenue to achieve and maintain profitability. As of December 31, 2013 and June 30, 2014, the Company had cash and cash equivalents of \$2.8 million and \$25.7 million (unaudited), respectively. In the first half of 2014, the Company received net proceeds of \$32.8 million from its Series D redeemable convertible preferred stock offering. The maturity of the Company's note originally due in July 2015 has been extended to April 2016 (see Note 16). Management believes that its existing cash and cash equivalents will be sufficient to fund the Company's cash requirements through at least the next 12 months.

2. Significant Accounting Policies

Basis of Presentation and Principles of Consolidation

The consolidated financial statements include the accounts of the Company and Verdeca LLC. All intercompany balances and transactions have been eliminated in consolidation. The Company prepares its consolidated financial statements in accordance with accounting principles generally accepted in the United States of America ("GAAP") and with the Rules and Regulations of the Securities and Exchange Commission. The Company uses a qualitative approach in assessing the consolidation requirement for variable interest entities ("VIEs"). This approach focuses on determining whether the Company has the power to direct the activities of the VIE that most significantly affect the VIE's economic performance and whether the Company has the obligation to absorb losses, or the right to receive benefits, that could potentially be significant to the VIE. For all periods presented, the Company has determined that it is the primary beneficiary of Verdeca, which is a VIE. The Company evaluates its relationships with the VIEs upon the occurrence of certain significant events that affect the design, structure or other factors pertinent to the primary beneficiary determination.

Notes to Consolidated Financial Statements (Continued)

2. Significant Accounting Policies (Continued)

Unaudited Interim Consolidated Financial Statements

The balance sheet as of June 30, 2014 and the statements of operations and cash flows for the six months ended June 30, 2013 and 2014 are unaudited. The unaudited interim consolidated financial statements have been prepared on the same basis as the annual consolidated financial statements and, in the opinion of management, reflect all adjustments, which include only normal recurring adjustments, necessary to present fairly the Company's financial position as of June 30, 2014 and its results of operations and cash flows for the six months ended June 30, 2013 and 2014. The financial data and the other financial information disclosed in these notes to the consolidated financial statements related to the six-month periods are also unaudited. The results of operations for the six months ended June 30, 2014 are not necessarily indicative of the results to be expected for the year ending December 31, 2014 or for any other future annual or interim period.

Unaudited Pro Forma Stockholders' Equity

The pro forma stockholders' equity as of June 30, 2014 is presented as though all of the Company's outstanding convertible preferred stock had converted into shares of common stock upon the completion of an initial public offering ("IPO") of the Company's common stock.

Use of Estimates

The preparation of consolidated financial statements in conformity with GAAP requires management to make estimates and assumptions in the Company's consolidated financial statements and notes thereto. Significant estimates and assumptions made by management included the determination of the provision for income taxes, costs to complete government grants and research contracts, and the development period of revenue-generating technologies. Management bases its estimates on historical experience and on various other market-specific and relevant assumptions that management believes to be reasonable under the circumstances. Actual results could differ from those estimates.

Cash and Cash Equivalents

The Company considers any liquid investments with a stated maturity of three months or less at purchase to be cash equivalents. Cash and cash equivalents consist of cash on deposit with banks. The Company limits cash investments to financial institutions with high credit standings; therefore, management believes that there is no significant exposure to any credit risk in the Company's cash and cash equivalents. However, as of December 31, 2012 and 2013 and June 30, 2014 (unaudited), a substantial portion of the Company's cash in depository accounts is in excess of the federal deposit insurance limits.

Accounts Receivable

Accounts receivable represents amounts owed to the Company from product sales, licenses and contract research and government grants. The carrying value of the Company's receivables represents estimated net realizable values. The Company generally does not require collateral and estimates any required allowance for doubtful accounts based on historical collection trends, the age of outstanding receivables, and existing economic conditions. If events or changes in circumstances indicate that specific receivable balances may be impaired, further consideration is given to the collectability of those



Notes to Consolidated Financial Statements (Continued)

2. Significant Accounting Policies (Continued)

balances and the allowance is recorded accordingly. Past-due receivable balances are written off when the Company's internal collection efforts have been unsuccessful in collecting the amounts due. The Company had no amounts reserved for doubtful accounts at December 31, 2012 and 2013 and June 30, 2014 (unaudited) as the Company expected full collection of the accounts receivable balances as of each of these dates.

Customer Concentration

Significant customers are those that represent 10% or more of the Company's total revenues or gross accounts receivable balance at each respective balance sheet date.

Customers representing greater than 10% of accounts receivable were as follows (in percentages):

	As of	F	
	December 31,		As of June 30,
	2012	2013	2014
			(unaudited)
Customer A	72%	%	%
Customer B	13	—	
Customer C		*	54
Customer D	—	—	11
Customer E	*	*	10
Customer F		73	_
Customer G		—	24
Customer H	—	13	—

* less than 10%

Customers representing greater than 10% of total revenues were as follows (in percentages):

-	For Year I Decembe 2012		Six Mo Ende June 30, 2013	ed
			(unaud	ited)
Customer A	16%	%	*%	%
Customer F	34	23	14	18
Customer I	*	*	*	14
Customer J	*	11	27	_
Customer K	10	*	*	—
Customer L	11	26	18	41

* less than 10%

Notes to Consolidated Financial Statements (Continued)

2. Significant Accounting Policies (Continued)

Property and Equipment

Property and equipment acquisitions are recorded at cost. Provisions for depreciation are calculated using the straight-line method over the following average estimated useful lives of the assets:

	Years
Laboratory equipment	5
Software and computer equipment	3
Furniture and fixtures	7
Vehicles	5
Leasehold improvements	2-10*

* Leasehold improvements are depreciated over the shorter of the estimated life of the asset or the remaining life of the lease.

Impairment of Long-Lived Assets

The Company evaluates if events and circumstances have occurred that indicate the remaining estimated useful life of long-lived assets and identifiable intangible assets may warrant revision or that the remaining balance of these assets may not be recoverable. In evaluating for recoverability, the Company estimates the future undiscounted cash flows expected to result from the use of the assets and their eventual disposition. In the event that the balance of any asset exceeds the future undiscounted cash flow estimate, impairment is recognized based on the excess of the carrying amounts of the asset above its estimated fair value. As of December 31, 2012 and 2013 and June 30, 2014 (unaudited), there was no impairment of the Company's long-lived assets.

Stock-Based Compensation

The Company measures its stock-based compensation awards made to employees and directors based on the estimated fair values of the awards and recognizes the compensation expense over the requisite service period. The Company has selected the Black-Scholes option-pricing model to estimate the fair value of its stock-based awards and compensation expense is recognized using the straight-line method. Stock-based compensation expense is based on the value of the portion of stock-based compensation awards that is ultimately expected to vest. As such, the Company's stock-based compensation expense is reduced for the estimated forfeitures at the date of grant and revised, if necessary, in subsequent periods if actual forfeitures differ from those estimates.

The Company accounts for compensation expense related to stock options granted to non-employees based on the fair values estimated using the Black-Scholes model. Stock options granted to non-employees are remeasured at each reporting date until the award is vested.

Income Taxes

The Company uses the asset and liability method of accounting for income taxes. Under this method, deferred tax assets and liabilities are determined based on the differences between the financial reporting and the tax bases of assets and liabilities and are measured using the enacted tax rates and laws that will be in effect when the differences are expected to reverse. A valuation allowance

Notes to Consolidated Financial Statements (Continued)

2. Significant Accounting Policies (Continued)

is provided when it is more likely than not that some portion or all of a deferred tax asset will not be realized.

Net Loss per Share

Basic net loss per share, which excludes dilution, is computed by dividing the net loss attributable to common stockholders by the weighted-average number of shares of common stock outstanding during the period. Diluted net loss per share reflects the potential dilution that could occur if securities or other contracts to issue common stock, such as stock options, convertible promissory notes, convertible preferred stock, redeemable convertible preferred stock and warrants, result in the issuance of common stock which share in the losses of the Company. Certain potential shares of common stock have been excluded from the computation of diluted net loss per share as their effect would be anti-dilutive. Such potentially dilutive shares are excluded when the effect would be to reduce the loss per share. The Company's convertible preferred stock are considered to be participating securities as they are entitled to participate in undistributed earnings with shares of common stock. Due to net losses, there is no impact on earnings per share calculation in applying the two-class method since the participating securities have no legal requirement to share in any losses.

Unaudited Pro Forma Net Loss per Share

Pro forma basic and diluted net loss per share attributable to common stockholders has been computed to give effect to the conversion of all outstanding shares of the redeemable convertible preferred stock and the convertible preferred stock upon the closing of an IPO.

Revenue Recognition

Revenue is generated through product sales, license agreements, contract research agreements, and government grants. The Company recognizes revenue when the following criteria have been met: persuasive evidence of an arrangement with the customer exists; price and terms of the arrangement are fixed or determinable; delivery of the product has occurred or the service has been performed in accordance with the terms of the arrangement; and collectability is reasonably assured.

For revenue agreements with multiple-element arrangements, such as license and contract agreements, the Company analyzes the arrangements to determine whether the deliverables can be separated or whether they must be accounted for as a single unit of accounting. This determination is generally based on whether any deliverable has stand-alone value to the customer. This analysis also establishes a selling price hierarchy for determining how to allocate arrangement consideration to identified units of accounting. When deliverables are separable, consideration received is allocated to the separate units of accounting based on the relative selling price method and the appropriate revenue recognition principles are applied to each unit. The selling price used for each unit of accounting is based on estimated selling price as neither vendor-specific nor third-party evidence is available. When the Company determines that an arrangement should be accounted for as a single unit of accounting, it must determine the period over which the performance obligations will be performed and revenue will be recognized over the performance period.



Notes to Consolidated Financial Statements (Continued)

2. Significant Accounting Policies (Continued)

Product Revenues

Product revenues consist of sales of gamma linolenic acid ("GLA") safflower oil (i.e., SONOVA® brand GLA safflower oil). Product revenues are recognized once passage of title has occurred, contractually specified acceptance criteria have been met, and all other revenue recognition criteria have been met. Shipping and handling costs charged to customers are recorded as revenues and included in cost of product revenues at the time the sale is recognized.

License Revenues

The Company's license agreements generally includes up-front, nonrefundable license fees, annual license fees, and subsequent milestone payments. Upon commercialization of a product utilizing a licensed technology, the Company receives certain value-sharing payments associated with the incremental revenue attributable to the licensed technology.

The Company has determined that, at the inception of each license agreement, there is only one deliverable for the license for, access to, and assistance with the development of the specified intellectual property. The up-front nonrefundable license fees are recognized as revenue proportionally over the development period, which approximates the expected efforts by the Company. The development period is estimated based upon factors such as traits, nature of crops and geographies, which are used to establish the initial deferral period. The Company continually reviews such estimates based on progress toward product commercialization. If the deferral period estimate changes, the amount of revenue recognized during the period is adjusted to reflect the updated deferred balances as of the current period-end. The annual license fees are payable at the end of the annual period and such fees are not required to be paid if the agreement is cancelled prior to the due date. Therefore, the annual license fees are only recognized when they become due.

The Company's license agreements generally include contingent milestone payments in the development life cycle of the related technology, such as achievement of specific technological targets, successful results from field trials, filing for approval with regulatory agencies, approvals granted by regulatory agencies and commercial launch of a product utilizing the licensed technology. The Company evaluates whether each milestone is substantive and at risk at the time the agreement is executed. This evaluation includes an assessment of whether (a) the consideration is commensurate with either (i) the entity's performance to achieve the milestone or (ii) the enhancement of the value of the delivered item(s) as a result of a specific outcome resulting from the entity's performance to achieve the milestone; (b) the consideration relates solely to past performance; and (c) the consideration is reasonable relative to all of the deliverables and payment terms within the arrangement. The Company generally considers non-refundable milestones that the Company expects to be achieved as a result of the Company's efforts during the period of the Company's performance obligations under the license agreement to be substantive and recognizes them as revenue upon the achievement of the milestone, assuming all other revenue recognition criteria are met.

Once a product containing one or more of the Company's traits is commercialized, the Company is entitled to receive a portion of the incremental revenue that the trait generates for its commercial partner. These value-sharing payments will be recorded on the accrual basis when results are reliably measurable, collectability is reasonably assured, and all other revenue recognition criteria are met.



Notes to Consolidated Financial Statements (Continued)

2. Significant Accounting Policies (Continued)

Contract Research Revenues

Contract research revenues consist of amounts earned from performing contracted research activities for third parties. Activities performed are related to breeding programs or the genetic engineering of plants and are subject to an executed agreement. Generally, fees for research and development activities are recognized as the services are performed over the performance period, as specified in the respective agreements, assuming all other revenue recognition criteria are met.

Similar to the license agreements, under the contract research agreements, once a product containing one or more of the Company's traits is commercialized, the Company is entitled to receive a portion of the incremental revenue that the trait generates for its commercial partner. These value-sharing payments will be recorded on the accrual basis when results are reliably measurable, collectability is reasonably assured, and all other revenue recognition criteria are met.

Government Grant Revenues

The Company generates revenue from grant payments received from government entities for research and development activities over a contractually defined period. Revenues from government grants are recognized in the period during which the related costs are incurred, provided that the conditions under which the government grants were provided have been met.

Revenues from government entities accounted for approximately 34% and 44% of the Company's total revenue recognized for the years ended December 31, 2012 and 2013, respectively, and 39% (unaudited) and 62% (unaudited) for the six months ended June 30, 2013 and 2014, respectively.

Unearned Revenue

The Company defers revenue to the extent that cash received in conjunction with a license agreement, contract or grant exceeds the revenue recognized in accordance with Company policies.

Research and Development Expenses

Research and development expenses consist of costs incurred in the discovery, development, and testing of the Company's product candidates. These expenses consist primarily of employee salaries and benefits, stock-based compensation, fees paid to subcontracted research providers, fees associated with in-licensing technology, royalty agreements, land leased for field trials, chemicals and supplies and other external expenses. These costs are expensed as incurred. Additionally, as disclosed in Note 8, the Company is required from time to time to make certain milestone payments in connection with the development of technologies. These milestone payments are expensed at the time the milestone is achieved and deemed payable.

SONOVA® GLA Safflower Oil Inventory

Proprietary safflower plants are grown, producing seed with a high-GLA content. This seed is used for subsequent plantings or processed, and sold as GLA oil. Amounts inventoried consist primarily of fees paid to contracted cooperators to grow the crops and costs to process and store harvested seed. Inventory costs are tracked on a lot-identified basis, valued at the lower of cost or market, and are included as cost of product revenues when sold. Management compares the cost of inventories with market value and writes down inventories to market value, if lower. No such write-downs were made

Notes to Consolidated Financial Statements (Continued)

2. Significant Accounting Policies (Continued)

during the years ended December 31, 2012 and 2013 or the six months ended June 30, 2014 (unaudited). The inventories—current line item in the balance sheet consists of the cost of oil inventory forecasted to be sold in the next 12 months, as of the balance sheet date. The inventories—noncurrent line item consists of oil and seed inventory expected to be used in production or sold beyond the next 12 months, as of the balance sheet date.

Raw materials inventory consists primarily of seed production costs incurred by our contracted cooperators. Finished goods inventory consists of GLA oil that is available for sale. Inventories consist of the following (in thousands):

	As of					
		December 31,				s of June 30,
	2012 2013			2013		2014 (unaudited)
Raw Materials	\$	228	\$	1,179	\$	491
Finished Goods		2,232		1,807		3,322
Total	\$	2,460	\$	2,986	\$	3,813

Investment in Unconsolidated Entity

The equity method is used to account for the Company's investment in Limagrain Cereal Seeds LLC ("LCS"), an unconsolidated entity over which the Company exercises significant influence, but does not have a controlling interest. Under the equity method, the Company's share of the unconsolidated entity's loss is included in equity method loss in the statements of operations. See Note 4 for further discussion. No distributions were received in the years ended December 31, 2012 and 2013 or the six months ended June 30, 2014 (unaudited).

The Company regularly reviews each of its investments for impairment by determining if the investment has sustained an other-than-temporary decline in its value, in which case the investment is written down to its fair value by a charge to earnings. Factors that are considered by the Company in determining whether an other-than-temporary decline in value has occurred include (i) the market value of the investment in relation to its cost basis, (ii) the financial condition of the investment, and (iii) the Company's intent and ability to retain the investment for a sufficient period of time to allow for recovery of the market value of the investment. As of December 31, 2012 and 2013 and June 30, 2014 (unaudited), there was no impairment of the Company's equity method investment.

Cost Method Investment

Investments in equity securities of companies in which the Company holds less than 20% voting interest and on which the Company does not have the ability to exercise significant influence are accounted for under the cost method.

Contingent Liability Related to the Anawah Acquisition

On June 15, 2005, the Company completed its agreement and plan of merger and reorganization with Anawah, Inc. ("Anawah" or "Sellers"), to purchase the Sellers' food and agricultural research company through a stock purchase. Pursuant to the merger with Anawah, and in accordance with the FASB Statement No. 141, *Business Combinations*, which was applicable at the time of the acquisition,



Notes to Consolidated Financial Statements (Continued)

2. Significant Accounting Policies (Continued)

the Company incurred a contingent liability not to exceed \$5.0 million. This liability represents amounts to be paid to Anawah's previous stockholders for cash collected on revenue recognized by the Company upon commercial sale of certain specific products developed using technology acquired in the purchase. As of December 31, 2010, the Company ceased activities relating to three of the six Anawah product programs and, as a result, reduced the contingent liability to \$3.0 million. The Company believes the contingent liability is appropriate as it continues to pursue three development programs using this technology.

Fair Value of Financial Instruments

Fair value accounting is applied for all financial assets and liabilities and non-financial assets and liabilities that are recognized or disclosed at fair value in the consolidated financial statements on a recurring basis (at least annually). Assets and liabilities recorded at fair value in the consolidated financial statements are categorized based upon the level of judgment associated with the inputs used to measure their fair value. Hierarchical levels, which are directly related to the amount of subjectivity, associated with the inputs to the valuation of these assets or liabilities are as follows:

- Level 1 inputs are quoted prices (unadjusted) in active markets for identical assets or liabilities that the Company can access at the measurement date.
- Level 2 inputs are observable inputs other than quoted prices in active markets for identical assets and liabilities, quoted prices for identical or similar assets or liabilities in inactive markets, or other inputs that are observable or can be corroborated by observable market data for substantially the full term of the assets or liabilities.
- Level 3 inputs are unobservable inputs for the asset or liability.

The carrying values of the Company's financial instruments, including cash equivalents, accounts receivable, and accounts payable, approximated their fair values due to the short period of time to maturity or repayment.

The carrying values of the Company's promissory notes, convertible promissory notes, and notes payable approximate their fair values for the years ended December 31, 2012 and 2013 and the six months ended June 30, 2013 and 2014 (unaudited) as the market rates currently available to the Company and other assumptions have not changed significantly.

Notes to Consolidated Financial Statements (Continued)

2. Significant Accounting Policies (Continued)

The Company's Level 3 liabilities measured and recorded on a recurring basis consist of two derivative liabilities related to the convertible promissory note (see Note 7). The following table sets forth a summary of the changes in the fair value of these derivative liabilities (in thousands):

	lement otion	Additional Financing Option			otal
Balance at December 31, 2012	\$ 	\$	—	\$	—
Fair value of derivative liabilities	392		800		1,192
Balance at December 31, 2013	392		800		1,192
Change in fair value of derivative liabilities recorded in other income, net (unaudited)	118		(316)		(198)
Balance at June 30, 2014 (unaudited)	\$ 510	\$	484	\$	994

Recent Accounting Pronouncements

In April 2014, the Financial Accounting Standards Board, or FASB, issued Accounting Standards Update (ASU) ASU 2014-08, *Presentation of Financial Statements (Topic 205) and Property, Plant, and Equipment (Topic 36)*, which amends the definition of a discontinued operation in ASC 205-20 and requires entities to provide additional disclosures about disposal transactions that do not meet the discontinued-operations criteria. The revised guidance will change how entities identify and disclose information about disposal transactions under U.S. GAAP. The ASU applies to all entities and is effective for annual periods beginning after December 15, 2014 and interim periods thereafter, with early adoption permitted. The Company does not anticipate that the adoption of this ASU will materially change the presentation of its consolidated financial statements.

In May 2014, the FASB issued ASU 2014-09, *Revenue from Contracts with Customers*, which requires an entity to recognize the amount of revenue to which it expects to be entitled for the transfer of promised goods or services to customers. The ASU will replace most existing revenue recognition guidance in U.S. GAAP when it becomes effective. The new standard will be effective for the Company on January 1, 2017, which is the effective date for public companies. Non-public entities have an additional one year to adopt this standard. Early application is not permitted. The standard permits the use of either the retrospective or cumulative effect transition method. The Company is evaluating the effect that ASU 2014-09 will have on its consolidated financial statements and related disclosures. The Company has not yet selected a transition method nor has it determined the effect of the standard on its ongoing financial reporting.

In August 2014, the FASB issued ASU 2014-15, *Disclosure of Uncertainties about an Entity's Ability to Continue as a Going Concern*, which provides guidance on determining when and how to disclose going-concern uncertainties in the consolidated financial statements. The new standard requires management to perform interim and annual assessments of an entity's ability to continue as a going concern within one year of the date the consolidated financial statements are issued. An entity must provide certain disclosures if "conditions or events raise substantial doubt about the entity's ability to continue as a going concern." The ASU applies to all entities and is effective for annual periods ending after December 15, 2016, and interim periods thereafter, with early adoption permitted. The Company does not anticipate a material change to its consolidated financial statements upon the adoption of this

Notes to Consolidated Financial Statements (Continued)

2. Significant Accounting Policies (Continued)

ASU. However, it will be required to evaluate and determine if further disclosure is necessary at each balance sheet date.

3. Property and Equipment, Net

Property and equipment, net, consisted of the following (in thousands):

	 As of Dec 2012	emb	er 31, 2013	 of June 30, 2014 maudited)
Laboratory equipment	\$ 2,482	\$	2,608	\$ 2,584
Software and computer equipment	414		415	442
Furniture and fixtures	148		151	151
Vehicles	188		188	188
Leasehold improvements	1,880		1,882	1,882
Assets under construction	70		27	6
Property and equipment, gross	 5,182		5,271	5,253
Less accumulated depreciation and amortization	(4,057)		(4,330)	(4,494)
Property and equipment, net	\$ 1,125	\$	941	\$ 759

The Company acquired laboratory equipment during 2013 under a capital lease. This equipment has a gross value of \$117,000 and accumulated depreciation expense of \$39,000 and \$78,000 (unaudited) as of December 31, 2013 and June 30, 2014, respectively. This equipment is included in property and equipment and related depreciation is included in depreciation expense.

Depreciation and amortization expense is \$378,000 and \$391,000 for the years ended December 31, 2012 and 2013, respectively and \$183,000 (unaudited) and \$183,000 (unaudited) for the six months ended June 30, 2013 and 2014, respectively.

4. Investment in Unconsolidated Entity

Limagrain Cereal Seeds LLC

The Company owns a 35% ownership position in LCS. The remaining 65% of LCS is owned by Vilmorin & Cie ("Limagrain"), a major global producer and marketer of field crop and vegetable seeds, through its wholly owned subsidiary, Vilmorin USA ("VUSA"). LCS improves and develops new wheat and barley varieties utilizing genetic and breeding resources, as well as advanced technologies from Limagrain and the Company. Funding for LCS comes from an initial pro rata equity investment from each partner and with subsequent financing in the form of \$13.0 million in debt from VUSA, which has a maturity date of January 15, 2015. While it is the Company's expectation that VUSA will provide LCS with additional debt financing as needed, should additional capital in the form of equity be necessary to support the operations of LCS, the Company has the option to fund its pro rata share of such cash or elect to have its ownership percentage diluted.

Notes to Consolidated Financial Statements (Continued)

4. Investment in Unconsolidated Entity (Continued)

Summarized condensed financial information related to the unconsolidated entity, accounted for using the equity method is as follows (in thousands):

	 As of and f en Decem	ded	0	-	As of and for the ix months ended
	 2012	2 2013			June 30, 2014 (unaudited)
Assets:					. ,
Current assets	\$ 798	\$	750	\$	1,020
Non-current assets	10,764		10,685		10,623
Total assets	11,562		11,435		11,643
Liabilities and equity:					
Current liabilities	3,903		9,035		12,263
Equity of Arcadia Biosciences, Inc.(1)	2,772		932		(126)
Equity of VUSA	4,887		1,468		(494)
Total liabilities and equity	\$ 11,562	\$	11,435	\$	11,643
Revenue	\$ 1,505	\$	2,576	\$	1,062
Gross profit	930		1,380		447
Loss from continuing operations	(5,039)		(5,201)		(2,949)
Net loss	(5,282)		(5,259)		(3,021)
Arcadia Biosciences, Inc.'s share of pretax loss(2)	(1,849)		(1,841)		(932)

As of December 31, 2012 and 2013, the Company's investment exceeded its proportionate share of the net assets of the unconsolidated entity by \$91,000. This difference is not amortized. As of June 30, 2014 the investment balance has been reduced to \$0.

(2) The Company's share of the pretax loss is recorded as an equity method loss in the statements of operations.

5. Variable Interest Entity

In February 2012, the Company formed Verdeca LLC, which is jointly owned with Bioceres, Inc. ("Bioceres"), a U.S. wholly owned subsidiary of Bioceres, S.A., an Argentine corporation. Bioceres, S.A. is an agricultural investment and development company owned by approximately 230 of South America's largest soybean growers. Verdeca was formed to develop and deregulate soybean varieties using both partners' agricultural technologies.

Both the Company and Bioceres incur expenses in support of specific activities agreed, as defined by joint work plans, which apply fair market value to each partner's activities. Unequal contributions of services are equalized by the partners through cash payments. Verdeca is not the primary obligor for these activities performed by the Company or Bioceres. An agreement executed in conjunction with the formation of Verdeca specifies that if Bioceres determines it requires cash to fund its contributed services (subject to certain annual limits), Bioceres, S.A. may elect to sell shares of its common stock to the Company for an amount not exceeding \$5.0 million in the aggregate over a four-year period. The Company determined that its commitment to purchase common stock in Bioceres, S.A. as a means to provide capital to Verdeca resulted in a de facto agency relationship between the Company and

Notes to Consolidated Financial Statements (Continued)

5. Variable Interest Entity (Continued)

Bioceres. The Company considers qualitative factors in assessing the primary beneficiary which include understanding the purpose and design of the VIE, associated risks that the VIE creates, activities that could be directed by the Company, and the expected relative impact of those activities on the economic performance of the VIE. Based on an evaluation of these factors, the Company concluded that it is the primary beneficiary of Verdeca.

As a result of the agreement to fund future contributions by Bioceres, the Company purchased common stock of Bioceres, S.A. in the amount of \$500,000 in January 2013, which is included in the cost method investment on the balance sheet as of December 31, 2013. Additional common stock purchases were made in the amount of \$700,000 in January 2014 and \$250,000 in April 2014. The Company's remaining maximum commitment to purchase stock in Bioceres, S.A. amounts to \$2.0 million for 2014 and \$1.2 million for 2015. In August 2014, the Company and Bioceres, S.A. entered into a letter of intent to reduce the annual commitment for 2014 to \$500,000 from the original \$2.0 million and to eliminate the 2015 commitment amount of \$1.2 million. In consideration for these amendments, the Company will surrender 1,832 shares of Bioceres held by the Company (see Note 16). In addition, the Company has a right to require Bioceres, S.A. to repurchase any shares of common stock then owned by the Company upon the occurrence of certain events specified in the agreement, and similarly, Bioceres, S.A. has the right to require the Company to sell back any shares of common stock owned by the Company under certain circumstances. Management has evaluated the carrying value of its investment in Bioceres and has determined there has been no impairment.

Under the terms of the joint development agreement, the Company has incurred direct expenses and allocated overhead in the amount of \$1.0 million and \$1.2 million for the year ended December 31, 2012 and 2013, respectively, and \$616,000 (unaudited) and \$517,000 (unaudited) for the six months ended June 30, 2013 and 2014, respectively.

6. Accounts Payable and Accrued Expenses

Accounts payable and accrued expenses consisted of the following (in thousands):

	As of December 31,			As of June 30,		
	2	2012		2013		2014 audited)
Accounts payable—trade	\$	137	\$	220	\$	558
Payroll and benefits		945		1,098		986
Research and development		234		623		288
Royalty fees		330		175		141
Accrued inventory costs				—		328
Accrued interest on notes payable				19		11
Consulting		142		48		7
Rent and utilities		100		82		69
Legal		43		13		6
Capital lease obligation		—		72		33
Other		104		163		332
Total accounts payable and accrued expenses	\$	2,035	\$	2,513	\$	2,759

Notes to Consolidated Financial Statements (Continued)

7. Debt

Long-term Debt

Long-term debt consisted of the following (in thousands):

	As of De	cember 31,	As of June 30,
	2012	2013	2014
			(unaudited)
Note payable to related party	\$ 8,000	\$ 8,000	\$ 8,000
Promissory note	—	1,806	1,503
Promissory note	—	1,073	911
Total	8,000	10,879	10,414
Less current portion	—	(955)	(1,004)
Long-term portion	\$ 8,000	\$ 9,924	\$ 9,410

In July 2012, a 36-month \$8.0 million term note was executed with Moral Compass Corporation ("MCC"), the Company's largest stockholder (see Note 15), and is subordinate to the promissory notes and convertible promissory notes. The interest rate on the loan is prime plus 2%, with interest paid monthly in arrears. The principal is due in full at maturity in July 2015. This note was amended in November 2014 (see Note 16). The balance of the note, inclusive of accrued interest, was approximately \$8.0 million as of December 31, 2012 and 2013 and June 30, 2014. Accrued interest of \$36,000 is recorded in amounts due to related parties on the balance sheet as of December 31, 2012 and 2013 and June 30, 2014.

Promissory notes were executed with an unrelated party in August 2013 and November 2013 in the amounts of \$2.0 million and \$1.1 million, respectively. The interest rate on the notes is 10% with principal and interest due in 36 equal monthly installments over the course of the three-year terms. Monthly principal and interest on the \$2.0 million note is \$65,000 and the three-year term ends in August 2016. Monthly principal and interest on the \$1.1 million note is \$35,000 and the three-year term ends in November 2016. The balance of the promissory notes, inclusive of accrued interest, was \$2.9 million and \$2.4 million (unaudited) as of December 31, 2013 and June 30, 2014, respectively.

In addition, in July 2013, we entered into a short-term loan agreement for \$500,000 with MCC. The interest rate on the loan is 7.5%. The principal and related interest were paid in full in December 2013. Interest expense related to this loan was \$19,000 in the year ended December 31, 2013.

Convertible Promissory Notes

A note and warrant purchase agreement was executed in September 2013, with Mahyco International Pte Ltd., ("Mahyco"), a licensee of the Company's technologies. The Company issued two notes under this agreement in the amounts of \$500,000 in September 2013 and \$4.5 million in December 2013, both of which are subordinate to the promissory notes. The interest on the notes is prime plus 2%, compounded monthly over the course of the five-year term ending September and December 2018, respectively, and is payable on the maturity date. At any time during the term, the lender may convert all or part of the outstanding balance of the note (including principal and accrued but unpaid interest) into common stock of the Company at \$4.13 per share.

At its option, Mahyco may offset future fee payments to the Company against the outstanding balance of the note (including principal and accrued but unpaid interest). Mahyco has the right to

Notes to Consolidated Financial Statements (Continued)

7. Debt (Continued)

demand immediate settlement of a portion of the outstanding balance of the convertible promissory note, the amount of which shall be mutually agreed by the Company and the lender prior to such settlement. The Company recorded a derivative liability of \$0.4 million for the initial fair value of the settlement obligation. The derivative liability was valued using the binomial lattice option-pricing method with the following assumptions: a term of 5 years, a risk-free rate of 1.50%, and volatility of 108%. The increase in the fair value of the derivative liability of \$118,000 (unaudited) was recorded to other income, net in the six months ended June 30, 2014. The lender has the right, at its option, to place another \$5.0 million of convertible debt with the Company during the five-year term. The Company recorded a derivative liability of \$0.8 million for the initial fair value of the Company's obligation to issue the additional \$5.0 million of convertible promissory notes. The derivative liability was valued using the Monte Carlo simulation method with the following assumptions: 80% probability of the additional financing, a term of 5 years, a risk-free rate of 1.5%, and volatility of 108%. The decrease in the fair value of the derivative liability of \$316,000 (unaudited) was recorded to other income, net in the six months ended June 30, 2014.

The Company also issued to the lender a warrant to purchase 302,665 shares of common stock at an exercise price of \$4.13. The warrant was issued in December 2013, vested immediately and remains exercisable throughout the five-year term. The fair value of the common stock warrant on the date of issuance was estimated using an option-pricing valuation model. The Company allocated the gross proceeds to the derivative liabilities based on their initial fair values and the remainder of the proceeds to the convertible promissory note and warrants on a relative fair value basis. The amount of \$285,000 allocated to the common stock warrant was recorded as a debt discount to be amortized as interest expense over the estimated term of the loan agreement using the effective interest rate method. The Company recognized interest expense related to the convertible promissory note of \$91,000 for the year ended December 31, 2013 and \$438,000 (unaudited) for the six months ended June 30, 2014.

Minimum principal payments on the Company's outstanding debt, consisting of the term note, promissory notes and the convertible promissory notes, as of December 31, 2013 are as follows (in thousands):

	As of December 31, 2013
2014	\$ 955
2015	9,055
2016	870
2017	_
2018	5,000
Total	\$ 15,880

8. Commitments and Contingencies

Leases

The Company leases office and laboratory space, greenhouse space, grain storage bins, warehouse space, and equipment under operating lease agreements having initial lease terms ranging from three to five years, including certain renewal options available to the Company at market rates. The Company

Notes to Consolidated Financial Statements (Continued)

8. Commitments and Contingencies (Continued)

also leases land for field trials on a short-term basis. Future minimum payments under non-cancelable operating leases in effect as of December 31, 2013, are presented below (in thousands):

Years Ending December 31,	Ar	nounts
2014	\$	859
2015		392
2016		135
2017		94
Total future minimum payments under non-cancelable operating leases	\$	1,480

The Company acquired laboratory equipment under a capital lease during 2013. The remaining payments under the capital lease total \$74,000, of which \$2,000 is interest and \$72,000 is principal, as of December 31, 2013 and are due in 2014.

Rent expense under all operating leases totaled \$1.2 million and \$1.3 million for the years ended December 31, 2012 and 2013, respectively, and \$573,000 (unaudited) and \$489,000 (unaudited) for the six months ended June 30, 2013 and 2014, respectively.

Legal Matters

From time to time, in the ordinary course of business, the Company may become involved in certain legal proceedings. As of December 31, 2012 and 2013 and June 30, 2014, the Company was not involved in any legal proceedings.

Contracts

The Company has entered into contract research agreements with unrelated parties that require the Company to pay certain funding commitments. The initial terms of these agreements range from one to three years in duration and in certain cases are cancelable.

The Company licenses certain technologies via executed agreements ("In-Licensing Agreements") that are used to develop and advance the Company's own technologies. The Company has entered into various In-Licensing Agreements with related and unrelated parties that require the Company to pay certain license fees, royalties, and/or milestone fees. In addition, certain royalty payments ranging from 2% to 15% of net revenue amounts as defined in the In-Licensing Agreements will be due.

The minimum payment for non-cancelable annual license fees is \$25,000 due during the year ended December 31, 2013. Royalties on licensed revenue accrued as of December 31, 2012 and 2013 and June 30, 2014, were \$451,000, \$336,000 and \$152,000 (unaudited), respectively. Royalties are included within research and development on the consolidated statements of operations.

Notes to Consolidated Financial Statements (Continued)

8. Commitments and Contingencies (Continued)

Milestone payments are contingent upon the successful development or implementation of various technologies. Payments for milestones yet to be achieved total \$2.1 million (unaudited) as of June 30, 2014. The timing of the payments is not determinable at this time pending research and development currently in progress; however, no significant payments were made during the years ended December 31, 2012 and 2013 or the six months ended June 30, 2014 (unaudited).

The Company could be adversely affected by certain actions by the government as it relates to government contract revenue received in prior years. Government agencies, such as the Defense Contract Audit Agency routinely audit and investigate government contractors. These agencies review a contractor's performance under its agreements; cost structure; and compliance with applicable laws, regulations, and standards. The agencies also reviews the adequacy of, and a contractor's compliance with, its internal control systems and policies, including the contractor's purchasing, property, estimating, compensation, and management information systems. While the Company's management anticipates no adverse result from an audit, should any costs be found to be improperly allocated to a government agreement, such costs will not be reimbursed, or if already reimbursed, may need to be refunded. If an audit uncovers improper or illegal activities, civil and criminal penalties and administrative sanctions, including termination of contracts, forfeiture of profits, suspension of payments or fines, and suspension or prohibition from doing business with the government could occur. In addition, serious reputational harm or significant adverse financial effects could occur if allegations of impropriety were made against the Company. There are no current audits relating to government grant revenues in process.

9. Common Stock and Redeemable and Convertible Preferred Stock

Common Stock

As of December 31, 2013, the Company had reserved the following shares of common stock, on an as-converted basis, for future issuance as follows:

Series A convertible preferred stock	67,063,127
Series B convertible preferred stock	16,890,690
Series C convertible preferred stock	9,586,346
Stock option plan:	
Options outstanding	14,731,270
Options available for future grants	2,418,046
Total	110,689,479

Notes to Consolidated Financial Statements (Continued)

9. Common Stock and Redeemable and Convertible Preferred Stock (Continued)

Redeemable and Convertible Preferred Stock

Convertible preferred stock as of December 31, 2012 and 2013 consisted of the following:

	Shares Authorized	Shares Issued and Outstanding (In thousands, exc	 t Carrying Value hare data)	Li	ggregate quidation reference
Series A	68,000,000	67,063,127	\$ 23,324	\$	67,063
Series B	17,000,000	16,890,690	15,202		16,891
Series C	9,586,346	9,586,346	10,257		9,586
Total convertible preferred stock	94,586,346	93,540,163	\$ 48,783	\$	93,540

Redeemable and convertible preferred stock as of June 30, 2014 (unaudited) consisted of the following:

	Shares Authorized	Shares Issued and <u>Outstanding</u> (In thousands, exce	Net Car Valı 2pt share d	ie	Li	Aggregate iquidation Preference
Series A	68,000,000	67,063,127	\$ 2	3,324	\$	67,063
Series B	17,000,000	16,890,690	1	5,202		16,891
Series C	9,586,346	9,586,346	1	0,257		9,586
Series D	10,553,770	9,822,283	3	0,878		34,005
Total redeemable and convertible preferred stock	105,140,116	103,362,446	\$ 7	9,661	\$	127,545

On March 28, 2014, the Company entered into an agreement with certain investors to issue 9,822,283 shares of its Series D redeemable convertible preferred stock at an original issue price of \$3.36 per share, and closings that were scheduled to be completed within 90 days from the initial close. The holders of the Series D redeemable convertible preferred stock also received warrants for the purchase of an aggregate of 4,911,145 shares of common stock, with an exercise price of \$4.54 per share, and exercisable at any time within five years from the date of issuance. The warrants issued to Series D redeemable convertible preferred stock are freestanding instruments that has been classified within equity. The proceeds from the issuance of the Series D redeemable convertible preferred stock and common stock warrants have been allocated using the relative fair values: \$30.6 million to the Series D redeemable convertible preferred stock and \$2.5 million to the common stock warrants. The resulting discount from the issuance of the common stock warrants have been adjusted against the Series D redeemable convertible preferred stock with a corresponding increase in additional paid-in capital. The Company incurred direct and incremental issuance costs of approximately \$0.2 million related to the Series D redeemable convertible preferred stock and Series D redeemable convertible preferred stock. The Company recorded the proceeds from Series A, Series B and Series C convertible preferred stock and Series D redeemable convertible preferred stock and Series D redeema

The Company also incurred transaction costs for an advisor of approximately \$2.1 million, which includes a warrant for the purchase of 133,781 shares of common stock issued to the advisor with a fair value of approximately \$0.1 million. This common stock warrant has an exercise price of \$3.36 per

Notes to Consolidated Financial Statements (Continued)

9. Common Stock and Redeemable and Convertible Preferred Stock (Continued)

share, is exercisable anytime within five years from the date of issuance and is recorded within the Company's equity. As these transaction costs are not considered direct issuance costs, the \$2.1 million is included in selling, general and administrative expenses for the six months ended June 30, 2014.

In connection with the issuance of the Series D redeemable convertible preferred stock and the resulting amendment to the Articles of Incorporation, the Company reclassified the Series A, Series B and Series C convertible preferred stock outside of stockholders' deficit because, in the event of certain deemed liquidation events that are not solely within its control, the shares would become redeemable at the option of the holders. The Company did not adjust the carrying values of the Series A, Series B, Series C convertible preferred stock to the liquidation values of such shares, since a liquidation event was not probable at any of the balance sheet dates. Subsequent adjustments to increase or decrease the carrying values to the ultimate liquidation values will be made only if and when it becomes probable that such a liquidation event will occur.

As the Series D convertible preferred stock is redeemable at the request of the holder on or after the eight-year anniversary from the original issuance date, the Company classified the Series D redeemable convertible preferred stock outside of stockholders' deficit because of the date certain redemption that is not within the control of the Company. The Company accretes the carrying value of the Series D redeemable convertible preferred stock to the mandatory redemption amount on the eighth anniversary using the interest method through periodic charges to additional paid-in capital, which amounted to \$518,000 for the six months ended June 30, 2014. The redemption amount of outstanding Series A, Series B and Series C convertible stock is equal to its liquidation value, or \$1.00 per share, and for Series D redeemable convertible stock has a liquidation value of \$3.36 per share plus accrued and unpaid dividends.

Significant provisions of the redeemable and convertible preferred stock are as follows:

Liquidation Preferences—In the event of liquidation, dissolution, or winding-up (Liquidation Event), a merger, sale or a change in control (Deemed Liquidation Event), or an IPO of the Company (other than a Qualified IPO, as such term is defined below), each holder of Series D redeemable convertible preferred stock will be entitled to receive an initial liquidation amount of \$3.36 per share plus accrued and unpaid dividends, which accrue and compound annually until paid ("Accrued Dividends"), before any payment shall be made, or any assets distributed, with respect to any Series A, Series B, or Series C convertible preferred stock or any common stock. Next, each holder of Series D redeemable convertible preferred stock will be entitled to receive, out of the assets of the Company, a liquidation amount of \$3.36 per share and each holder of Series A, Series B, and Series C convertible preferred stock will be entitled to receive, out of the assets of the Company, a liquidation amount of \$1.00 per share and, except that in the case of an IPO other than a Qualified IPO, only the holders of Series D redeemable convertible preferred stock will receive a liquidation amount. Finally, holders of common stock will receive a ratable potion of any assets remaining following the liquidation payments to holders of preferred stock described above.

If, under the initial liquidation allocation described above, there is a shortfall in the amount to be paid to the holders of the Series D redeemable convertible preferred stock, then all assets of the Company will be distributed on a pro rata basis among all of the outstanding shares of Series D redeemable convertible preferred stock. If, under the subsequent liquidation allocation described above, there is a shortfall in the amount to be paid to the holders of preferred stock, then all assets of the

Notes to Consolidated Financial Statements (Continued)

9. Common Stock and Redeemable and Convertible Preferred Stock (Continued)

Company will be distributed on a pro rata basis among all of the outstanding shares of preferred stock. A "Qualified IPO" is an IPO that meets certain requirements as to the Company's pre-money valuation, percentage of the Company capital stock that is sold in the offering, and the gross proceeds from the offering to the Company.

In the event of a Qualified IPO, each holder of Series D redeemable convertible preferred stock will be entitled to receive Accrued Dividends in the form of, at the Company's election, a cash payment or shares of common stock.

Voting Rights—All holders of preferred stock and common stock shall have the right to one vote on all matters concerning stockholders, including, but not limited to, the right to vote for members of the board of directors.

Conversion Rights—The holders of preferred stock are subject to certain optional and mandatory conversion rights. (i) Optional Conversion Rights: Each share of Series A, Series B and Series C convertible preferred stock shall be convertible into common stock at any time at the option of the holder thereof. Such conversion will be on a share-for-share basis, one fully paid and non-assessable share of common stock for each share of preferred stock. Each share of Series D redeemable convertible preferred stock shall be convertible into common stock at any time at the option of the holder subject to certain adjustments to the conversion price based on future issuances of common stock. (ii) Mandatory Conversion Rights: At such time as the Company completes a firm commitment underwritten initial public offering of any class of its common stock pursuant to a registration statement filed subject to the Securities Act of 1933, each share of the Series A, Series B and Series C convertible preferred stock, will automatically be converted into common stock on a share-for-share basis. The conversion price for each share of the Series D redeemable convertible preferred stock will be subject to certain adjustments based on the pre-money valuation of the Company at the conclusion of a Qualified IPO, as defined in the agreements.

Subscription Rights—In the event that the Company issues new shares of stock to any party, the holders of preferred stock and certain holders of common stock carry the right to purchase additional shares of any such future stock issuance such that their existing ownership allocation remains intact. Any additional shares purchased by the existing stockholders would be at the same price as any other stockholders at that time. This right will not apply to shares of the Company's common stock issued in connection with the IPO and will terminate upon the consummation of the IPO.

Dividends—The holders of record of shares of Series D redeemable convertible preferred stock are entitled to a 15% dividend that accrues annually until the fiveyear anniversary of the issuance date and a 20% dividend that accrues annually thereafter. Such dividends on the Series D redeemable convertible preferred stock are payable upon a liquidation event, an IPO of the Company, in the case of a redemption of the Series D redeemable convertible preferred stock, or if declared by the board of directors, at its discretion. The Series A, Series B, and Series C convertible preferred stockholders are not entitled to receive dividends, except as the board of directors may declare in its discretion, provided that upon such declaration, each share of preferred stock outstanding shall receive a dividend at least equal, per share, to any cash dividend paid to any holders of common stock. In the event of a declaration of dividends by the board of directors, the Company's note holders have rights restricting the payment until the note holders are paid in full.

Notes to Consolidated Financial Statements (Continued)

9. Common Stock and Redeemable and Convertible Preferred Stock (Continued)

Redemption—The Series D redeemable convertible preferred stock shall be redeemed at the option of the holders at any time on or after the eight-year anniversary or at the option of the Company, at any time on or after the four-year anniversary. The redemption amount shall be the greater of (i) two times the original issue price of the Series D redeemable convertible preferred stock plus accrued and unpaid dividends through the redemption date, or (ii) the fair market value of the Series D redeemable convertible preferred stock.

10. Stock-Based Compensation

2006 Stock Incentive Plan

In 2006, the Company authorized the 2006 Stock Plan ("2006 Plan"), which provides for the granting of stock options to executives, employees, and other service providers. The 2006 Plan was adopted on May 2, 2006, with an effective date of January 1, 2006, and, as amended, provides for 18,000,000 shares to be authorized under the Plan. The options typically vest over a four-year service period and have a contractual period of 10 years. Unvested options automatically become exercisable if the Company undertakes an initial public offering or other changes in control, as defined in the option agreements.

Notes to Consolidated Financial Statements (Continued)

10. Stock-Based Compensation (Continued)

A summary of activity under the Plan is as follows (in thousands, except exercise price and remaining contractual life data):

		Options Issued and Outstanding					
	Share Available for Grant	Shares Underlying Options	Е	Weighted- Average xercise Price	Б	Aggregate ntrinsic Value	Weighted Average Remaining Contractual Term (in years)
Outstanding—January 1, 2012	35,609	14,161,520	\$	0.58			
Shares authorized for grant	3,000,000						
Granted	(749,800)	749,800		3.39			
Exercised	—	(9,313)		0.42			
Cancelled	35,187	(35,187)		1.79			
Outstanding—December 31, 2012	2,320,996	14,866,820	\$	0.72	\$	39,651	6.06
Granted	—	_					
Exercised	_	(38,500)		0.45			
Cancelled	97,050	(97,050)		1.41			
Outstanding—December 31, 2013	2,418,046	14,731,270	\$	0.72	\$	39,346	5.00
Granted (unaudited)	—	—					
Exercised (unaudited)	—	_					
Cancelled (unaudited)	47,088	(47,088)		0.86			
Outstanding—June 30, 2014 (unaudited)	2,465,134	14,684,182	\$	0.72	\$	15,213	4.50
Options vested and exercisable—December 31, 2013		14,102,270	\$	0.60	\$	39,346	4.86
Options vested and expected to vest— December 31, 2013		14,706,110	\$	0.71	\$	39,346	5.00
Options vested and exercisable—June 30, 2014 (unaudited)		14,281,083	\$	0.64	\$	15,213	4.41
Options vested and expected to vest—June 30, 2014 (unaudited)		14,668,013	\$	0.72	\$	15,213	4.50

Aggregate intrinsic value represents the difference between the exercise price of the options and the estimated fair value of the Company's common stock determined by the board of directors for each of the respective periods. The intrinsic value of options exercised was \$28,000 and \$113,000 for the years ended December 31, 2012 and 2013, respectively, and \$0 (unaudited) for the six months ended June 30, 2014.

The estimated grant date fair value of options vested was \$1.2 million and \$1.3 million during the years ended December 31, 2012 and 2013, respectively, and \$733,000 (unaudited) and \$399,000 (unaudited) for the six months ended June 30, 2013 and 2014, respectively.

Notes to Consolidated Financial Statements (Continued)

10. Stock-Based Compensation (Continued)

As of December 31, 2013 and June 30, 2014, there was \$1.1 million and \$946,000 (unaudited) of unrecognized compensation cost related to unvested stock-based compensation grants that will be recognized over the weighted-average remaining recognition period of 1.6 and 0.9 (unaudited) years, respectively.

In determining the fair value of the stock-based awards, the Company uses the Black-Scholes option-pricing model and assumptions discussed below. Each of these inputs is subjective and generally requires significant judgment to determine.

Expected Term—The expected term is the estimated period of time outstanding for stock options granted and was estimated based on historical, as well as anticipated future, exercise activity.

Expected Volatility—Since the Company is privately held and does not have any trading history for its common stock, the expected volatility was estimated based on the average volatility for comparable publicly traded biotechnology companies over a period equal to the expected term of the stock option grants. When selecting comparable publicly traded biotechnology companies on which it has based its expected stock price volatility, the Company selected companies with comparable characteristics to it, including enterprise value, risk profiles, position within the industry, and with historical share price information sufficient to meet the expected life of the stock-based awards. The historical volatility data was computed using the daily closing prices for the selected companies' shares during the equivalent period of the calculated expected term of the stock-based awards. The Company will continue to apply this process until a sufficient amount of historical information regarding the volatility of its own stock price becomes available.

Risk-Free Interest Rate—The risk-free interest rate is based on the interest rate of U.S. Treasuries of comparable maturities on the date the options were granted.

Expected Dividend—The expected dividend yield is based on the Company's expectation of future dividend payouts to common stockholders.

The fair value of stock option awards to employees was estimated at the date of grant using a Black-Scholes option-pricing model with the following weightedaverage assumption:

	Year Er Decembe		Six Mo Ended Ju	
Assumptions	2012	2013	2013 (unaud	2014 ited)
Expected term (years)	4.0			
Expected volatility	70.0%	—	—	—
Risk-free interest rate	0.54%	—		
Expected dividend yield	%		_	_

The weighted-average, estimated grant-date fair value of employee stock options granted during the year ended December 31, 2012 was \$1.90. No employee stock options were granted during the year ended December 31, 2013 or during the six months ended June 30, 2014 (unaudited). The Company recorded expenses related to stock options to nonemployees of \$26,000, \$227,000, \$204,000 (unaudited), and \$2,000 (unaudited) for the years ended December 31, 2012 and 2013 and for the six months ended June 30, 2013 and 2014, respectively.



Notes to Consolidated Financial Statements (Continued)

11. Retirement Benefits

The Company has a 401(k) retirement plan (the "Plan") available for participation by all regular full-time employees who have completed three months of service with the Company. The Company established the Plan in 2008. The Plan provides for a discretionary matching contribution equal to 50% of the amount of the employee's salary deduction, not to exceed 3% of the salary per employee. Highly compensated employees are excluded from receiving any discretionary matching contribution. Employees' rights to employer contributions vest on the one-year anniversary of their date of employment. The Company has the option to make discretionary matching contributions during the years ended December 31, 2012 or 2013 or the six months ended June 30, 2014.

12. Income Taxes

The components of loss before income taxes are as follows:

	Year Ended December 31,	
	2012 2013	
Domestic	\$ (12,157) \$ (13,028))
Foreign		
Loss before income taxes	\$ (12,157) \$ (13,028))

The components of the provision for income taxes for the years ended December 31, 2012 and 2013 are as follows (in thousands):

	Year Ended December 31,	<u> </u>
	2012 201	3
Current:		
Federal	\$ — \$	—
State	1	1
Foreign	212 1	66
Total current tax expense	213 1	.67
Deferred:		
Federal	—	—
State	—	—
Foreign	—	—
Total deferred tax benefit		_
Total tax expense	\$ 213 \$ 1	.67

Notes to Consolidated Financial Statements (Continued)

12. Income Taxes (Continued)

The Company operates in only one federal jurisdiction, the United States. The following is a reconciliation of the statutory federal income tax rate to the Company's effective tax rate is as follows:

	Year En Decembe	
	2012	2013
Expected income tax provision at the federal statutory rate	34.0%	34.0%
State taxes, net of federal benefit	4.8%	4.0%
Change in valuation allowance	(38.5)%	(36.4)%
Nondeductible expenses	(0.3)%	(0.5)%
Withholding taxes	(1.8)%	(1.3)%
Other	—	(1.1)%
Income tax provision	(1.8)%	(1.3)%

The total income tax expense for the six months ended June 30, 2013 and 2014 was \$84,000 (unaudited) and \$192,000 (unaudited) and is comprised of current, foreign taxes withheld by governmental agencies outside of the United States.

Deferred income taxes reflect the net tax effects of temporary differences between the carrying amounts of assets and liabilities for financial reporting purposes and the amounts used for income tax purposes, net operating loss carryforwards, and other tax credits. Significant components of the Company's deferred tax assets are as follows (in thousands):

	 As of December 31,		- /
	 2012		2013
Deferred tax assets:			
Net operating loss carryforwards	\$ 26,161	\$	30,496
Unearned revenue	2,305		2,122
Stock-based compensation	1,007		1,451
Accrued payroll and benefits	173		228
Derivative instrument	—		465
Fixed asset basis difference	165		177
Charitable contributions	6		7
Total deferred tax assets	29,817		34,946
Deferred tax liabilities:			
Convertible note discount			(556)
Joint venture basis difference	(134)		(75)
Less valuation allowance	(29,683)		(34,315)
Net deferred tax assets	\$ 	\$	_
		_	

Realization of the deferred tax assets is dependent upon future taxable income, if any, the amount and timing of which are uncertain. Accordingly, a portion of the net deferred tax assets has been offset by a valuation allowance. The net valuation allowance increased by \$5.2 million and \$4.6 million during the years ended December 31, 2012 and 2013, respectively.

Notes to Consolidated Financial Statements (Continued)

12. Income Taxes (Continued)

The Company evaluates its NOLs on an ongoing basis to determine if they may be limited by Internal Revenue Code (IRC) Section 382. At December 31, 2013, the Company had federal and state NOL carryforwards aggregating approximately \$77.6 million and \$72.0 million, respectively. These federal and state net operating loss carryforwards will begin to expire in 2020 and 2014, respectively, if not utilized. The Company had federal NOL carryforwards of \$11.6 million at December 31, 2013 that were originally generated by Anawah, which are subject to limitations set forth in Section 382 of the Internal Revenue Code. Of the \$11.6 million generated, only \$4.4 million is available to be utilized and included in the NOLs being carried forward. All other NOLs may be subject to Section 382 limitations if a change of ownership is deemed to have occurred.

The Company evaluates deferred tax assets, including the benefit from NOLs, to determine if a valuation allowance is required. Such evaluation is based on consideration of all available evidence using a "more likely than not" standard with significant weight being given to evidence that can be objectively verified. This assessment considers, among other matters, the nature, frequency, and severity of current and cumulative losses; forecasts of future profitability; the length of statutory carryforward periods; the Company's experience with operating losses; and tax-planning alternatives. The significant piece of objective negative evidence evaluated was the cumulative loss incurred over the three-year periods ended December 31, 2013 and June 30, 2014. Given this evidence and the expectation to incur operating losses in the foreseeable future, a full valuation allowance has been recorded against the deferred tax assets. The Company will continue to maintain a full valuation allowance against the entire amount of its remaining net deferred tax assets, until such time as the Company has determined that the weight of the objectively verifiable positive evidence exceeds that of the negative evidence and it is likely that the Company will be able to utilize all of its net deferred tax assets relating to its federal and state NOL carryforwards. Although the Company has established a full valuation allowance on its deferred tax assets, it has not forfeited the right to carryforward tax losses up to 20 years and apply such tax losses against taxable income in such years, thereby reducing its future tax obligations. The Company is subject to taxation in the United States and various state jurisdictions. As of December 31, 2013, the Company's tax years for 2003 through 2013 are generally subject to examination by the tax authorities.

On January 1, 2009, the Company adopted the provisions of ASC 740 related to accounting for uncertain tax positions and concluded there were no such positions associated with the Company requiring accrual of a liability. As of December 31, 2013, the Company has not accrued for any such positions. We are currently not under audit for federal or state purposes. We do not expect a significant change to occur within the next 12 months.

Notes to Consolidated Financial Statements (Continued)

13. Net Loss per Share and Unaudited Pro Forma Net Loss per Share

Basic net loss per share is calculated by dividing net loss attributable to common stockholders by the weighted-average number of common shares outstanding during the period and excludes any dilutive effects of stock-based awards and warrants. Diluted net loss per share attributable to common stockholders is computed giving effect to all potentially dilutive common shares, including common stock issuable upon exercise of stock options and warrants and convertible promissory notes, redeemable convertible preferred stock and convertible preferred stock. As the Company had net losses for the years ended December 31, 2012 and 2013 and the six months ended June 30, 2013 and 2014, all potentially dilutive common shares were determined to be anti-dilutive.

The following table sets forth the computation of net loss per share attributable to common stockholders (in thousands, except share and per share amounts):

	_	Year Ended I 2012	December 31, Six Months Ended Ju 2013 2013 20 (unaudited)		2013 2013		2014	
Numerator:								,
Net loss attributable to common stockholders	\$	(12,370)	\$	(13,195)	\$	(6,600)	\$	(9,805)
Denominator:								
Weighted-average number of shares used in per share calculations,								
basic and diluted		8,181,273		8,213,544		8,201,206		8,226,236
Net loss per share attributable to common stockholders, basic and							_	
diluted	\$	(1.51)	\$	(1.61)	\$	(0.80)	\$	(1.19)

Potentially dilutive securities that were not included in the diluted per share calculations because they would be anti-dilutive were as follows:

Year Ended December 31,		Year Ended December 31, Six Months Er		
2012	2013	2013	2014	
		(unaudited)		
93,540,163	93,540,163	93,540,163	93,540,163	
		—	9,822,283	
14,866,820	14,731,270	14,793,020	14,684,182	
—	302,665	—	5,347,591	
_	1,215,572	_	1,184,900	
108,406,983	109,789,670	108,333,183	124,579,119	
	2012 93,540,163 	2012 2013 93,540,163 93,540,163	2012 2013 2013 (unaud (unaud) 93,540,163 93,540,163 93,540,163 93,540,163	

The Company has presented unaudited pro forma basic and diluted net loss per share attributable to common stockholders, which has been computed to give effect to the conversion of all shares of redeemable convertible preferred stock and convertible preferred stock into shares of common stock as if such conversion had occurred as of the beginning of the period presented. The following table sets

Notes to Consolidated Financial Statements (Continued)

13. Net Loss per Share and Unaudited Pro Forma Net Loss per Share (Continued)

forth the computation of the Company's pro forma basic and diluted net loss per share attributable to common stockholders (in thousands, except per share amounts):

		ear Ended cember 31, 2013 (unat	 lonths Ended June 30, 2014
Net loss attributable to common stockholders	\$	(13,195)	\$ (9,805)
Weighted-average number of shares used in per share calculations, basic and diluted		8,213,544	 8,226,236
Pro forma adjustment to reflect assumed conversion of convertible preferred stock	9	93,540,163	
Weighted-average number of shares used in pro forma per share calculations, basic and			
diluted	10	01,753,707	
Pro forma net loss per share attributable to common stockholders, basic and diluted	\$	(0.13)	\$

14. Segment and Geographic Information

Management has determined that it has one business activity and operates in one segment as it only reports financial information on an aggregate and consolidated basis to its Chief Executive Officer, who is the Company's chief operating decision maker.

Revenues based on the location of the customers, are as follows (in percentages):

	Year E Decemb		Six Month June	
	2012	2013	2013	2014
				lited)
United States	32%	64%	72%	76%
India	34%	24%	15%	19%
Canada	16%	0%	1%	0%
Africa	10%	7%	8%	%
Belgium	5%	2%	0%	0%
France	3%	2%	1%	2%
Other	0%	1%	3%	3%
Total	100%	100%	100%	100%

15. Related-Party Transactions

Our related parties include MCC and Blue Horse Labs, Inc. ("BHL"), and Limagrain. BHL is deemed a related party as a result of its existing contractual relationship with the Company and that a Director of the Company also serves as the Treasurer of BHL and as an Officer and Director of MCC, the Company's controlling stockholder.



Notes to Consolidated Financial Statements (Continued)

15. Related-Party Transactions (Continued)

Transactions with related parties are reflected in the consolidated financial statements under amounts due to or from related parties and notes payable to related party. Outlined below are details of agreements between the Company and its related parties:

A term note was executed with MCC in July 2012 for \$8.0 million (see Note 7). The principal balance is included in the December 31, 2012 and 2013 and June 30, 2014 balance sheets as notes payable to related party and the related accrued interest is included in amounts due to related parties. An additional term note was executed with MCC in July 2013 for \$500,000. The principal balance and \$19,000 of interest was repaid in December 2013.

Under a license agreement executed in 2003 and amended in 2009, BHL receives a single-digit royalty from the Company when revenue has been collected for certain intellectual property such as GLA, NUE monocot among others that has been licensed to third parties. Royalty fees due to BHL were \$121,000, \$161,000 and \$11,000 (unaudited) as of December 31, 2012 and 2013, and June 30, 2014, respectively, and are included in the balance sheets as amounts due to related parties.

License agreements were executed with Limagrain, a stockholder of the Company, in September 2009 and February 2011. The agreements license certain of the Company's traits to Limagrain and include up-front license fees, annual license fees, milestone fees and value-sharing payments. The Company recognized \$206,000 and \$144,000 of revenue under these agreements in the years ended December 31, 2012 and 2013, respectively and \$22,000 (unaudited) and \$47,000 (unaudited) for the six months ended June 30, 2013 and 2014, respectively. The amounts due from Limagrain were \$100,000, \$100,000 and \$0 as of December 31, 2012 and 2013 and June 30, 2014, respectively.

In addition to the investment in LCS as described in Note 4, Limagrain purchased 7,375,552 shares of the Company's common stock in April 2010 and owns 7% of the Company on an as-converted basis as of June 30, 2014.

16. Subsequent Events

In connection with the issuance of the consolidated financial statements for the years ended December 31, 2012 and 2013 and the interim financial statements for the six months ended June 30, 2013 and 2014, the Company has evaluated subsequent events through November 12, 2014, the date the consolidated financial statements were issued.

In August 2014, the Company and Bioceres, S.A. entered into a letter of intent to reduce the annual commitment for 2014 to \$500,000 from the original \$2.0 million and to eliminate the 2015 commitment amount of \$1.2 million. In consideration for these amendments, the Company will transfer 1,832 shares of Bioceres, S.A. held by the Company.

In October 2014, the Company's board of directors approved the grant of options to purchase an aggregate of 500,000 shares of common stock with an exercise price of \$1.53 per share to employees. Subject to continuing employment, 50% of the shares under each option will be fully vested and exercisable on February 7, 2015 and the remaining 50% of the shares under each option will vest and become exercisable in 24 equal monthly installments following the initial vesting date.

On November 10, 2014, the Company and MCC entered into an amendment to the \$8.0 million term loan under which the maturity date is amended to the first to occur of the following dates: (i) April 1, 2016, (ii) the date of an Event of Default, or (iii) a date designated by MCC, by notice to

Notes to Consolidated Financial Statements (Continued)

16. Subsequent Events (Continued)

the Company, no earlier than the 20th day following consummation by the Company of an equity financing with gross proceeds to the Company of at least \$50 million. In addition, the interest rate remains at prime plus 2% through December 31, 2014, and was amended to be 11% per annum thereafter until maturity.



PART II

INFORMATION NOT REQUIRED IN PROSPECTUS

Item 13. Other Expenses of Issuance and Distribution

The following table sets forth the costs and expenses, other than underwriting discounts and commissions, payable by us in connection with the sale of common stock being registered. All amounts are estimates except the SEC registration fee and the FINRA filing fee and the listing fee.

	Amount to be Paid
SEC registration fee	*
FINRA filing fee	*
Initial listing fee	*
Printing and engraving expenses	*
Legal fees and expenses	*
Accounting fees and expenses	*
Blue Sky qualification fees and expenses	*
Transfer Agent and Registrar fees	*
Miscellaneous fees and expenses	*
Total	*

* To be filed by amendment.

Item 14. Indemnification of Directors and Officers

On completion of this offering, the Registrant's amended and restated certificate of incorporation will contain provisions that eliminate, to the maximum extent permitted by the General Corporation Law of the State of Delaware, the personal liability of the Registrant's directors and executive officers for monetary damages for breach of their fiduciary duties as directors or officers. The Registrant's amended and restated certificate of incorporation and bylaws will provide that the Registrant must indemnify its directors and executive officers and may indemnify its employees and other agents to the fullest extent permitted by the General Corporation Law of the State of Delaware.

Sections 145 and 102(b)(7) of the General Corporation Law of the State of Delaware provide that a corporation may indemnify any person made a party to an action by reason of the fact that he or she was a director, executive officer, employee or agent of the corporation or is or was serving at the request of a corporation against expenses (including attorneys' fees), judgments, fines and amounts paid in settlement actually and reasonably incurred by him or her in connection with such action if he or she acted in good faith and in a manner he or she reasonably believed to be in, or not opposed to, the best interests of the corporation and, with respect to any criminal action or proceeding, had no reasonable cause to believe his or her conduct was unlawful, except that, in the case of an action by or in right of the corporation, no indemnification may generally be made in respect of any claim as to which such person is adjudged to be liable to the corporation.

The Registrant has entered into indemnification agreements with its directors and executive officers, in addition to the indemnification provided for in its amended and restated certificate of incorporation and bylaws, and intends to enter into indemnification agreements with any new directors and executive officers in the future.

The Registrant has purchased and intends to maintain insurance on behalf of each and any person who is or was a director or officer of the Registrant against any loss arising from any claim asserted against him or her and incurred by him or her in any such capacity, subject to certain exclusions.

The Underwriting Agreement (Exhibit 1.1 hereto) provides for indemnification by the underwriters of the Registrant and its executive officers and directors, and by the Registrant of the underwriters, for certain liabilities, including liabilities arising under the Securities Act.

Item 15. Recent Sales of Unregistered Securities

During the last three years, the Registrant sold the following unregistered securities:

Series D Preferred Stock Issuances

From March 2014 through May 2014, the Registrant sold to accredited investors in a series of closings an aggregate of 9,822,283 shares of our Series D preferred stock at a per share price of \$3.36, for aggregate consideration of approximately \$33.0 million.

In connection with the Series D preferred stock financing, from March 2014 through May 2014, the Registrant issued to accredited investors warrants to purchase an aggregate of 4,911,145 shares of its common stock at an exercise price of \$4.54 per share.

In connection with the Series D preferred stock financing, from March 2014 through May 2014, the Registrant issued to its placement agent, an accredited investor, warrants to purchase 133,781 shares of its common stock at an exercise price of \$3.36 per share as partial consideration for their services.

Convertible Notes and Warrant Issuances

From September 2013 through December 2013, the Registrant issued convertible notes to an accredited investor in the principal amount of \$5.0 million.

In December 2013, the Registrant issued to an accredited investor a warrant to purchase 302,665 shares of its common stock at an exercise price of \$4.13 per share.

2006 Stock Plan-Related Issuances

During the last three years, the Registrant granted its directors, employees, consultants and other service providers options to purchase an aggregate of 1,214,400 shares of common stock under its 2006 Stock Plan at exercise prices ranging from \$0.11 to \$3.39 per share.

A placement agent was used in connection with the Series D preferred stock financing described above. Otherwise, no underwriters were involved in the foregoing sales of securities. The issuances of the securities described above where deemed to be exempt from registration under the Securities Act in reliance on Section 4(a)(2) of the Securities Act, or Regulation D promulgated thereunder, as transactions by an issuer not involving a public offering, or Regulation S of the Securities Act or Rule 701 promulgated under 3(b) of the Securities Act as transactions pursuant to compensation benefits plans and contracts relating to compensation.

Item 16. Exhibits and Financial Statement Schedules

(a) Exhibits

Number

Description

1.1* Form of Underwriting Agreement.

3.1* Amended and Restated Articles of Incorporation of the Registrant, as currently in effect.

3.2* Form of Amended and Restated Certificate of Incorporation of the Registrant, to be in effect upon the completion of this offering.

Number

3.3* Bylaws of the Registrant, as currently in effect.

- 3.4* Form of Amended and Restated Bylaws of the Registrant, to be in effect upon the completion of this offering.
- 4.1* Form of common stock certificate of the Registrant.
- 4.2* Investors' Rights Agreement dated March 28, 2014 among the Registrant and certain holders of its capital stock.
- 4.3* Amended and Restated Investors' Rights Agreement dated April 30, 2010 among the Registrant and certain holders of its capital stock.
- 4.4* Note and Warrant Purchase Agreement dated September 27, 2013 between the Registrant and Mahyco International Pte Ltd.
- 4.5* Convertible Promissory Note dated September 27, 2013 between the Registrant and Mahyco International Pte Ltd.
- 4.6* Convertible Promissory Note dated December 11, 2013 between the Registrant and Mahyco International Pte Ltd.
- 4.7* Stock Purchase Warrant dated December 11, 2013 between the Registrant and Mahyco International Pte Ltd.
- 4.8* Form of Common Stock Purchase Warrant between the Registrant and Certain Purchasers of its Series D Preferred Stock.
- 5.1* Opinion of Orrick, Herrington & Sutcliffe LLP.
- 10.1*†License Agreement dated October 2, 2006 between the Registrant and The Governers of the University of Alberta.
- 10.2*†Intellectual Property License Agreement dated January 1, 2003 between the Registrant and Blue Horse Labs, Inc.
- 10.3*†Exclusive License Agreement for Drought-Resistant Plants dated July 2, 2010 between the Registrant and The Regents of the University of California.
- 10.4*†License Agreement dated February 14, 2002 between the Registrant and The University of Toronto Innovations Foundation.
- 10.5*†Amended and Restated License Agreement dated July 25, 2007 between the Registrant and Ross Products Division of Abbott Laboratories.
- 10.6*†Collaborative Research and Development Agreement dated July 31, 2009 between the Registrant and Maharashtra Hybrid Seeds Co. Ltd.
- 10.7*#Form of Indemnification Agreement between the Registrant and each of its Officers and Directors.
- 10.8*#2006 Stock Plan, as amended and restated, and form of agreement thereunder.
- 10.9*#2015 Omnibus Equity Incentive Plan and forms of agreement thereunder.
- 10.10*#2015 Employee Stock Purchase Plan and form of agreement thereunder.
- 10.11* Term Loan Agreement dated July 23, 2012 between the Registrant and Moral Compass Corporation, as amended.

Number

Description

- 10.12* Office Lease dated May 16, 2012 between the Registrant and Buzz Oates LLC as successor to Marvin L. Oates, Trustee of the Marvin L. Oates Trust, as amended.
- 21.1* List of Subsidiaries.
- 23.1* Consent of Deloitte & Touche LLP.
- 23.2* Consent of Orrick, Herrington & Sutcliffe LLP (included in Exhibit 5.1).
- 24.1* Power of Attorney (see page II-5 of this Registration Statement).
- 99.1* Consent of Phillips McDougall.
- * To be filed by amendment.
- # Management contract or compensatory arrangement.
- Confidential treatment has been requested with respect to certain portions of this exhibit. Omitted portions have been filed separately with the Securities and Exchange Commission.
- (b) Financial Statement Schedules

Schedules not listed above have been omitted because the information required to be set forth therein is not applicable or is shown in the financial statements or notes thereto.

Item 17. Undertakings

The undersigned registrant hereby undertakes to provide to the underwriters at the closing specified in the underwriting agreements certificates in such denominations and registered in such names as required by the underwriters to permit prompt delivery to each purchaser.

Insofar as indemnification for liabilities arising under the Securities Act of 1933 may be permitted to directors, officers and controlling persons of the registrant pursuant to the foregoing provisions, or otherwise, the registrant has been advised that in the opinion of the Securities and Exchange Commission such indemnification is against public policy as expressed in the Act, and is, therefore, unenforceable. In the event that a claim for indemnification against such liabilities (other than the payment by the registrant of expenses incurred or paid by a director, officer, or controlling person of the registrant in the successful defense of any action, suit or proceeding) is asserted by such director, officer or controlling person in connection with the securities being registered, the registrant will, unless in the opinion of its counsel the matter has been settled by controlling precedent, submit to a court of appropriate jurisdiction the question whether such indemnification by it is against public policy as expressed in the Act and will be governed by the final adjudication of such issue.

The undersigned registrant hereby undertakes that:

(1) For purposes of determining any liability under the Securities Act, the information omitted from the form of prospectus filed as part of this registration statement in reliance upon Rule 430A and contained in a form of prospectus filed by the registrant pursuant to Rule 424(b)(1) or (4) or 497(h) under the Securities Act shall be deemed to be part of this registration statement as of the time it was declared effective.

(2) For the purpose of determining any liability under the Securities Act, each post-effective amendment that contains a form of prospectus shall be deemed to be a new registration statement relating to the securities offered therein, and the offering of such securities at that time shall be deemed to be the initial bona fide offering thereof.

SIGNATURES

Pursuant to the requirements of the Securities Act of 1933, the registrant has duly caused this registration statement to be signed on its behalf by the undersigned, thereunto duly authorized, in the city of Davis, State of California on , 2014.

ARCADIA BIOSCIENCES, INC.

R	x 7	•
\mathbf{D}	y	٠

Eric J. Rey President, Chief Executive Officer and Director

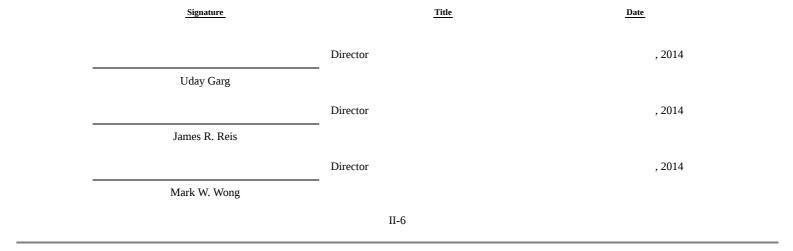
POWER OF ATTORNEY

KNOW ALL PERSONS BY THESE PRESENTS, that each person whose signature appears below hereby constitutes and appoints, jointly and severally, Eric J. Rey, Steven F. Brandwein and Wendy S. Neal, and each of them, as his attorney-in-fact, with full power of substitution, for him in any and all capacities, to sign any and all amendments to this Registration Statement (including post effective amendments), and any and all Registration Statements filed pursuant to Rule 462 under the Securities Act of 1933, as amended, in connection with or related to the offering contemplated by this Registration Statement and its amendments, if any, and to file the same, with exhibits thereto and other documents in connection therewith, with the Securities and Exchange Commission, hereby ratifying and confirming our signatures as they may be signed by our said attorney to any and all amendments to said Registration Statement.

Pursuant to the requirements of the Securities Act of 1933, this Registration Statement has been signed by the following persons in the capacities and on the dates indicated:

Signature	Title	Date
Eric J. Rey	President, Chief Executive Officer and Director (Principal Executive Officer)	, 2014
Steven F. Brandwein	Vice President, Finance and Administration (Principal Financial Officer and Principal Accounting Officer)	, 2014
Peter Gajdos	Director	, 2014
Darby E. Shupp	Director	, 2014
	II-5	

Table of Contents



_

EXHIBIT INDEX

Number	Description
1.1*	Form of Underwriting Agreement.
3.1*	Amended and Restated Articles of Incorporation of the Registrant, as currently in effect.
3.2*	Form of Amended and Restated Certificate of Incorporation of the Registrant, to be in effect upon the completion of this offering.
3.3*	Bylaws of the Registrant, as currently in effect.
3.4*	Form of Amended and Restated Bylaws of the Registrant, to be in effect upon the completion of this offering.
4.1*	Form of common stock certificate of the Registrant.
4.2*	Investors' Rights Agreement dated March 28, 2014 among the Registrant and certain holders of its capital stock.
4.3*	Amended and Restated Investors' Rights Agreement dated April 30, 2010 among the Registrant and certain holders of it capital stock.
4.4*	Note and Warrant Purchase Agreement dated September 27, 2013 between the Registrant and Mahyco International Pte Ltd.
4.5*	Convertible Promissory Note dated September 27, 2013 between the Registrant and Mahyco International Pte Ltd.
4.6*	Convertible Promissory Note dated December 11, 2013 between the Registrant and Mahyco International Pte Ltd.
4.7*	Stock Purchase Warrant dated December 11, 2013 between the Registrant and Mahyco International Pte Ltd.
4.8*	Form of Common Stock Purchase Warrant between the Registrant and Certain Purchasers of its Series D Preferred Stoc
5.1*	Opinion of Orrick, Herrington & Sutcliffe LLP.
10.1* [.]	License Agreement dated October 2, 2006 between the Registrant and The Governers of the University of Alberta.
10.2*	Intellectual Property License Agreement dated January 1, 2003 between the Registrant and Blue Horse Labs, Inc.
10.3*	Exclusive License Agreement for Drought-Resistant Plants dated July 2, 2010 between the Registrant and The Regents the University of California.
10.4*	License Agreement dated February 14, 2002 between the Registrant and The University of Toronto Innovations Foundation.
10.5*	Amended and Restated License Agreement dated July 25, 2007 between the Registrant and Ross Products Division of Abbott Laboratories.
10.6*	Collaborative Research and Development Agreement dated July 31, 2009 between the Registrant and Maharashtra Hyb Seeds Co. Ltd.
10.7*;	Form of Indemnification Agreement between the Registrant and each of its Officers and Directors.
10.8*;	#2006 Stock Plan, as amended and restated, and form of agreement thereunder.
10.9*;	#2015 Omnibus Equity Incentive Plan and forms of agreement thereunder.
10.10*;	#2015 Employee Stock Purchase Plan and form of agreement thereunder.
10.11*	Term Loan Agreement dated July 23, 2012 between the Registrant and Moral Compass Corporation, as amended.

Description

- Number 10.12* Office Lease dated May 16, 2012 between the Registrant and Buzz Oates LLC as successor to Marvin L. Oates, Trustee of the Marvin L. Oates Trust, as amended.
 - 21.1* List of Subsidiaries.
 - 23.1* Consent of Deloitte & Touche LLP.
 - 23.2* Consent of Orrick, Herrington & Sutcliffe LLP (included in Exhibit 5.1).
 - 24.1* Power of Attorney (see page II-5 of this Registration Statement).
 - 99.1* Consent of Phillips McDougall.
- * To be filed by amendment.
- # Management contract or compensatory arrangement.
- t Confidential treatment has been requested with respect to certain portions of this exhibit. Omitted portions have been filed separately with the Securities and Exchange Commission.